
# **Patient-Reported Outcomes** Principles of Measurement and <u>Applicability in Economic Evaluation</u>

Tamás Ágh PhD - András Inotai PhD





## **Patient-Reported Outcomes**

Principles of Measurement and Applicability in Economic Evaluation

Tamás Ágh PhD – András Inotai PhD



© Tamás Ágh PhD, András Inotai PhD, 2016

© Eötvös Loránd University (ELTE), Faculty of Social Sciences, 2016

Authors of the book: Tamás Ágh PhD, András Inotai PhD

Reviewed by Gábor Kovács MD

PATIENT-REPORTED OUTCOMES: PRINCIPLES OF MEASUREMENT AND APPLICABILITY IN ECONOMIC EVALUATION

Tamás Ágh PhD – András Inotai PhD

Published by Eötvös Loránd University (ELTE), Faculty of Social Sciences, Budapest, 2016

ISBN 978-963-284-747-4

All rights reserved. No part of this publication may be reproduced in any form without the prior written permission of Eötvös Loránd University (ELTE), Faculty of Social Sciences.

Financed from the financial support Eötvös Loránd University (ELTE) won from the Higher Education Restructuring Fund of the Hungarian Government.

Eötvös Loránd University (ELTE), Faculty of Social Sciences Pázmány Sétány 1/A. 1117, Budapest Hungary

# Contents

Pret	Preface5				
1.	Module overview and introduction to PROs6				
2.	2. Concept of PRO measurement				
3.	3. Development of PRO instruments17				
4.	. Patient adherence				
5.	Preference (utility) measurement				
6.	QA	LY, DALY and critique	40		
Slid	e de	ecks	49		
7.	Prir	nciples of PRO measurement	49		
7.	.1.	Background of PROs	49		
7	.2.	Concept of PRO measurement	56		
7.	.3.	Development of PRO instruments	65		
7.	.4.	Translation and cultural adaptation of PRO instruments	75		
7.	.5.	International regulations on the use of PRO measures	80		
7	.6.	PRO measuring in childhood	89		
7	.7.	Patient adherence	95		
7	.8.	Patient satisfaction	107		
8.	Арр	plicability of PROs in economic evaluation	110		
8	.1.	Utility measurement	110		
8	.2.	QALY approach	122		
8	.3.	The transferability of the QALY	126		
8	.4.	Burden of disease studies	134		
8	.5.	DALY	138		
8	.6.	Critique of the QALY approach	143		
8	.7.	Mapping	149		
8	.8.	PROs in non-interventional clinical trials	154		
9. Appendix					
9	.1.	Valuation of EQ-5D 3L health states	160		
List	List of abbreviations				

## Preface

Measuring health outcomes of a clinical intervention received by the patient have been gaining increasing interest in the last few decades, since societies aim to invest their limited healthcare budget into good value-for-money treatments. Although the traditional diagnostic approach relies on measuring physical, physiological or biochemical data of the patient, such as blood cholesterol level or blood pressure; it is not sufficient to collect data about only these parameters. Subjective data - i.e. information from the patient's perception of his own point of view - can only be obtained directly from the patient. In the modern medical practice both objective clinical data and subjective information on a patient's health condition are important to enhance disease management and improve clinical outcomes. The perspective of the patient and the physician maybe different as well as complementary, therefore both are necessary for a complete picture.

A patient reported outcome (PRO) is any report of the status of a patient's health condition that comes directly from the patient, without any interpretation of the patient's response by a clinician or anyone else. The field of PROs, which is one of the fastest-growing areas in health outcomes research, can be described as an interdisciplinary science that involves psychometrics, biostatistics, and health-economics as well.

This textbook is a part of the blended learning material prepared for the Patient Reported Outcomes module at Eötvös Loránd University (ELTE), MSc in Health Policy, Finance and Analysis. This textbook has been designed to support the improvement of student knowledge through self-study. In addition to introducing the core concept and measurement methods of PROs, including quality of life, adherence and patient satisfaction, this blended learning material also walks students through the health economic and health policy relevance of measuring PROs. Key messages are summarized at the end of each topic. To fully benefit from the textbook, students are encouraged to complete the self-check questions and read the compulsory and suggested readings for each section.

The authors are grateful to Gábor Kovács who reviewed and commented on the textbook at various stages and improved it, to Kirk Lederhaas for help with proof-reading, and to Zsuzsanna Kun who coordinated the production of the final textbook. The authors are also thankful to Prof. Zoltán Vokó for the opportunity to prepare the blended learning materials for the Patient Reported Outcomes module at ELTE, MSc in Health Policy, Finance and Analysis.

Tamás Ágh PhD and András Inotai PhD

## **1. Module overview and introduction to PROs**

### Paradigm shift in medicine - background

There has been a paradigm shift in healthcare recently. According to Socrates, 'We should set the highest value not on living but on living well'. This means that besides increasing life longevity (quantity of life), improving quality of life is also becoming more and more important. This is even highlighted by the positive definition of health, proposed by the World Health Organization (WHO) in 1948: 'Health is a state of complete physical, mental and social well-being and not merely the absence of disease or infirmity' [1]. Why is the patient's perception of their own health state becoming more and more relevant in healthcare decision-making?

- First, the disease structure is changing. The acute, high mortality diseases are associated with a smaller incidence than a century ago, but parallel with the increase in life expectancy, the prevalence of chronic conditions with disabilities has grown. One may say, that patients, who died from the plague, diphtheria, or other devastating diseases a century ago, now live long enough to develop prostate cancer, rheumatic conditions, osteoporosis and many other diseases. Many of these conditions can now be treated, but also have a great impact on a patient's quality of life [2, 3]. In these conditions even a small deterioration in the patient's subjective perception of his/her own health status may be of great health loss, since these conditions affect life-length [4]. According to Lincoln: 'Live a good life. In the end it is not the years in a life, but the life in the years.' Valuing health states based on patient reported outcomes (PROs) is relatively new in the field of medicine. Psychometrics is a discipline in psychology that assists the measurement of PROs.
- The second key factor is a paradigm shift in medicine. The knowledge a patient has of his/her own health state is improving. There are many sources for the patient to access for easy-to-understand information, from the Internet or patient organizations to printed lay media. Patients are familiar with new treatment options already available in high income countries. Therefore they are acting as informed customers, not as patients, and consequently their role in their own medical treatment is increasing. Whereas the general practitioner's (GP) workload is very high and the time they have for their patients is restrictive and they only have limited time to keep up-to-date with recent scientific findings and best practices. It is challenging for the GP to encounter the patient who acts as an informed customer since GPs are not trained to handle such situations. As a consequence, the patient-physician relationship and interaction are becoming more balanced, contrary to the previous paternalistic approach.

This can also be recognized in the improved terms and definitions of patient's adherence to the drug therapy.

• The third key factor is the different perception and perspective of the patient and physician on the patient's health state [5]. The physician generally relies on his/her own observation, which is based on physiological parameters, such as blood pressure, serum cholesterol level. On the other hand, patients are interested in their own perceptions, symptoms of the condition which influence their quality of life, adverse events of the medication, which in the end may affect their satisfaction with the treatment and their adherence to the medication. There are different methods for patient observation, from objective biologic parameters to clinician reported outcomes (ClinRO), caregiver reported and PRO (Figure 1.1). Certainly, the latter are associated with the highest subjectivity. These are not just clinical outcome assessment (COA) approaches from different perspectives, but also complementary and thus all of them are necessary to have a complete picture of the patient's health state.

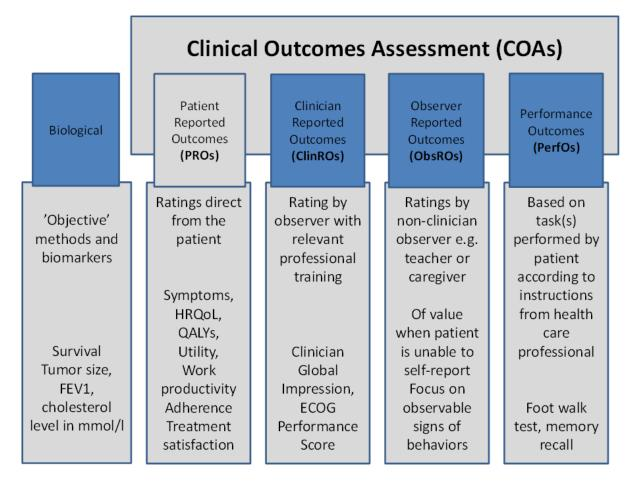


Figure 1.1. Methods for patient observation – sources of health outcomes [6]

According to the guidance of the United States (US) Food and Drug Administration (FDA) a 'PRO is any report of the status of a patient's health condition that comes directly from the patient, without interpretation of the patient's response by a clinician or anyone else. The outcome can be measured in absolute terms (e.g., severity of a symptom, sign, or state of a disease) or as a change from a previous measure. In clinical trials, a PRO instrument can be used to measure the effect of a medical intervention on one or more concepts (i.e., the thing being measured, such as a symptom or group of symptoms, effects on a particular function or group of functions, or a group of symptoms or functions shown to measure the severity of a health condition)' [7].

### Module objectives

This module is going to introduce the term of PROs. As an umbrella term, PROs contain many more terms, including quality of life (QoL), adherence, and patient satisfaction [8], which will also be discussed during the module. Students will be introduced to how we measure different PROs. Advantages and disadvantages of using interviews and surveys are going to be discussed. Also, different classification systems of PRO/QoL measures will be introduced, including generic and specific instruments, index and profile type measures [9]. Students will be shown how PRO/QOL measures are developed. Since these instruments need to measure exactly what they were designed for, they have to fulfill strict psychometric criteria, and they need to be validated [10]. Students will be introduced to key evaluation criteria of PRO/QoL measures [10, 11]. Since development and validation of a new instrument is time and resource consuming, for lower income countries with limited resources, the cultural adaptation and translation of existing measures could be the feasible approach. Locally adapted measures, however, also need to be validated. Measuring PROs in special patient groups, including children will also be discussed in the module [12]. Further PRO terms, such as definition and measurement of medication adherence and patient satisfaction will also be introduced [13].

In the second part of the module, the health economic and health policy relevance of measuring PROs will be discussed. A lecture will introduce the heterogeneity of health outcomes related to a wide spectrum of health technologies to be measured and compared. To address these challenges and to meet economic requirements of health outcome measures, the Utility construct has been developed [14]. These are index type scores with reference points within the instrument to death (0.0) and perfect health (1.0) and may be used to combine changes in quality and quantity of life due to the possibility of linking, comparing and trading off these different aspects. Students will be shown how to measure utility with direct and indirect measures [15]. Students will also be

shown how utility is applied in the quality adjusted life year (QALY) concept [16]. QALY is the universal health outcome of cost-utility analysis, the most widely applied type of economic analysis used to inform healthcare decision-makers [17]. Of course, QALY is far from being unproblematic, considering that in the critique literature there are a wide spectrum of critique references on ethical, methodological and conceptual grounds [18, 19]. An important objective of the module is to help students acquire a balanced view on the advantages and disadvantages of the use of QALY in healthcare decision-making from different perspectives.

Cost utility analyses are not capable of prioritizing among different disease areas. Burden of disease (BoD) studies are suitable for identifying unmet needs and vulnerable patient groups in healthcare [20]. Students will be introduced to the two core components of BoD studies, the health loss and economic burden (cost of illness). QALY is not an appropriate construct to measure health loss in burden of disease studies; therefore the WHO applies disability adjusted life years (DALY) in the global burden of disease studies [20]. Students will be introduced to the term DALY, and its policy relevance. The use of DALY has been criticized even in BoD studies [21]. The QALY and DALY construct will be compared in the module; similarities and differences will be discussed. Different utility measures may result in different utilities - even when applied to the same patients with the same health state [22]. These differences may influence health policy decision-making. Therefore students will be introduced to the implications of transferability of health outcomes among different countries. Specific measures are very often not suitable for measuring utility, consequently their capacity to be used in healthcare decision-making is limited. Mapping enables specific measures to estimate utility. Therefore the concept of mapping will also be introduced. The core education material of the module is going to be supplemented and substantiated with small group exercises.

### References

1. Constitution of the World Health Organization. In: World Health Organization: Basic documents. 45th ed. Geneva: World Health Organization; 2005.

2. Inotai A, et al. (2012) Health related quality of life and utility in patients receiving biological and non-biological treatments in rheumatoid arthritis. Rheum Int, 32: 963-969.

3. Ágh T, et al. (2011) Factors associated with medication adherence in patients with chronic obstructive pulmonary disease. Respiration 82: 328-334.

4. Inotai A, et al. (2012) Quality of life, utility and health burden in asthma, chronic obstructive pulmonary disease and rheumatoid arthritis. International Journal of Person Centered Medicine, 2: 505-510.

5. Jachuck SJ, et al. (1982) The effects of hypotensive drugs on the quality of life. J Roy Coll Gen Pract, 32: 103–105.

6. FDA. Clinical Outcome Assessment (COA): Glossary of Terms. http://www.fda.gov/Drugs/DevelopmentApprovalProcess/DrugDevelopmentToolsQualificationProgram/ucm370262.htm [Accessed online: 22th October, 2015]

7. FDA. (2009) Guidance for Industry. Patient-Reported Outcome Measures: Use in Medical Product Development to Support Labeling Claims http://www.fda.gov/downloads/Drugs/.../Guidances/UCM193282.pdf [Accessed online: 22th October, 2015]

8. Berger ML, et al. Health care cost, quality and outcomes – ISPOR book of terms. Patient Reported Outcomes (PRO). ISPOR, USA, 2003: 175-176.

9. Berger ML, et al. Health care cost, quality and outcomes – ISPOR book of terms. Health Related Quality of Life (HRQoL). ISPOR, USA, 2003: 129-131.

10. Berger ML, et al. Health care cost, quality and outcomes – ISPOR book of terms. Validity. ISPOR, USA, 2003: 246-248.

11. Berger ML, et al. Health care cost, quality and outcomes – ISPOR book of terms. Reliability. ISPOR, USA, 2003: 210-212.

12. Matza LS, Swensen AR. (2004) Assessment of Health-Related Quality of Life in Children: A Review of Conceptual, Methodological, and Regulatory Issues. Value in Health, 7(1): 79-82.

13. Cramer JA, et al. (2008) Medication compliance and persistence: terminology and definitions. Value in Health, 11(1): 44-47.

14. Berger ML, et al. Health care cost, quality and outcomes – ISPOR book of terms. Utility. ISPOR, USA, 2003: 241-242.

15. Berger ML, et al. Health care cost, quality and outcomes – ISPOR book of terms. Utility measurement. ISPOR, USA, 2003: 242-244.

16. Berger ML, et al. Health care cost, quality and outcomes – ISPOR book of terms. Quality Adjusted Life Year (QALY). ISPOR, USA, 2003: 195-197.

17. Berger ML, et al. Health care cost, quality and outcomes – ISPOR book of terms. Cost-Utility Analysis. ISPOR, USA, 2003: 45-48.

18. Wiliams, A. (1996) QALYS and ethics: a health economist's perspective. Soc sci med, 43(12): 1795-1804.

19. Harris J. (1987) QALYfying the value of life. J Med Ethics, 13: 117-123

20. Murray CLJ. (1994) Quantifying the burden of disease: the technical basis for disability-adjusted life years. Bulletin of the World Health Organisation, 72 (3): 429-445.

21. Lyttkens CH. (2003) Time to disable DALYs? On the use of disability-adjusted life-years in health policy. European Journal of Health Economics, 4(3): 195-202.

22. Nord E, et al. (2009) QALYs: Some Challenges. Value health, 12(Suppl1): S10-5.

### 2. Concept of PRO measurement

### Data collection methods

PRO data collection can be done either using interviews or questionnaires. Both methods have their own positive and negative aspects.

Interviews involve direct verbal questioning of participants where private aspects of behavior can be gathered. Structured interviews allow for replication of the interview with others. A structured interview has a rigorous structure whereby all interviewers ask the same questions from all participants. Semi-structured interviews are conducted with a fairly open framework where not all questions are phrased beforehand; many questions are created during the interview which allows for more flexible communication. Interview questions can be either questions with multiple-choice answers or open questions which have no given answers. The important thing to remember when choosing this method is that interviewers may misinterpret the information received from the participant, which can lead to bias.

Written questionnaires can be given to a large number of people simultaneously, thus it is likely to be less costly compared to interviews, particularly in terms of the time spent collecting the data. Another advantage of this method is that the format of the questionnaire is standard for all participants and is not dependent on the mood of the interviewer; therefore, questionnaires can collect more reliable information for PRO research.

It is important to highlight the difference between a PRO questionnaire and a PRO instrument. A PRO questionnaire refers to a specific questionnaire used to collect PRO data. However, a PRO instrument has a wider meaning. The US FDA defines a PRO instrument as follows [1]: 'A means to capture data (i.e., a questionnaire) plus all the information and documentation that supports its use. Generally, it includes clearly defined methods and instructions for administration or responding, a standard format for data collection, and well documented methods for scoring, analysis, and interpretation of results in the target patient population.'

### Types of PRO instruments

PRO instruments can be classified as per the measurement of the interested concept (horizontal-vertical coverage) as generic or specific PRO instruments.

Generic PRO instruments are designed to measure very broad aspects of health. The major advantage of generic PRO instruments is that these are suitable for a wide range

of patient groups and thus allow for a comparison across conditions as well. Moreover, generic instruments can be used to generate normative data for the general population. The major limitation of these instruments is that they may not be sensitive enough to detect the condition-specific, small changes of the given PRO.

The other type of PRO instruments is the specific PRO instruments. These instruments can be specific to a disease (e.g., diabetes, asthma), population (e.g., children, elderly) or function, symptom or problem (e.g., disability in daily living, pain). Disease specific PRO instruments are developed to measure the patient's perceptions of a specific disease or health problem (e.g., St George's Respiratory Questionnaire in COPD). Population specific PRO instruments are designed to be appropriate for particular demographic groups (e.g., Child Health and Illness Profile-Child Edition). Problem specific PRO instruments are developed to assess one particular aspect of health status (e.g., Beck Depression Inventory).

Disease specific PRO instruments address particular diseases; therefore they are sensitive to clinically important changes in health in their target disorders. The major disadvantage of disease specific PRO instruments is that they cannot be used in samples which do not have the relevant health problem. Therefore, disease specific PRO scores cannot be compared with those for the general population or patients with other disorders.

The pros and cons of generic and disease specific PRO instruments are summarized in Table 2.1.

	Pros	Cons
Generic instrument	Can be used with healthy populations to generate normative data Comparison across conditions possible	May not focus adequately on area of interest May not be responsive
Disease specific instrument	Clinically sensitive May be responsive	Does not allow for cross- condition comparison

Table 2.1. The pros and cons of generic and disease specific PRO instruments

A PRO instrument can be categorized according to the type of the result presentation as well. Index type PRO instruments (e.g., EuroQoL 5 dimensions (EQ-5D)) express health states as a single index score. In contrast, profile type PRO instruments (e.g., Nottingham Health Profile) provide a profile score for each dimension of health state, thus they can be used to detect differential effects on different aspects of health status.

Based on the complexity of the PRO instruments we can differentiate single-, or multiitem and single-, or multi-domain instruments. An item can be defined as "an individual question, statement, or task (and its standardized response options) that is evaluated by the patient to address a particular concept [1]." Domain is 'a sub-concept represented by a score of an instrument that measures a larger concept comprised of multiple domains; domains can be subdivided into items [1].' The relationship between the questionnaire or items in a PRO instrument and the concepts measured can be shown in a conceptual framework diagram (Figure 2.1).

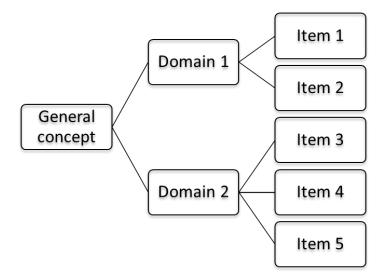


Figure 2.1. Conceptual framework

A simple concept can be assessed with a single-item scale on a particular concept of interest (the thing that is measured by the PRO), whose score is estimated by a single response to a single question (e.g. pain). Multi-item scales are scales formed by more than one item and are used chiefly for concepts considered complex to measure (e.g., physical function). Where multiple items are needed and they are referring to different aspects of the same concept or attribute, they form multiple-domain instrument (e.g., SF-36) [2].

### Types of data and measurement scales

There are four different types of measurement scales: (1) nominal, (2) ordinal, (3) interval, and (4) ratio scales [2]. The four scale types are ordered in that all later scales have all the properties of earlier scales plus additional properties.

Nominal scales satisfy only the identity property of measurement, are used for labeling variables without any quantitative value [2]. Nominal scales are qualitative scales. For

example gender can be measured with a nominal scale. Individuals may be classified as male or female, but neither value represents more or less than the other. A sub-type of nominal scale with only two categories is called "dichotomous".

Ordinal scales have the property of both identity and direction [2]. With ordinal scales, it is the order of the values that is important, but the differences between the values are uninterpretable. An example for an ordinal scale is how the subject feels today (unhappy, OK, happy). It is important to note that the median and the mode are the only measures that can be used to assess the central tendency on a set of ordinal data.

The third category of measurement scales is the interval scales. Interval scales have the properties of identity, direction, and equal intervals [2]. Interval scales are numeric scales (quantitative scale) in which we know not only the order, but also the exact differences between the values. Interval scales do not have a "true zero" point. Many PRO scales are assumed to be interval in practice [2]. Celsius temperature scale is such an example. This scale is made up of equal temperature units, the difference between 10°C and 20°C is equal to the difference between 20°C and 30°C. Moreover, the Celsius scale does not have an absolute zero point. The zero on the Celsius scale was arbitrarily selected as the temperature point, representing the temperature when water is freezing.

Ratio scales satisfy all four of the properties of measurement: identity, direction, equal intervals, and an absolute zero [2]. Ratio scales tell us about the order, they tell us the exact value between units, and they also have an absolute zero point. Absolute zero point can be defined as a point where none of the qualities being measured exist. An example for the ratio scale is how many hours a day the subject spends on a computer.

Likert scales and visual analogue scales (VASs) are special scales commonly used in PRO questionnaires.

A Likert scale is generally a five (or seven) point scale which uses fixed choice response formats and are designed to measure attitudes. Well-designed Likert scales exhibit "symmetry" and "balance". "Symmetry" means that the scale contains equal numbers of positive and negative positions whose respective distances apart are bilaterally symmetric about the "neutral" value. "Balance" means that the distances between each candidate value are the same, which allow quantitative comparisons across items containing more than two candidate values. Examples for Likert scales items are:

- Agreement: strongly agree / agree / undecided / disagree / strongly disagree;
- Frequency: very frequently / frequently / occasionally / rarely / never;
- Likelihood: almost always true / usually true / occasionally true / usually not true / almost never true.

VAS is also a psychometric response scale. Respondents specify their level of agreement to a statement by indicating a position along a continuous line between two end-points. The continuous aspect of the VAS differentiates it from discrete scales such as the Likert scale. The simplest VAS is a straight horizontal line of fixed length, usually 100 mm. The ends are defined as the extreme limits of the parameter to be measured (e.g., symptom, pain) orientated from the left (worst) to the right (best).

### References

1. Food and Drug Administration. Guidance for industry patient-reported outcome measures: use in medical product development to support labeling claims. FDA, 2009

2. Cappelleri JC. et al. Patient-reported outcomes: measurement, implementation and interpretation. Chapman&Hall/CRC Biostatistics Series, 2014.

## 3. Development of PRO instruments

### Background: PRO instrument vs. PRO concept

A PRO instrument is a means to capture concepts related to the health experiences of individuals - how patients feel or function in relationship to their disease, condition, or treatment- and is designed to collect data about a PRO concept. A PRO instrument is not only a questionnaire but also entails all the information and documentation that support its use. It includes clearly defined methods and instructions for administration or responding, a standard format of collection, and well-documented methods for analysis, and the interpretation of results [1, 2].

In contrast, a PRO concept is what a PRO instrument measures. The PRO concept represents the aspects of how patients function or feel related to a health condition or its treatment [1, 2].

### **Developing a new PRO instrument**

In the US FDA Guidance on PRO measurement, five iterative steps of PRO development are distinguished: (1) hypothesize conceptual framework, (2) adjust conceptual framework and draft instrument, (3) confirm conceptual framework and assess other measurement properties, (4) collect, analyze and interpret data, and (5) modify instrument (Figure 3.1).

#### Patient-Reported Outcomes

Principles of Measurement and Applicability in Economic Evaluation

#### i. Hypothesize Conceptual Framework

- Outline hypothesized concepts and potential claims
- Determine intended population
- Determine intended application/characteristics (type of scores, mode and frequency of administration)
- Perform literature/expert review
- Develop hypothesized conceptual framework
- Place PROs within preliminary endpoint model
- Document preliminary instrument development

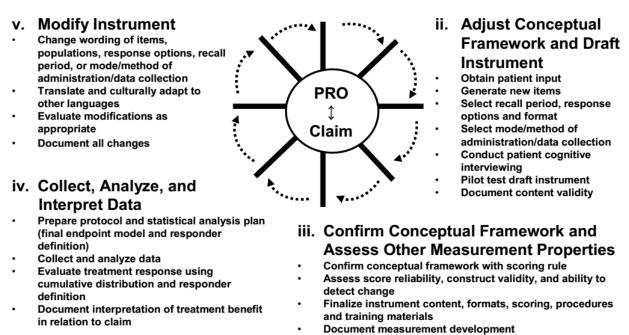


Figure 3.1. Development of a PRO instrument [2]

Instead of presenting all steps in the development of a PRO instrument, only its key steps will be discussed. For a more detailed description of the development please see the FDA guidance [2] and the International Society for Pharmacoeconomics and Outcomes Research (ISPOR) Good Practices [1, 3].

The key steps in the development of a PRO instrument are:

- To determine goals,
- To determine the context of use,
- To generate items,
- To reduce and word items,
- To conduct cognitive interviews for evaluation of content validity.

The development of a PRO instrument starts with the identification of the key goals. These targets should be considered throughout the instrument development process. The next step is to determine the context of use. This includes an understanding of the disease or condition in the target population and considerations related to specific aspects of the target population. It is important to understand the pathophysiology of the disease, the potential risk factors, the process of the diagnosis, the signs and symptoms, and the possible effects and side-effects of the treatment. Literature as well as clinical experts can help to understand the disease. A hypothesized disease model can help us organize and visualize the key features of a disease including PRO and non-PRO outcomes (Figure 3.2).

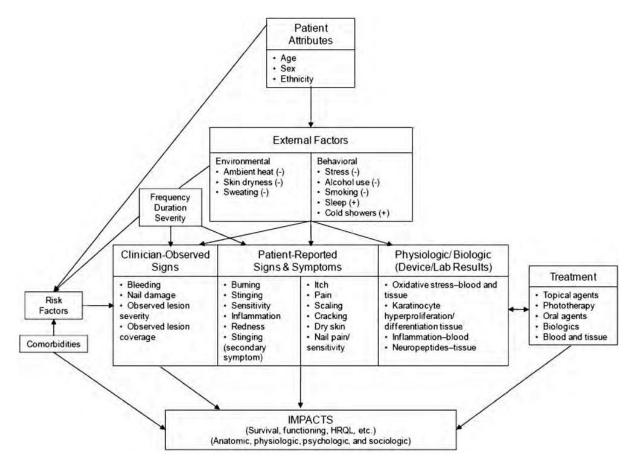


Figure 3.2. Hypothesized disease model for psoriasis for use in discussing context of measurement for the disease, target population, and treatment [1]

During the development of an instrument thought should be given to the characteristics of the target population, including language, culture, age and other characteristics of subjects, such as cognitive functions.

The third key step in the development of an instrument is the item generation. In order to generate the content of a PRO instrument two qualitative data collection approaches

can be used: individual interviews and/or group discussions with patients (typically called focus group). Generally, a mixture of these two methods is beneficial. The major advantages and disadvantages of individual interviews and focus groups are summarized in Table 3.1.

	Focus groups	Interviews
Pros	Rich source of data Allows the use of ideas from others as clues to express their own views Participants can compare their experiences with others Able to reach many participants at	Get more in-depth and detailed information about an individual's experience Can be useful for sensitive topics Data can be easier to analyze Scheduling can be easier
	once	5
Cons	Data can be tough to analyze because the discussion will also contain reactions to the comments of other group members Moderators need to be highly trained and able to lead the group	It may take longer to collect data Limited to one participant's view at a time Interviewers need to be trained with excellent communication skills May be more costly
	One strong group member can sway the tone of the entire group	

 Table 3.1. Pros and cons of individual interviews and focus groups [1]

Individual interviews are ideal for concepts that are sensitive and where subjects are unlikely to share information in a group setting. Focus groups, on the other hand, can stimulate discussion of topics and comparison of experiences across participants that cannot be captured in individual interviews. However, focus groups also have disadvantages. For example, one strong group member can sway the tone of the entire group. When such a participant dominates, the collected data do not necessarily represent the group as a whole. After analyzing the qualitative data captured with interviews and/or focus groups, the items and the conceptual framework of the instrument can be developed. The conceptual framework is an explicit description or diagram of the relationships between the questions or items in a PRO instrument and the concepts measured [2].

The fourth key step is the item reduction. Items are generated from the language used by subjects from the individual interviews or focus groups. Numerous items are formulated per concept/domain, often with significant overlap in wording, and it is not always clear which terminology is the most appropriate. Further interviews can help developers choose between the different options [4]. At all times, items should be worded carefully and clearly. Double negation must be avoided. The character size is also important since small characters should be avoided and using effects for highlighting words (e.g., bold, italic, underline) can improve the readability of the items.

The final key step of the development of a PRO instrument is to conduct cognitive interviews for the evaluation of content validity (please find below more information on content validity) [3]. During a cognitive interview patients are asked to complete the newly developed draft questionnaire, and while doing so, they are instructed to share what they are thinking and to explain how they are interpreting the content of the measure. Individual interviews are recommended rather than focus groups. If there are issues with any part of the PRO, the interviewer can ask how they would reword a question to make it clearer. Once the content of the questionnaire has been confirmed via the cognitive interviews, the draft is ready for psychometric testing.

#### Validity and reliability

Validity assesses the extent to which an instrument measures what it is meant to measure. Validity has three main types: (1) content, (2) construct, and (3) criterion validity [4]. Content validity demonstrates that the instrument measures the concept of interest including evidence that the items and domains of an instrument are appropriate and comprehensive relative to its intended measurement concept, population, and use [2]. Construct validity provides evidence that relationships among items, domains, and concepts conform to a priori hypotheses concerning logical relationships that should exist with other measures or characteristics of patients and patient groups [2]. If there is a mismatch between the targeted PRO scale and its intended construct, then the problem could be that the scale is good but the theory is wrong, the theory is good but the scale is not, or both the theory and the scale are useless or misplaced. Criterion validity shows the extent to which the scores of a PRO instrument are related to a known gold standard measure of the same concept.

Reliability assesses how precise or stable the instrument measures what it measures and is typically discussed in terms of reproducibility. It has two main types: (1) internal, and (2) repeatability reliability. Internal reliability is based on item-to-item correlations and the numbers of items in the questionnaire. Repeatability reliability is based on the analysis of variances between repeated measurements on the same subjects.

### References

1. Patrick DL, et al. (2011) Content validity--establishing and reporting the evidence in newly developed patient-reported outcomes (PRO) instruments for medical product evaluation: ISPOR PRO good research practices task force report: part 1--eliciting concepts for a new PRO instrument. Value Health, 14(8): 967-977.

2. Food and Drug Administration. Guidance for industry patient-reported outcome measures: use in medical product development to support labeling claims. FDA, 2009

3. Patrick DL, et al. (2011) Content validity--establishing and reporting the evidence in newly developed patient-reported outcomes (PRO) instruments for medical product evaluation: ISPOR PRO good research practices task force report: part 2--assessing respondent understanding. Value Health, 14(8): 978-988.

4. Cappelleri JC. et al. Patient-reported outcomes: measurement, implementation and interpretation. Chapman&Hall/CRC Biostatistics Series, 2014.

### 4. Patient adherence

### Terminology

There are a number of terms used to describe the extent to which a patient undertakes the recommendations of healthcare providers. The most commonly used terms are compliance, adherence and persistence. There is a lack of uniformity in standards of definitions used to describe the concepts of compliance, adherence and persistence, which causes many difficulties when comparing or combining results of different studies. The definitions of the WHO [1] and the ISPOR [2] are the most widely accepted in the literature.

Although most studies have focused on medication adherence, adherence encompasses numerous other health-related behaviors as well. The WHO definition also reflects this concept. According to the WHO definition adherence refers to 'the extent to which a person's behavior - taking medication, following a diet, and/or executing lifestyle changes - corresponds with agreed recommendations from a healthcare provider' [1]. Medication adherence, as defined by the ISPOR, 'refers to the act of conforming to the recommendations made by the provider with respect to timing, dosage and frequency of medication intake' [2]. According to the definition of ISPOR, medication persistence can be defined as 'the duration of time from initiation to discontinuation of therapy' [2] (Figure 4.1).

Recently, medication adherence has become the preferred term instead of medication compliance. The primary difference between compliance and adherence is that compliance reflects the patient as a passive recipient of the recommendations of healthcare providers. The definition of adherence accurately highlights the importance of the patient's active role in their own healthcare, which emphasizes that the relationship between the patient and the healthcare provider should be based on a partnership, instead of a one-sided paternal relationship.

#### Patient-Reported Outcomes Principles of Measurement and Applicability in Economic Evaluation

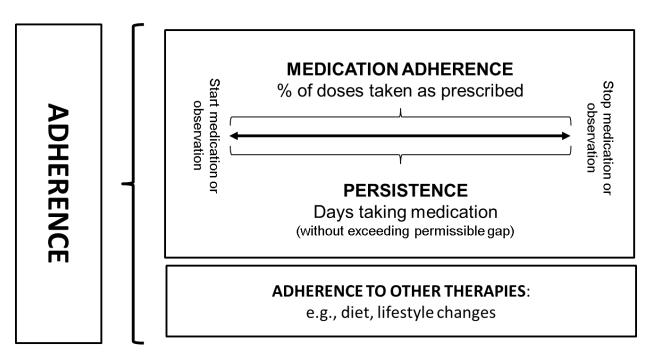


Figure 4.1. Definitions of adherence, medication adherence and persistence [2]

### Methods for measuring and calculating medication adherence

There is no gold standard of measuring medication adherence. Several methods have been proposed in the literature, but each method has its strengths and limitations [3]. The easiest way to assess medication adherence within clinical settings is to collect information from the patients themselves through questionnaires or patient diaries. However, it should be noted that self-reporting methods may overestimate adherence. Another commonly used method is the retrospective analysis of pharmacy dispensing data records. This approach is rapid and inexpensive; nevertheless, pharmacy dispensing records can be used to evaluate adherence to prescription refill, but not the medication intake directly. Thus, it may be an inaccurate means to assess medication adherence. Pill count and canister weighing are widely used methods of adherence assessment in clinical trials. Pill counts are limited to oral medications, but canister weighing can be used to monitor inhaled or liquid drugs as well. These approaches assess only the quantity of the medication removed from the canister, but provide no evidence on medication intake. The cap of the medication canisters can be equipped with a microchip that stores data about each opening of the canister. Therefore electronic monitors may provide an accurate measure of dosing history but also cannot confirm medication intake. The major disadvantage of this method is its price; it is relatively costly. Medication adherence can also be measured with direct assessments, such as direct observation of the medication intake, or evaluation of blood levels, urinary excretion of the drug, its metabolite or drug-marker. However, these methods

are unpleasant for the patient. Interestingly, therapeutic drug monitoring may overestimate the actual adherence rate because patients tend to comply shortly before the drug test but not during the whole observation period. Furthermore, drug tests are insensitive to inhaled medications. Another direct method is to equip pills with microchips that can report back exactly when, what kind of and how much medicine the patient has taken. The main goal of this new method is to help patients adhere to their medication regimen and to get accurate data on medication intake in clinical trials.

One of the most commonly used approaches for calculating adherence to monopharmacotherapy from pharmacy dispensing records is medication possession ratio (MPR) [2]. In the model of MPR, the total day's supply dispensed over the observation period is divided by the number of days of the observation period. Results of MPR can be expressed as a continuous or dichotomous variable. If MPR is given as a continuous variable, it can range from 0 (no medication dispensed) to 1 (maximal adherence). It is important to highlight that medication oversupply (MPR>1) can be considered as medication non-adherence as well. The cut-off point used to categorize patients into adherent and non-adherent groups should be determined in a disease- and therapyspecific way. However, the cut-off point is generally set at 80%, independent of whether this adherence rate is adequate for disease control or not. To be able to calculate persistence, a permissible gap period must also be defined, which specifies the maximum allowable time period between refills without discontinuation of the therapy [2]. Although most studies use a 60-day permissible gap, a permissible gap should be determined in a disease- and therapy-specific way. The length of a persistence period can be counted in days. But, persistence can also be given as the percentage of the number of persistent patients at the end of a predefined time period.

### Prevalence of non-adherence

Non-adherence to medication is common and poses a significant barrier to optimal disease management. According to the WHO, adherence to long-term therapies averages only 50% [2]. Adherence and persistence rates differ between chronic disorders. In hypertension, dyslipidemia and diabetes adherence is around 67-76% and persistence is 63% [3], and in asthma and in COPD adherence ranges between 20-60% and persistence 7-16% [4]. Non-adherence reduces the clinical benefit of the therapy and accounts for many of the observed differences between the efficacy reported in randomized controlled trials (RCTs) and the effectiveness of the drug treatment achieved in real-world conditions. In RCTs, the stringent follow-up protocol limits the occurrence of medication non-adherence; therefore, non-adherence rates derived from RCTs do not reflect an objective picture. For example the average rates of adherence to

COPD medication in RCTs have been estimated to be 70–90%; however, in real-world conditions these rates are only in the range of 20–60% [4, 5].

### **Consequences of non-adherence**

Non-adherence may have clinical and cost consequences and may affect health-related quality of life (HRQoL) as well. Increased adherence results in better health outcomes. Persistent anti-hypertensive therapy is associated with a 40% increased chance of blood pressure attainment [6], and non-adherence to statin therapy in cardiovascular patients increase the incidence of myocardial infarction by two times [7].

The effect of non-adherence on medical costs work in two ways: (1) it has an immediate and direct impact on drug costs and (2) it has a less immediate and indirect impact on health service utilization / healthcare costs. In general, non-adherence is likely to reduce drug costs, but increase subsequent overall health service utilization / healthcare costs. But its effect on drug and healthcare costs is highly dependent on the condition, the therapy and the time frame of the analysis. The impact of medication adherence on drug costs is highly affected by the extent of non-adherence, but does not always results in decreased drug costs. For example this may occur in cases when nonadherent patients overuse their medications or dispense prescriptions but do not use them and stockpile medications. The impact of non-adherence on overall healthcare utilization is determined primarily by the clinical effectiveness of the medicine. The impact of medication non-adherence on resource use is large, where health service use is highly associated with the extent of the management of the condition and the medication has a key role in the management of the condition.

Association between medication adherence and HRQoL is dual: not only adherence can affect HRQOL, but HRQoL may also impact medication adherence [5]. The effect of adherence on HRQoL may be a consequence of the effectiveness of therapy and the negative effects that it can generate (i.e., side-effects, daily life limitation of therapy, social stigma). Dynamics between adherence and HRQoL may differ over time and the negative effects of medication non-adherence may become more and more dominant in the long-term. A patient's decision to adhere or not and to what extent is a personal trade-off between the benefits and the negative effects of the therapy on HRQoL at any given time [5]. Psychiatric comorbidities (e.g., depression) may influence the relationship between medication adherence and HRQoL.

### **Determinants of adherence**

Adherence to medication is a multidimensional phenomenon. Adherence has a number of factors, including socio-economic, patient-related, condition-related, therapy-related, and healthcare team and system-related factors (Table 4.1) [1, 8].

Socio-economic factors	Family/social support (emotional, financial), social stigma, co-payment, income, employment status, etc.
Healthcare team and system-related factors	Barriers to healthcare, prescription by a specialist, healthcare provider-patient communication and relationship, etc.
Condition-related factors	Disease severity, perseverance of symptoms, psychiatric condition, clinical improvement, etc.
Therapy-related factors	Adverse effects, number of drugs/daily doses, duration of the treatment, etc.
Patient-related factors	Age, forgetfulness, marital status, education, etc.

 Table 4.1. Factors associated with adherence [1, 8]

Evidence suggests that family and/or social support has a positive effect on adherence, and the lack of such support has a negative effect [8]. Social stigma of a disease or therapy may also be responsible for non-adherence [8]. For example, in patients with COPD the perceived social stigma associated with using inhalers in public might affect adherence [5]. Economic factors such as unemployment, low income, or high out-of-pocket drug cost may contribute to non-adherence as well [8].

Healthcare system factors have an important impact on adherence. Adherence requires a good relationship between healthcare providers and patients. Quality of communication is related to adherence. The type of caregiver also influences adherence. Medication adherence may increase if the prescribing physician is a specialist instead of a general practitioner. Furthermore, periodic visits, closer follow-up and hospitalization may also have an increasing effect on patient cooperation [8].

Adherence is also related to condition. Disease severity and presence of symptoms influence adherence. For example the asymptomatic nature of a disease has a negative effect on adherence. Evidence suggests that non-adherence is more common in patients with psychiatric conditions [8].

Patient-unfriendly therapy, e.g. the high number of drugs, frequent dosing, long treatment duration, is associated with non-adherence. Other factors, such as adverse

effects are also important. For example, patients with COPD often confuse the sideeffects of inhaled corticosteroids with those of anabolic steroids, which may decrease their cooperation willingness [8].

Adherence is related to age; older patients seem to be more adherent. Older patient are more likely to adhere to therapy that requires adjustments in daily life. However, memory loss and cognitive impairment, which are both associated with aging, may adversely affect adherence. Some studies found that those married had better adherence than those who were single or divorced and that patients with higher levels of education had better adherence [8].

### Methods for integrating adherence in pharmacoeconomic evaluations

To evaluate the impact of non-adherence/non-persistence on both health outcomes and costs requires the use of health-economics models. Decision-analytic models, Markov models or discrete event simulation models can be appropriate for this purpose. The choice of the model type is dependent on the condition being treated (e.g., acute vs. chronic), data availability (individual vs. aggregate data) and the type of adherence data (i.e., adherence data vs. persistence data) [9].

Decision-analytic models may be appropriate particularly for modeling adherence in acute diseases. In most conditions, such models can be developed even from published sources. Branches of the decision tree may be used to represent different levels of adherence (e.g., adherent/ non-adherent). However, when there are numerous health states, including the possibility of transitions from one health state to another and back again, the decision tree may become far too complex but Markov models can be appropriate to handle this problem efficiently. A sample hypothetical example for integrating persistence in health economic evaluations by use of a Markov model can be seen in Figure 4.2. This simple hypothetical model has three health states "progressive", "remissive" and "death". Progression from the remissive state to progressive state is dependent on an annual transition probability, Pt1. For those patients who discontinue treatment, Pt1 is assumed to increase. The probability of death from progressive and remissive health states is represented by transitional probabilities Pt2 and Pt3, respectively [9].

Patient-Reported Outcomes Principles of Measurement and Applicability in Economic Evaluation

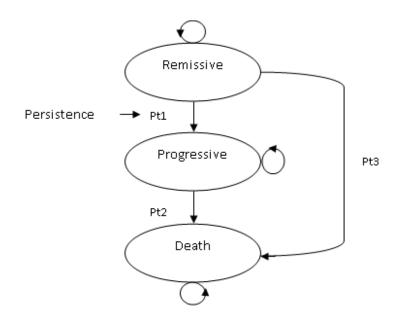


Figure 4.2. Schematic figure of a Markov model integrating persistence [9]

In a discrete event simulation (DES), the experience of individuals is modeled over time in terms of the events that occur and the consequences of those events. In a DES patients are specified as entities and treatment discontinuation as events. The pros of DES are that it facilitates interactions between adherence and time, as well as individual characteristics (e.g., adherence to drugs for asthma may be highly correlated with the severity of symptoms). However, developing a DES model requires more detailed, individual data than a typical Markov cohort model.

### Adherence-enhancing interventions

Strategies for improving patient adherence have to be formulated based on factors related to adherence. Although non-adherence has often been perceived as a fault of patients, other stakeholders such as health policy, the pharma industry, the healthcare provider and the social environment may influence adherence as well. Medication non-adherence can be considered the effect of multiple determinants; consequently, multifaceted interventions may be the most effective. The main categories of adherence-enhancing interventions are interventions related to clinical innovation or patient education, patient reminders, cost-related approaches and other interventions (e.g., pharmacist programs) [10, 11] (Table 4.2). Successful adherence-enhancing programs include simplified treatment regimens, facilitation of the physician–patient relationship and patient education methods [10]. For the analysis of the cost–effectiveness of adherence-enhancing interventions, it is important to look at both costs

of the intervention and outcomes, not only in terms of adherence, but also in terms of the subjective value of the clinical outcome for the patient.

Clinical innovation	simplified regimen, long action medication, combination drug
Patient education	print materials, online communication, CD-ROMs
Patient reminders	tele-calling, e-mails, text messages, apps
Cost-related approaches	reducing co-payment, discounts, vouchers
Others	nurse education, pharmacist programs, patient organizations, self-monitoring

 Table 4.2. Adherence-enhancing interventions [10, 11]

### References

1. World Health Organization. Adherence to long-term therapies: evidence for action. WHO, 2003. http://www.who.int/chp/knowledge/publications/adherence\_report/en/ [Accessed online: 22th October, 2015]

2. Cramer JA, et al. (2008) Medication compliance and persistence: terminology and definitions. Value Health, 11(1): 44-47.

3. Cramer JA, et al. (2008) The significance of compliance and persistence in the treatment of diabetes, hypertension and dyslipidaemia: a review. Int J Clin Pract, 62(1): 76-87.

4. Agh T, Meszaros A. Adherence to therapy in chronic obstructive pulmonary disease, In: Ong K-C. Chronic obstructive pulmonary disease: current concepts and practice. InTech, 2012: 275-290.

5. Agh T, et al. (2015) Relationship between medication adherence and healthrelated quality of life in subjects with COPD: a systematic review. Respir Care, 60(2): 297-303.

6. Breekveldt-Postma NS, et al. (2008) Effect of persistent use of antihypertensives on blood pressure goal attainment. Curr Med Res Opin, 24(4): 1025-1031.

7. Blackburn DF, et al. (2005) Cardiovascular morbidity associated with nonadherence to statin therapy. Pharmacotherapy, 25(8): 1035-1043.

8. ABC Project Team. Ascertaining barriers for compliance: policies for safe, effective and cost-effective use of medicines in Europe. 2012. http://www.abcproject.eu/ [Accessed online: 22th October, 2015] 9. Hughes D, et al. (2007) Methods for integrating medication compliance and persistence in pharmacoeconomic evaluations. Value Health, 10(6):498-509

10. Petrilla AA, Benner JS. (2003) Critical evaluation of interventions to enhance patient compliance with chronic medications. Value Health, 6: 200.

11. Capgemini Consulting. Patient Adherence: the next Frontier in Patient Care, 9th edition. 2011.

## 5. Preference (utility) measurement

### Need for utility measurement

Limited resources necessitate prioritization among different health technologies. Therefore payers need to make choices between the available therapies and treatment alternatives. Explicit decision-making criteria reduce the opportunity cost of inappropriate decisions compared to implicit decision-making. The evaluation of only health benefits is not sufficient to justify reimbursement decisions, since it may result in running out of budget funds. On the other hand, evaluation of costs only may violate a patient's safety or jeopardize health outcomes, and therefore may result in the reimbursement of ineffective technologies or a decision not to reimburse an effective technology. In terms of health outcomes, three questions need to be considered by decision-makers [1]:

- Does the new therapy provide health gain compared with a placebo?
- Does the new therapy provide more health gain than the current standard care? (Comparison with other health technologies)
- Is the new therapy of good value for the money? (Comparing incremental cost and health gain)

The first two questions are in the focus of this module. In conclusion, to inform health policy decision-making, a full health economic evaluation is necessary which considers 1.) both costs (inputs) and consequences (outputs) and 2.) compares two or more alternatives [2]. To capture the whole spectrum of health technologies with various health outcomes, a universal construct is necessary. Therefore:

- The unit of consequences should be able to capture health gain in the entire range of health technologies (e.g. cholesterol reducing drugs, dialysis, hip prosthesis, PET CT etc.);
- The unit of consequences should be able to compare different health technologies (to ensure comparability) (e.g. reduction of blood pressure in Hgmm, higher resolution of imaging diagnostics etc.).

In cost utility analysis, the QALYs are applied as health outcome measure. This type of analysis therefore is suitable to compare not only health technologies with identical health outcomes (as in a cost minimization analysis), or health technologies where health outcomes can be measured in the same natural unit (e.g. blood pressure in Hgmm, as in a cost effectiveness analysis), but also health technologies with different natural units. Therefore cost utility analyses can improve allocative efficiency in healthcare [3, 4].

#### Economic background of measuring utility

Utility, or usefulness, is the ability of something to satisfy needs or wants. It represents satisfaction experienced by the consumer of a good. Not coincidentally, a good is something that satisfies human wants and provides utility, and satisfying needs improves utility. The term 'Utility' is based on the Neuman Morgenstern (NM) utility theory, which applies cardinal utility (measured in interval scale), under uncertainty [5]. Key premises of the NM utility theory are:

- Any individual whose preferences satisfied four axioms (completeness, transitivity, independence, continuity) has a utility function,
- Such an individual's preferences can be represented on an interval scale and
- The individual will always prefer actions that maximize the expected utility.

According to NM utility theory, only those preferences are utilities, which consider the subject's attitude to risk (uncertainty). Preferences without considering the subjects attitude to risk are values. However, in the wider medical literature, values are often considered as utilities [6]. Health state measures - beside the psychometric criteria discussed elsewhere – also need to fulfill the following economic criteria [7]:

- Comparability across disease,
- Interval scale for measurement,
- Individual preference-based scoring.

The economic and psychometric criteria are in trade-off in different health status measures: The specific measures have favorable psychometric attributes (e.g. sensitivity) but with only limited comparability. The survival-as-health-outcomes measure would have favorable economic attributes, but without considering the quality of life. As discussed in the introduction of this module, this wouldn't be in line with the holistic approach applied recently in healthcare. Considering only life expectancy would mean that living 1 year in perfect health would be equivalent to living 1 year in a coma. The optimal health outcome measures for healthcare decision-making would be the preference based generic index type measures: these have favorable economic attributes, but with some psychometric limitation compared to the specific measures [7].

What are the options for valuing health states? Asking for an expert's opinion or an expert panel's opinion would be cheap and feasible, but experts have different perspectives as (potential) patients. Another option would be to use the existing, and constantly increasing published data. However, transferability of results from the published literature to the target population could be an issue. Also, the quality of the publication needs to be carefully assessed. The third option is measuring the study population directly, which is probably the most accurate, but the most resource intensive option as well. Collective priority-setting requires comparing the benefits of different

kinds of healthcare techniques systematically. Therefore an extremely versatile benefit measure with an interval scale measurement property is needed to compare the size of differences in levels of health benefit between the treatments. Any measure that fails to fulfill these criteria is inadequate in principle as an aid to priority-setting.

### Utility

According to the ISPOR Book of the terms, 'Utility is a quantitative expression of an individual's preference for, or ability of, a particular state of health under conditions of uncertainty'. As discussed in the Introduction, the conventional utility scale has two fix reference points: Utility of 0.0 for death and utility of 1.0 for perfect health. States being worse than death can have negative utilities [8]. Utilities may be aligned using direct preference measurement tools (such as time trade-off (TTO), standard gamble (SG), or rating scale (RS)), or indirectly, by using utility weighted index type generic QoL measures (such the EQ-5D index, the Short Form (SF)-6D or Health Utility Index 2 and 3) [9].

### **Direct preference (utility) measures**

### Rating scale (RS)

The RS method applies a VAS, which can have numbers (e.g. 0-100) or just a 10 cm line on a page with clearly defined end points. The preference of chronic health states can be measured on RS. The subject is provided a batch of health states including healthy and death, which are used as reference states. The subject is asked to select the best health state of the batch (probably normal healthy life) and the worst health state, which may or may not be death. Then the subject is instructed to locate the remaining states on the scale by concentrating on intervals and spacing (e.g. relative distance) and comparison of one interval to another rather than purely on scores (numbers). Intervals and spacing therefore should correspond to the differences in preference of health states of a subject. Death is assigned to 0.0 and healthy is assigned to 1.0, therefore the preference of health states are given by the formula (x-d)/(1-d), where x is the scale placement of the given health state and d is the placement of death [10].

### Time trade-off (TTO)

Time trade-off was designed specifically to be applied in healthcare. When measuring chronic health state i, the subject is offered two alternatives:

- State i for time t (life expectancy of an individual with chronic condition) followed by death,
- Healthy for time x < t followed by death (Figure 5.1).

Time X is varied until the respondent is indifferent between the two alternatives, at which preference score is: x/t.

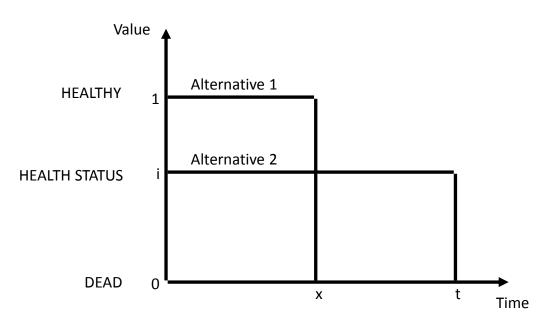


Figure 5.1. Time trade-off method [4]

There is no uncertainty among the two alternatives. Time frame of the TTO may be either:

- T time fixed (e.g. 10 years) or
- T time variable (e.g. life expectancy standardized to age and gender).

Also, the TTO interview might be conducted by using the so-called 'ping-pong' or 'iterative' question framing. Whichever is used, it should be applied consistently during the entire study. If a subject is indifferent between 40 years of life expectancy in a chronic health state and 30 years in a perfect health, his preference score is x/t=30/40= 0.75 [9, 11].

## Standard Gamble (SG)

When measuring chronic health states i with standard gamble, the subject is offered two alternatives:

- A theoretical treatment with 2 possible outcomes where,
  - i. Subject immediately returns to perfect health for an additional t years with a probability (p),
  - ii. Subject immediately dies with a probability of (1-p);
- A certain outcome of staying in chronic state i for t years (Figure 5.2).

Probability p is varied until respondent is indifferent between the two alternatives. Then the preference score for state i for time t is p.

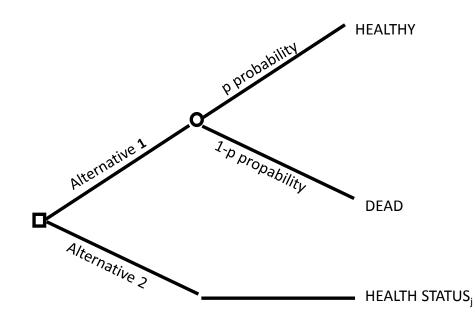


Figure 5.2. Standard gamble method [4]

In the SG method, one of the alternatives includes uncertainty (see p probability). If the respondent is indifferent between the two alternatives at 25% risk of mortality (1-p), his/her preference score for health state i is 0.75 [9, 12].

### Comparing direct health state valuation methods

Many use 'utility', 'value' and 'preference' interchangeably. Preference is the umbrella term for the overall concept. Value is derived from a question framed under certainty by comparing outcomes and to choose between them (using TTO) or to scale them (using

RS/VAS). Utility is derived from a question framed under uncertainty by comparing two outcomes where at least one contained uncertainty i.e. there is a p probability to capture subjects risk attitude (SG) (Table 5.1) [6].

Response method	Question framing	
	Certainty (values)	Uncertainty (utilities)
Scaling	Rating scale (RS) Visual analogue scale (VAS)	-
Choice	Time trade-off (TTO) Person trade-off (PTO)	Standard gamble (SG)

 Table 5.1. Classification of direct preference measurement tools [4]

RS does not involve a decision situation with a significant potential health loss (e.g. trading-off life expectancy (in TTO) or risking immediate death (in SG)). Many consider SG as a 'gold standard' because of handling uncertainty. SG provides a higher preference score compared to TTO for the same health state in the same subjects as:

- Subjects are risk avoidant (risk of immediate death, therefore SG overestimates preference scores),
- Subjects have positive time preference (less value is attributed for the lifetime just before death, therefore TTO underestimates the preference score).

# Multi-attribute health status classification systems with preference scores

These measures define a finite number of health states. Health states are valued by population with direct valuation methods. These tools are the links between HRQoL and utility:

- Rosser-Kind matrix,
- EQ-5D,
- HUI, HUI2, HUI3,
- SF-6D.

### EQ-5D 3L

The EQ-5D 3L index is a widely used instrument to assess general QoL, focusing on 5 dimensions ('5D'): mobility, self-care, usual activities, pain/discomfort and anxiety/depression. Each dimension has 1 item, and each item provides 3 levels ('3L')

with level 1 denoting no problems and level 3 denoting extreme problems. Utility values derived from a UK population survey using the TTO method can be assigned to the 35=243 theoretically possible outcomes (and death and unconsciousness). The EQ-5D VAS (also known as EQ-5D Thermometer) is a visual analogue scale, calibrated from 0 (worst imaginable health state) to 100 (best imaginable health state).

The measure is simple, easy-to-understand, allows comparability of different diseases, and even population reference values exist for healthy population. The measure has been widely used in several countries of the world. However, as a generic measure, it has limited sensitivity to detect small changes [13, 14]. EQ-5D also has a five level version (EQ-5D 5L), with the same dimensions, but with 5 options, and a version developed for children (EQ-5D Y – 'Youth').

### Whom should we ask about the relative utility of each health status?

If we ask patients, they are familiar with the health state they live in (e.g. there is no need for a detailed description of the given health state), however, they tend to rate their health state as well as the value of the therapy higher, since chronic patients are able to adapt even to devastating health states [15]. If we ask healthcare professionals, they are also familiar with the different health states, and that being the case, they also know all the potential negative outcomes of a certain health state, so they tend to underrate health states. Also, when arguing for a larger budget, healthcare professionals tend to overrate the value of their own profession. Manufacturers of health technologies would be even more biased towards health states in their own interest. Another option would be to ask the preference of the general population. As opposed to patients and healthcare professionals, representatives of the general population are unfamiliar with a particular health state; therefore they require a detailed description to imagine a particular condition. However, they are the sustainers of the healthcare system (as taxpayers) and also the potential future users of health technologies (as future patients). Therefore the most widely used approach is to ask patients to fill out the questionnaires, for which the preference scores of the general population have been assigned [16].

## References

1. Inotai A, Mészáros Á. (2009) Economic evaluation of NSAID strategies in rheumatoid arthritis. Cost-effectiveness of celecoxib in Hungary. Int J Technol Assess Health Care, 25: 190-195.

2. Drummond MF, et al. Basic types of economic evaluation. Methods for economic evaluation of health care programs. 2nd edn. Oxford University Press, New York, 1997: 10.

3. Berger ML, et al. Health care cost, quality and outcomes – ISPOR book of terms. Cost-Utility Analysis. ISPOR, USA, 2003: 45-48.

4. Drummond MF, et al. Cost utility analysis. Methods for economic evaluation of health care programs. 2nd edn. Oxford University Press, New York, 1997: 139-204.

5. Neumann J, Morgenstern O. Theory of Games and Economic Behavior. Princeton, NJ, Princeton University Press, 1944.

6. Drummond MF, et al. Cost utility analysis. Methods for economic evaluation of health care programs. 2nd edn. Oxford University Press, New York, 1997: 146.

7. Fox-Rushby J, Cairns J. Approaches to measuring health and life. In Fox-Rushby J, Cairns J (eds), Economic Evaluation. Open University Press, McGraw Hill, 2005: 85-100.

8. Berger ML, et al. Health care cost, quality and outcomes – ISPOR book of terms. Utility. ISPOR, USA, 2003: 241-242.

9. Berger ML, et al. Health care cost, quality and outcomes – ISPOR book of terms. Utility measurement. ISPOR, USA, 2003: 242-244.

10. Drummond MF, et al. Rating scale. Methods for economic evaluation of health care programs. 2nd edn. Oxford University Press, New York, 1997: 151-152.

11. Drummond MF, et al. Time trade-off. Methods for economic evaluation of health care programs. 2nd edn. Oxford University Press, New York, 1997: 154-156.

12. Drummond MF, et al. Standard Gamble. Methods for economic evaluation of health care programs. 2nd edn. Oxford University Press, New York, 1997: 153-154.

13. The EuroQol Group. (1990) EuroQol: a new facility for the measurement of health-related quality of life. Health Policy, 16: 199–208.

14. Berger ML, et al. Health care cost, quality and outcomes – ISPOR book of terms. EuroQoL (EQ-5D). ISPOR, USA, 2003: 104-106.

15. Lyttkens CH. (2003) Time to disable DALYs? On the use of disability-adjusted life-years in health policy. European Journal of Health Economics, 4(3): 195-202.

16. Williams A. (1996) QALYs and ethics: a health economist's perspective. Soc Sci Med, 43: 1795-1804.

# 6. QALY, DALY and critique

# **Quality Adjusted Life Years (QALY)**

In 1968, Herbert Klarman suggested that kidney transplantation provides life years gain and also improved QoL compared to dialysis. This is considered to be one of the first references to QALY. QALY is a universal health outcome measure, designed to be applicable for all individuals, conditions and health technologies. QALY combines both quality of life (morbidity) and quantity of life (mortality) in a single construct [1]. In the QALY concept, life years are adjusted by a preference-based quality weight (utility) [2]. The construct is applied as a key health outcome measure in cost utility analyses (CUA) [3]. CUAs are used to estimate the incremental cost of a new therapy which has to be paid for one QALY gain compared to an appropriate comparator. As CUA can compare a wide spectrum of health technologies in terms of their health outcomes, it is used to support priority setting/decision-making in healthcare.

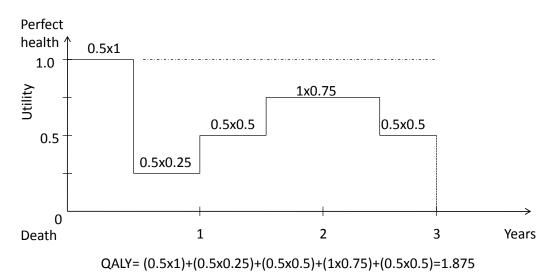


Figure 6.1. QALY calculation based on area-under-the- curve

QALYs can be calculated by estimating area-under-the-curve (Figure 6.1). As the next figure indicates, only considering life years would underestimate health gain in some cases (Figure 6.2).

Patient-Reported Outcomes Principles of Measurement and Applicability in Economic Evaluation

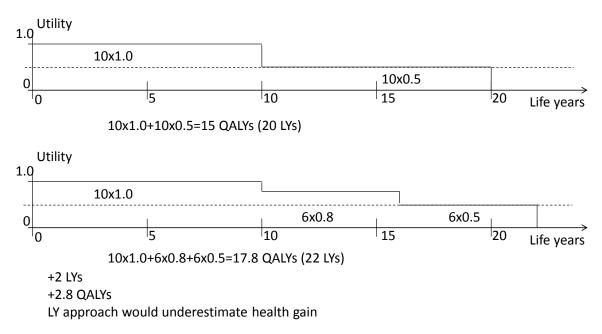


Figure 6.2. QALY and LYs in health outcome measurement

QALY is suitable to aggregate different dimensions of health outcomes even related to a single intervention. For example, in the case of complex oncology treatment there is short-term QoL deterioration (due to adverse events) and long-term life year gain and QoL improvement due to the benefits of the treatment. The QALY concept is suitable to estimate the magnitude and sign (+/-) of the aggregate health gain. By the use of QALY it is theoretically possible to rank different health technologies based on objective criteria ('QALY league table').

#### QALY in healthcare decision-making

One of the main objectives of health policy is to maximize the health gain of the population from the available healthcare budget. If we accept that health capital of a subject is the total number of QALYs accumulated by him- or herself, and health capital of the population is the sum of the health capital of the individual subjects, the following assumption is valid:

20 QALYs for 1 subject = 2 QALYs for 10 subjects = 0.2 QALY for 100 subjects

CUAs compare two or more alternatives in terms of both their costs and outcomes, where outcomes are measured in units of utility or preference multiplied by the duration of the particular health state [3].

Certainly, the QALY approach has some limitations: limitations of the utility construct, limitations of the QALY concept, and limitations of decision-making based on the QALY concept. The use of QALY has been criticized based on ethical, conceptual and methodological grounds.

# Disability Adjusted Life Years (DALY)

Full economic evaluations are used to improve allocative efficiency in a healthcare system with limited resources by prioritizing among different interventions. However, prioritizing among different disease areas is not possible with economic evaluations. BoD studies are suitable for identifying unmet needs in healthcare. QALYs are suitable for estimating health capital, however they are not practical for estimating health loss in global burden of disease studies due to the high amount of input data needed. Therefore the WHO and the World Bank apply the DALYs to estimate health loss in global burden of disease studies. The DALY has two key components [4]:

DALY= Years of life loss (YLL) + Years lived with disability (YLD)

The impact of a particular disease on mortality is estimated by calculating the difference between life expectancy and the age at which death occurred and is expressed as years of life lost (YLL). To facilitate comparability across countries, the method is standardized by using the average life expectancy of Japanese women (82.5 yrs.) for women and an arbitrary value of 80 years is used for men [5]. Therefore

YLL = average life expectancy – age at death

Years lived with disability (YLD) measures the impact of morbidity in the DALY concept, considering the following factors:

- The extent of disability associated with non-fatal conditions (disability weights), which applies an endpoint of 0.0 for perfect health and 1.0 for death.
- The relative importance of healthy life at different ages which are weighted according to productivity (age weights, which are the highest in the middle-aged group, and lower in the elderly and the young).
- The time preference for health (the value of health gained now as compared to the value of health gained in the future) (per protocol discounting with 3%).

Disability weights are determined by experts by using person-trade-off method (PTO).

## The link between QALYs and DALYs

Let's imagine a deaf patient to illustrate the relationship between QALY and DALY [6]. Before going deaf, this man lived in perfect health with a utility of 1. (For the simplicity of the example, we won't consider the impact of aging and short-term conditions on his QoL). At the age of 22 his utility will decrease by 30% to 0.7. From 22 to 50, he lives deaf. His accumulated QALYs can be summarized by calculating the area under the curve. Let's suppose that this man dies at the age of 50 from a stroke. The life years he lost compared to his potential life expectancy is summarized by the YLL. The health capital he lost due to deafness is summarized by YLD. His DALYs can be summarized as YLL+YLD. It is not possible then for QALY and DALY, utility weights and disability weights to be converted into the other measure (Figure 6.3).




Figure 6.3. Relationship between QALY and DALY

DALYs can be used in burden of disease studies (WHO GBoD) and cost effectiveness studies (cost/avoided DALYs) to support evidence-based health policy. However, the applicability of DALY has been heavily criticized, especially when used for prioritization among health technologies [7].

## **Critique of DALY**

The first area of DALY that receives criticism is its applicability. According to the opponents of DALY, the construct measures not only the BoD but the level of underdevelopment as well. When the standardized life expectancies from developed

countries are used, the assumption is made that health interventions alone are capable of achieving the same higher levels of increase in life expectancy in lower income countries as well. However, many non-health circumstances need to be improved for life expectancy to rise to the level of high income countries used as a reference in the DALY calculations.

Also, BoD is comprised of two core components: the economic burden of a disease and health loss. According to the opponents, DALYs focus only on disability and mortality, and do not take account of healthcare costs [7].

The second key area of criticism by opponents is the discrimination of people. According to these remarks, if DALY is used for priority-setting among different patients, it becomes more valuable to save the life of a young person rather than someone older (to avoid more DALYs), and similarly, DALY gives priority to save someone's life who is healthy compared to the one who is disabled. Therefore the use of DALY enhances inequality in the society. Also, the age weights of DALY discriminate between the young and elderly compared to those middle-aged. Similarly, discounting required by the DALY concept is against preventive health technologies, and would justify today's environmental degradation where the present generation benefits at the expense of future generations [6, 8].

The third group of concerns stem from the methodological debate. The DALY concept uses experts to value health states, which do not reflect preferences of the patients or the population. Also, the person-trade-off method has been heavily criticized since it incorporates both the valuation of states of health and people's views about distributional issues as well.

## **Critique of QALY**

Allen Williams, the father of the QALY approach summarized the key critiques received from objectors of QALY in a review in 1996 [9]. According to this review, the QALY concept may be criticized on ethical grounds and on methodological grounds. Opponents may also criticize decision- making based on QALYs, and the cost of implementing the QALY approach.

#### Ethical based critiques

As stated in the introduction of the term Utility, there are scarce resources for any healthcare system even in very high income countries. Consequently, resources devoted to one person will be denied some other person who might have better benefitted from them (opportunity cost). One may therefore say that the cost represents

sacrifices made by other potential patients who did not get treated. The key objective of improving allocative efficiency in distributing limited resources, therefore, would be that benefits gained by those to whom treatments are offered would be greater than benefits sacrificed by those who were denied treatment. The aim of healthcare would be to do as much good (i.e. generate as much health gain) as possible with our limited resources. Therefore extending the healthcare budget wouldn't be an option to avoid the necessity of selecting between treatments and patients since it recreates the dilemma of scarce resources at a higher level of spending. Some opponents of the QALY concept don't accept limited resources in a healthcare budget. They state that where lives are at stake, a fundamental reappraisal of priorities would be necessary and the national budget should be reconsidered to allow for budget reallocations from non-lifesaving expense coverage. Thus some opponents accept scarce resources only if the expense headings of the national budget are assigned to even more important aims for the society than rescuing citizens in mortal danger [9].

Those who reject all collective priority setting as unethical, typically assert that it is immoral to sit in judgment over the worth of other people's lives. As they come to terms with the scarcity of resources, they have to acknowledge that some people must be denied the benefits of healthcare. However, they want this to happen in a manner free of interpersonal judgments of the relative worth of someone's life. What needs be kept in mind is that ultimately, someone has to make a conscious decision on how best to discriminate between people when confronted with scarcity. Would implicit decision-making be associated with lower opportunity cost of inappropriate decisions [9]?

Other opponents accept the need for priority-setting but believe that it is contrary to medical ethics. According to an extreme opinion, the doctors should do everything possible for the patient no matter what the costs are. For example in rare diseases, orphan drugs with very high costs are used, but often only with marginal health gain. So if we accept that costs represent the sacrifices of those who are denied treatment, this naturally implies that ignoring the costs translates into ignoring the sacrifices of those who are denied treatment. However, medical ethics do not require doing everything possible irrespective of the consequences it may have for other potential patients (opportunity cost) [9].

In a democratic society the views of all affected parties should count. The general public is considered to be the most appropriate reference group. However, the QALY approach only requires us to be explicit about what the values are that are being applied, and where they came from. Many clinicians believe that it is unethical for them to replace the values of each individual patient with some collective set of values. However, collective priority-setting requires a collective view, therefore some method of aggregation has to be adopted. In the real world, only in a purely private market (with no charity and no insurance) have doctors been in a position where they could do whatever the patient demanded. In all other circumstances doctors have been constrained by somebody else's willingness to pay [9].

The simplest and most common use of QALY calculations at present is based on the assumption that a year of healthy life expectancy should be regarded with equal value by everybody. A strong egalitarian case could be made for that assumption, since it implies that it does not matter at all who the beneficiary is. However in the real world there are many implicit preferences in a society: the young are preferred to the elderly, non-smokers to smokers, the employed to the unemployed, etc. when allocating limited healthcare resources. Some other opponents argue that distributional concerns should not focus primarily on health gains, but on the level of health itself. This would imply that the difference between the health capital of subjects is minimized. These opponents suggest not devoting resources to improve the health of those who have already had a long and healthy life when those resources could be used to improve the health of someone who, otherwise, will have a shorter and/or unhealthier life [9]. This would discriminate between old and healthy people compared to the young who are in a poor state of health.

#### Methodological concerns

Some opponents are against the QALY approach based on methodological grounds. As was first mentioned when we discussed utilities, different valuation methods provide different utilities/values even for the same health state [10]. QALY therefore represents a comparable unit of health outcomes only if the same valuation methods are applied. The NICE in England therefore considers EQ-5D with a TTO-based value set as the gold standard. Also, test-retest reliability (re-valuation of the same health state after a while) often generates poor results in real world settings. There are some difficulties in valuing health states for QALYs with children, and in some conditions (blindness (with RS), deafness (with SG), mental/psychiatric disorders).

#### Concerns with QALY based decision-making

Counting QALYs does not differentiate between lifesaving and improving quality of life. On the contrary, some argue that saving lives should be the priority. However, the maximization of QALYs requires that the young are preferred to the elderly (i.e. more life years to be saved) or the healthy to the disabled in life saving interventions (i.e. more QALYs to be saved) ('Double jeopardy') [11]. Therefore maximization of the QALYs should not be the only ultimate aim of healthcare. According to recent findings, the society is willing to trade maximization of health gain for equity. This is a key reason why some orphan drugs have received reimbursement. In conclusion, other aspects should be considered besides maximizing the QALYs, and these additional criteria might be captured by a multiple criteria decision analysis (MCDA).

#### Cost generated by the QALY concept

Opponents also cite the additional cost of implementing the QALY concept. Certainly, measuring health outcomes, developing, adapting, validating health state valuation methods, mapping studies, ensuring the transferability of health outcomes, generating EQ-5D value sets is quite resource intensive. Also, capacity building, establishing and implementing HTAs, collecting cost vectors for economic evaluations, conducting and evaluating cost utility analyses require significant resources. However, this cost should be weighed in comparison to the opportunity cost of inappropriate decisions that were made because explicit decision-making (cost utility analysis) was avoided.

## References

1. Berger ML, et al. Health care cost, quality and outcomes – ISPOR book of terms. Quality Adjusted Life Year (QALY). ISPOR, USA, 2003: 195-197.

2. Berger ML, et al. Health care cost, quality and outcomes – ISPOR book of terms. Utility. ISPOR, USA, 2003: 241-242.

3. Drummond MF, et al. Cost utility analysis. Methods for economic evaluation of health care programs. 2nd edn. Oxford University Press, New York, 1997: 139-204.

4. Berger ML, et al. Health care cost, quality and outcomes – ISPOR book of terms. Disability Adjusted Life Years (DALY). ISPOR, USA, 2003: 69-71.

5. Murray CLJ. (1994) Quantifying the burden of disease: the technical basis for disability-adjusted life years. Bulletin of the World Health Organisation, 72 (3): 429-445.

6. Arnesen T, Nord E. (1999) The value of DALY life: problems with ethics and validity of disability adjusted life years. BMJ, 319(7222): 1423-5.

7. Lyttkens CH. (2003) Time to disable DALYs? On the use of disability-adjusted life-years in health policy. European Journal of Health Economics, 4(3): 195-202.

8. Anand S, Hanson, K. (1997) Disability-adjusted life years: a critical review. J Health Economics, 16: 685-702.

9. Williams A. (1996) QALYs and ethics: a health economist's perspective. Soc Sci Med, 43: 1795-1804

10. Nord E, et al. (2009) QALYs: Some Challenges. Value health, 12(Suppl1): S10-5.

#### 11. Harris J. (1987) QALYfying the value of life. J Med Ethics, 13: 117-123

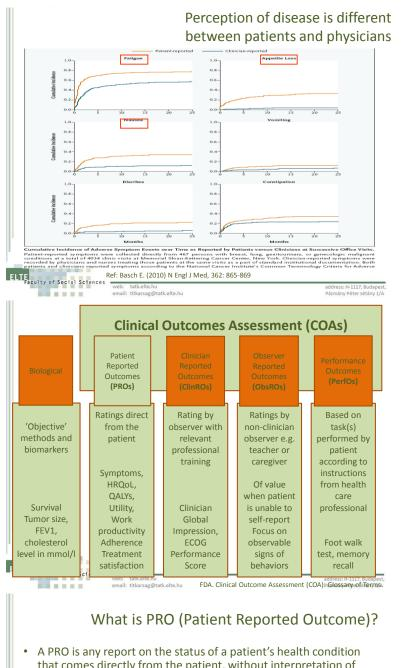
# Slide decks

# 7. Principles of PRO measurement

# 7.1. Background of PROs







- that comes directly from the patient, without interpretation of the patient's response by a clinician or anyone else.The outcome can be measured in absolute terms (e.g., severity
- of a symptom, sign, or state of a disease) or as a change from a previous measure.
- In clinical trials, a PRO instrument can be used to measure the effect of a medical intervention on one or more concepts (i.e., the thing being measured, such as a symptom or group of symptoms, effects on a particular function or group of functions, or a group of symptoms or functions shown to measure the severity of a health condition).

FDA. (2009) Guidance for Industry; Patient-Reported Outcome Measures http://www.ispor.org/workpaper/FDA%20PRO%20Guidance.pdf

> tatk.elte.hu titkarsag@tatk.elte.hu



address: H-1117, Budap Pázmány Péter sétány 1

# Evaluation of antihypertensive therapies from different perspectives

- ACE inhibitors
- Effective drugs for hypertonia
- AE: dry cough

Hypertonia	Physician	Caregiver	Patient
Improved	75	1	36
Deteriorated	0	74	7
Unchanged	0	0	32
Total	75	75	75

Jachuck SJ et al. (1982) J Roy Coll Gen Pract, 32: 103–105

ELTE Faculty of Social Sciences web: to

web: tatk.elte.hu email: titkarsag@tatk.elte.hu

address: H-1117, Budapes Pázmány Péter sétány 1/4

# PATIENT REPORTED OUTCOMES (PRO)




web: tatk.elte.hu email: titkarsag@tatk.elte.hi address: H-1117, Budape Pázmány Péter sétány 1,

#### PROs

- Subjective perception of the patient unique, valuable information
- Measurement with scientifically rigorous methodology (psychometrics)
- Similar regulation of measurement as for any other health outcomes
  - Informed consent of patient
  - Approval of Ethics Committee
  - Standardized methods for data collection and analysis

ELTF Faculty of Social Sciences web: tatkelte.hu email: titkarsag@tatkelte.hu

address: H-1117, Budapest Pázmány Péter sétány 1/A



<ul> <li>Other PROs: Medication adherence</li> <li>Adherence</li> <li>"the extent to which a person's behavior - taking medication, following a diet, and/or executing lifestyle changes - corresponds with agreed recommendations from a healthcare provider"<sup>1</sup></li> <li>Medication adherence</li> <li>"refers to the act of conforming to the recommendations made by the provider with respect of timing, dosage and frequency of medication taking"<sup>2</sup></li> <li>Dersistence</li> <li>"the duration of time from initiation to discontinuation of therapy"<sup>2</sup></li> </ul>	MEASUREMENT OF PROS
WHO (2003) Adherence to long-term therapies. Evidence for action. Cramer, JA. et al. (2008) Value in Health;11(1): 44-47.	
ELTE Faculty of Social Sciences web: tatk-elte.hu address: H-1117, Budapest,	ELTE address: H-1117, Budapest,
email: titkarsag@tatk.elte.hu PAzmány Péter sétány 1/A	email: titkarsag@tatk.elte.hu P4zmány Péter sétliny 1/A
Interview - CONs	Interview - PROs
<ul> <li>Hard to standardize</li> <li>subjectivity of interviewer, heterogeneity of questions</li> <li>subjectivity of interviewer, heterogeneity of questions</li> <li>Subjective, more focus on qualitative research/exploration</li> <li>More expensive <ul> <li>need for (trained) interviewer</li> </ul> </li> <li>Hard to compare <ul> <li>Diseases</li> <li>Patients</li> </ul> </li> </ul>	<ul> <li>Subject is unable to fill in a questionnaire <ul> <li>blindness,</li> <li>Infant/child,</li> <li>cognitive damage</li> </ul> </li> <li>Supplement of a questionnaire <ul> <li>further relevant questions</li> </ul> </li> <li>Scientific reasons <ul> <li>direct method for health state valuation (-&gt;)</li> </ul> </li> </ul>
Questionnaires/Forms	Consider application of PRO measure if
<ul> <li>No need for interviewer</li> <li>-&gt; Relatively cheap</li> <li>No subjectivity of interviewer</li> <li>-&gt; Standardized, validated (-&gt;)</li> <li>Standardized</li> <li>-&gt; Can be evaluated quantitatively by statistical methods</li> <li>-&gt; Minimized influence on responder</li> <li>-&gt; Comparability among patients</li> </ul>	<ul> <li>No objective marker exists (e.g. pain)</li> <li>Treatment improves <ul> <li>Disease symptoms</li> <li>Quality of life</li> <li>Patient satisfaction</li> <li>Medication adherence</li> </ul> </li> <li>Treatment has limited effect on survival (where the treatment benefit is mainly not increased longevity e.g. hip prosthesis)</li> <li>Treatment has subjective adverse reactions</li> <li>Effect of treatment is based on patient's perception</li> </ul>
ELTE Faculty of Social Sciences web: tatkelte.hu address: H-1117, Budapest, email: titkarsag@tatk.elte.hu Parmány Péter sétiny 1/A	ELTE Faculty of Social Sciences web: tatkelte.hu address: H-1117, Budapest, email: titkarsag@tatk.elte.hu Pazmány Páter sétány JA

address: H-1117, Budapes Pázmány Péter sétány 1/2

#### How to select the appropriate PRO measure?

- Research question/hypotheses (need for utilities) (->)
- Patient population (infants, blind, deaf)
- Adverse events (specific measure to capture effect of AEs)
- Quality (psychometric criteria: reliable, valid, practical, responsive) (->)
- Accessibility of appropriate measure for a particular disease
- Copyright, cost of license
- Availability of measure in local language (->)
- Quality of adapted version (psychometric criteria) (->)
- Length of measure (time to fill in cognitive burden)
- Type of questions (irrelevant or offensive questions)

ELTE Faculty of Social Sciences web: tatk.elte.hu email: titkarsag@tatk.elte.hu

#### Classification of measures 2: Generic vs. specific

- Generic measures are designed
  - to be broadly applicable across types and severities of disease, different medical treatments or health interventions and demographic and cultural subgroups
  - to summarize a spectrum of core concepts of health and quality of life that apply to many different diseases, impairment, conditions, patients and populations
- Disease-specific measures
  - Focus on changes in severity of symptoms related to specific diseases or conditions
  - Differ not only by disease but also within disease groups



#### Classification of measures 1: Index vs. profile

	Profile	Index
Generic measures	NHP, SF-36, SF-12	EQ-5D, SF-6D, HUI2, HUI3, QWB
Specific measures	Kidney disease questionnaire	RAQoL, SGRQ

- Profile: the measure presents different dimensions of health separately (SF-36: Physical functioning, role physical, bodily pain, general health, vitality, social functioning, role emotional, mental health)
- Index: provide a single summary index score
- Preference based scores: index scores with reference points within the instrument to death and perfect health (->) may be used to combine changes in quality and quantity of life (->) due to the possibility of linking, comparing and trading off these different aspects

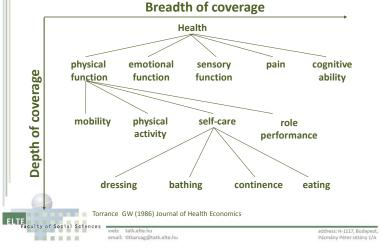


address: H-1117, Budapes Pázmány Péter sétány 1/

#### Generic vs. Specific measures - PROs and CONs

	Generic measure	Specific measure
	Any conditions	One specific disease area
PROs	<ul> <li>Greater experience</li> <li>Easier validation</li> <li>Comparability (treatments and conditions)</li> <li>May capture and compare several different domains within one condition</li> <li>Population reference values are available</li> </ul>	<ul> <li>Higher sensitivity</li> <li>More suitable for clinical trial in a particular condition</li> </ul>
CONS	<ul> <li>Less sensitive (may not detect small changes as clinically significant)</li> <li>May over/ underemphasize particular dimensions</li> </ul>	<ul> <li>Risk of overestimating minor health gain</li> <li>Population and condition limits applicability</li> <li>Not suitable for comparing different conditions</li> <li>Captures only a limited number of aspects of a condition to reduce the burden of the responder</li> <li>Limited applicability for healthcare decision- making (economic analyses)</li> </ul>

Attributes of health state classification system

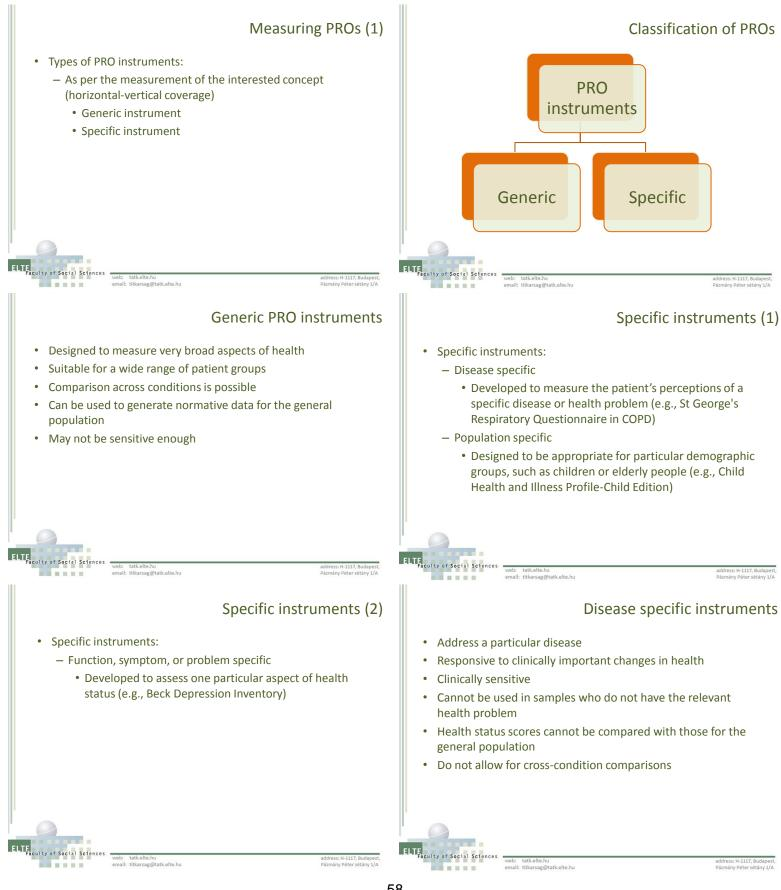


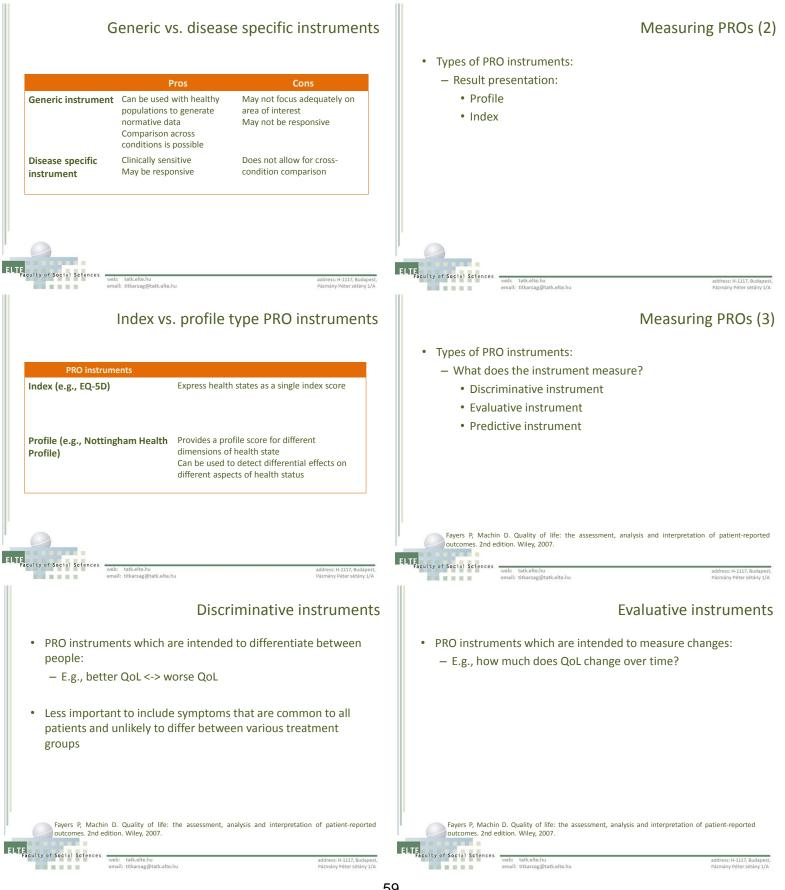
Measuring health-related quality of life	Measuring health-related quality of life
<ul> <li>Decision <ul> <li>To develop a new measure</li> <li>To apply an existing measure</li> </ul> </li> <li>If the decision is to develop a new measure: validation (-&gt;)</li> <li>If it is a non-preference measure: generation of values for health states described by the measure</li> <li>If it is an international multicenter trial: adaptation of measures to different languages (-&gt;)</li> <li>Adapted versions of the measure must be validated</li> </ul>	<ul> <li>Using consecutive responders to prevent selection bias</li> <li>Capturing demographic and clinical data</li> <li>Giving instructions to responders <ul> <li>The are no good or bad answers/expected answers</li> <li>Results will be used for important decisions (be accurate)</li> </ul> </li> <li>Checking of the forms</li> <li>Ensuring data protection (PROs are sensitive data)</li> </ul>
ELTE Faculty of Social Sciences web: tatk.elte.hu address: H-1117, Budapest,	FLTF Faculty of Social Sciences web: tark-lete-hu address: H-1127, Budgest,
email: titkarsag@tatk.elte.hu Pázmány Péter setány 1/A Take home messages	email: titkarsag@tatk.elte.hu Parmény Péter sétting 1/A Take home messages (2)
<ul> <li>The perspectives of patient and physician are different</li> <li>The relationship between patient and physician is in transition</li> <li>The importance of patient reported outcomes is becoming more and more important</li> <li>Methods for patient observation</li> <li>Patient reported outcomes</li> <li>Patient reported outcomes</li> <li>Cinician reported outcomes</li> <li>Cinician reported outcomes</li> <li>Physiological data</li> <li>PAtient satisfaction</li> <li>Qul</li> <li>HRQoL</li> </ul>	<ul> <li>A PRO is any report of the status of a patient's health condition that comes directly from the patient, without interpretation of the patient's response by a clinician or anyone else</li> <li>Measurement with scientifically rigorous methodology (psychometrics)</li> <li>Interview</li> <li>Questionnaire</li> <li>Classification of measures</li> <li>Generic/Specific</li> <li>Profile/Index (preference based)</li> </ul>
<ul> <li>Self-check questions</li> <li>What causes have led to the increased relevance and use of PROs?</li> <li>What are the advantages and disadvantages of generic and specific measures?</li> <li>What are the different methods of patient observation?</li> <li>When should we use interviews and when should we use questionnaires to measure PROs?</li> <li>How can patient reported outcome measures be classified?</li> <li>What should be considered when selecting PRO measures?</li> </ul>	<ul> <li>FDA Guidance on PROS. 4. FDA: Guidance for Industry Patient- Reported Outcome Measures: Use in Medical Product Development to Support Labeling Claims, http://www.fda.gov/downloads/Drugs//Guidances/UCM193 282.pdf</li> </ul>
RETERACUITY of Social Sciences web: tatk-elte.hu email: titkarsag@tatk.elte.hu Pázmány Péter sétány 1/A	ELTEFaculty of Social Sciences web: tatkelte.hu address:H-1117, Budapest, email: titkarsag@tatk.elte.hu Påzmäny Péter sétäny 1/A


# 7.2. Concept of PRO measurement



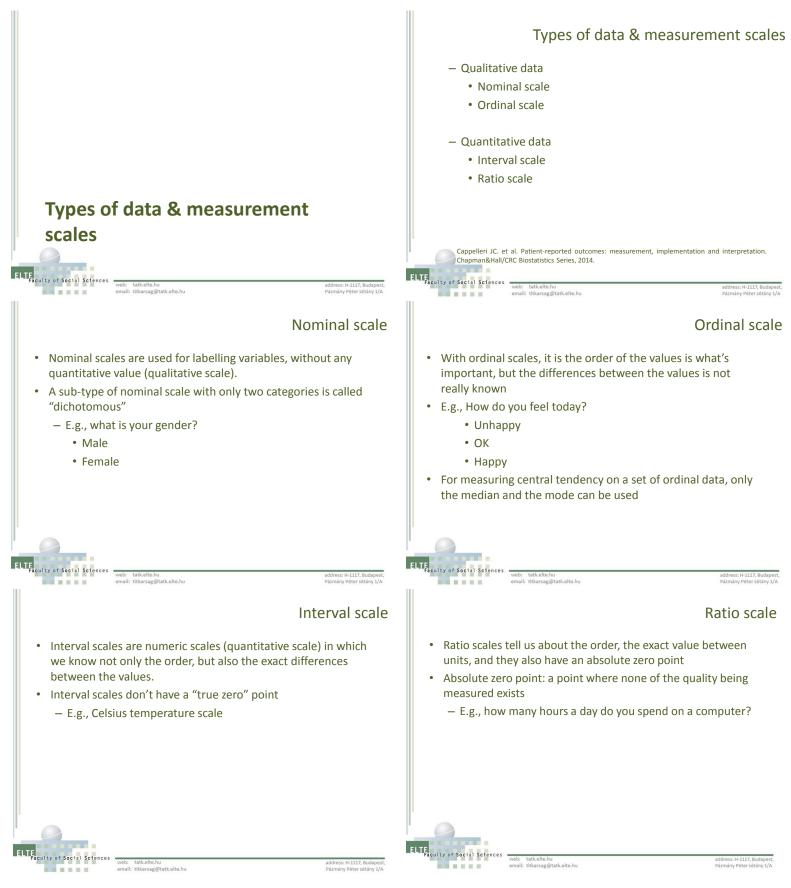


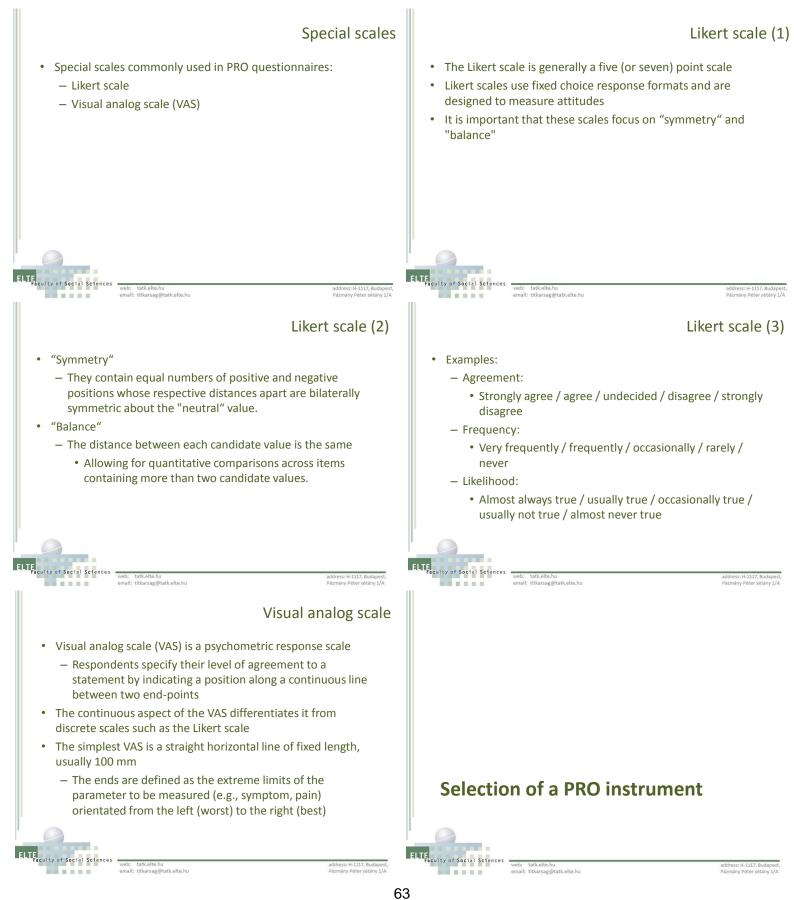








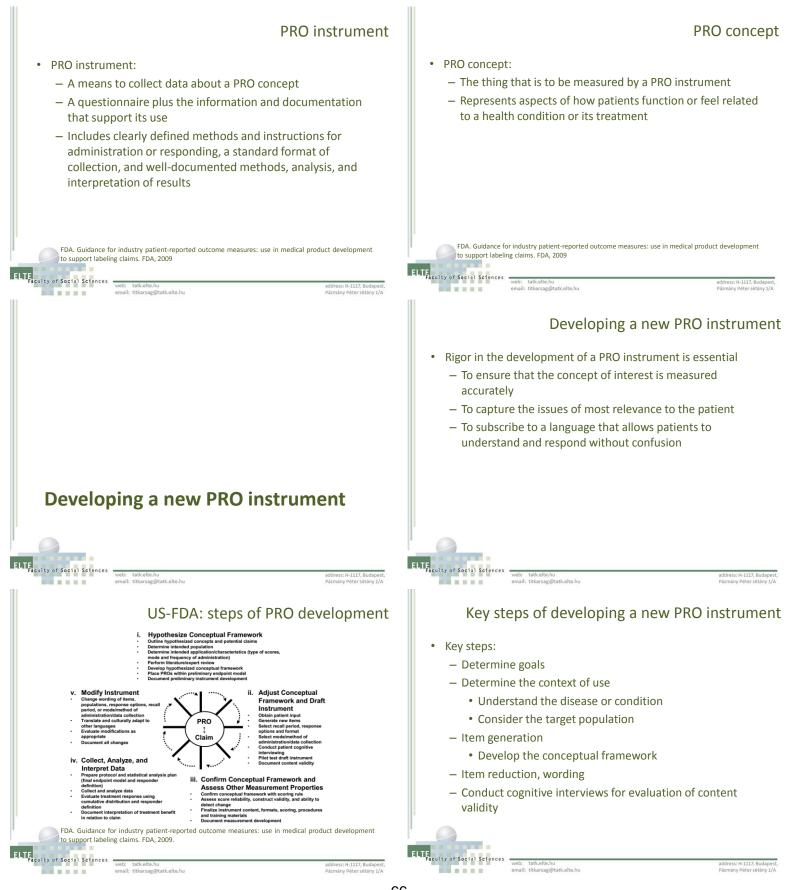


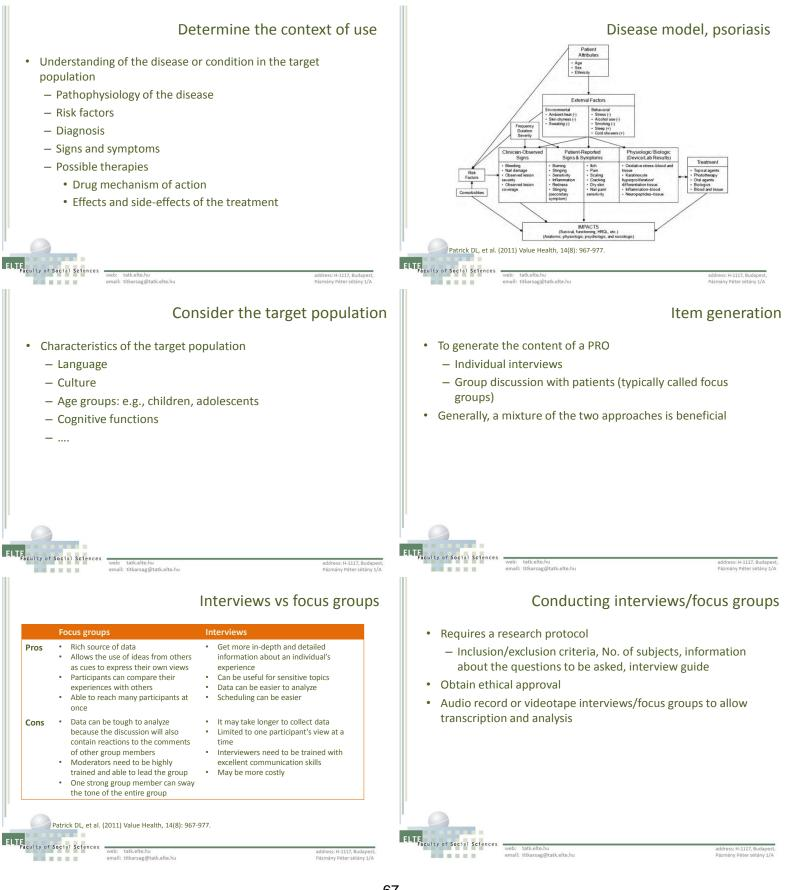


Selection of a PRO instrument (1)	Selection of a PRO instrument (2)
<ul> <li>Documentation <ul> <li>Is there formal written documentation, publications or a user manual?</li> </ul> </li> <li>Development <ul> <li>How rigorous was the development procedure?</li> </ul> </li> <li>Validity <ul> <li>Is there sufficient evidence that the scale is measuring what it is intended to measure?</li> </ul> </li> </ul>	<ul> <li>Reliability <ul> <li>Is there sufficient evidence that the scale is precise in accurately measuring its scores?</li> </ul> </li> <li>Feasibility <ul> <li>Does the scale have questions that are easy to understand and a convenient mode of administration?</li> </ul> </li> <li>Target population <ul> <li>Is the scale suitable for the target population?</li> </ul> </li> </ul>
Cappelleri JC. et al. Patient-reported outcomes: measurement, implementation and interpretation. Chapman&Hall/CRC Biostatistics Series, 2014. ELTF. ELTF. Eutropy of Social Sciences web: tatkelte.hu email: titkarsag@tatk.elte.hu email: titkarsag@tatk.elte.hu	Cappelleri JC. et al. Patient-reported outcomes: measurement, implementation and interpretation. Chapman&Hall/CRC Biostatistics Series, 2014.
Selection of a PRO instrument (3)	Take home messages
<ul> <li>Language and cultures <ul> <li>Are there validated translations of the questionnaire?</li> </ul> </li> <li>Scoring <ul> <li>How is the scoring procedure defined?</li> </ul> </li> <li>Interpretation <ul> <li>Are there guidelines for interpreting scale scores?</li> </ul> </li> </ul>	<ul> <li>PROs can be measured with interviews or questionnaires</li> <li>Types of PRO instruments as per the measurement of the interested concept: generic and specific instruments</li> <li>Types of measurement scales: nominal, ordinal, interval and ratio scales</li> <li>Critical points when selecting a PRO instrument: documentation, development, validity, reliability, feasibility, target population, language and cultures, scoring and interpretation</li> </ul>
Cappelleri JC. et al. Patient-reported outcomes: measurement, implementation and interpretation. Chapman&Hall/CRC Biostatistics Series, 2014.	ELTE
veb: tatk.olte.hu address.H.1117, Budapest, email: titkarsag@tatk.elte.hu Päzmány Péter sétány 1/A	Paculty of Social Sciences web: tatkelte.hu address: H-117, Budapest, email: titkarsag@tatkelte.hu Pázmány Péter sétány 1/A
Self-check questions	Suggested reading
<ul> <li>What are the pros and cons of interviews and questionnaires in measuring PROs?</li> <li>What is the difference between a PRO questionnaire and an instrument?</li> <li>What are the differences between profile and index type questionnaires?</li> <li>What are the pros and cons of generic- and disease-specific questionnaires?</li> <li>What is the difference between an item and a domain?</li> <li>What is the difference between an item and a domain?</li> <li>What are the key characteristics of a Likert scale?</li> <li>What are the critical points when selecting a PRO instrument?</li> </ul>	<ul> <li>Cappelleri JC. et al. Patient-reported outcomes: measurement, implementation and interpretation. Chapman&amp;Hall/CRC Biostatistics Series, 2014.</li> <li>Fayers P, Machin D. Quality of life: the assessment, analysis and interpretation of patient-reported outcomes. 2nd edition. Wiley, 2007.</li> <li>FDA. Guidance for industry patient-reported outcome measures: use in medical product development to support labeling claims. FDA, 2009.</li> </ul>
ELTE culty of Social Sciences web: tatkelte.hu address: H-1117, Budapest, Parmány Péter setány 1/A	ELTE Faculty of Social Sciences veb: tatkelte.hu address: H-1117, Budapest, Pázmány Péter setány 1/A

# 7.3. Development of PRO instruments

	Learning objectives
Development of PRO instruments	<ul> <li>Understand the key steps of PRO development</li> <li>Be aware of types of validity and reliability</li> </ul>
"Financed from the financial support ELTE won from the Higher Education Restructuring Fund of the Hungarian Government"	ELTF Sculty of Social Sciences email: titkarsa@tatk.elte.hu email: titkarsa@tatk.elte.hu Pázmány Péter Sétány J/A
Content	
<ul> <li>Background: PRO instrument, PRO concept</li> <li>Developing a new PRO instrument</li> <li>Validity and reliability</li> </ul>	
	Background: PRO instrument, PRO concept
ELTE Faculty of Social Sciences web: tatk-elte.hu address: H-1117, Budapest, email: titkarsag@tatk.elte.hu Pázmány Péter sétány J/A	ELTE Faculty of Social Sciences web: tatkelte.hu address: H-1117, Budapest, email: titkarsag@tatk.elte.hu Päzmány Péter sétány 1/A





#### Analysis of qualitative data (1)

- Developing a coding scheme:
  - Similar terms are given a code name
  - Quotes from subjects related to these specific terms are added under these codes
  - Allows us to see how how many different terms were used and how many times
  - Codes are usually developed iteratively that can be changed during data analysis
  - Codes will then be grouped into concepts and from these concepts a theory about the data is developed

Cappelleri JC, et al. Patient-reported outcomes: measurement, implementation and interpretation. Chapman&Hall/CRC Biostatistics Series, 2014.

ELTE Faculty of Social Sciences tatk.elte.hu titkarsag@tatk.elte.hu

Pázmány Péter sétány 1/

#### Saturation

address: H-1117, Budapest

 When interviewing patients, we reach the saturation point when no new relevant or important information emerges and collecting additional data will not add to the understanding of how patients perceive the concept of interest and the items in a questionnaire

FDA. Guidance for industry patient-reported outcome measures: use in medical product development to support labeling claims. FDA, 2009.

tatk.elte.hu +I+barsag@tatk.elte.hu

#### Development of the conceptual framework

• Conceptual framework:

ELTE Faculty of Social Sciences

- An explicit description or diagram of the relationships between the questions or items in a PRO instrument and the concepts measured

FDA. Guidance for industry patient-reported outcome measures: use in medical product development to support labeling claims. FDA, 2009.

ELTE Faculty of Social Sciences web: tatk.elte.hu email: titkarsag@tatk.elte.hu ....

address: H-1117, Budapes

- Once the codes are agreed upon
  - Reviewers of the transcripts identify and agree on the common themes emerging from the data
  - This generates a list of patient statements per code, which allows assessment of how frequently the concept was discussed and by how many subjects
  - Reviewers can then determine whether a concept or category should form part of the new measure

Cappelleri JC. et al. Patient-reported outcomes: measurement, implementation and interpretation. Chapman&Hall/CRC Biostatistics Series, 2014. ELTE Faculty of Social Sciences web: tatk.elte.hu email: titkarsag@tatk.elte.hu 

#### Process of determining saturation

#### • Example:

- Step 1: Transcripts of the first 10 interviews are analyzed to identify consistency in the pattern of the responses to the concepts presented during the interview.
- Step 2: The second set of 10 interviews will then be analyzed to determine if any new concepts have been identified. If they have not, then no further interviews are required.

Cappelleri JC, et al. (2014) Patient-reported outcomes: measurement, implementation and interpretation Chapman&Hall/CRC Biostatistics Series

ELTE Faculty of Social Sciences web: tatk.elte.hu email: titkarsag@tatk.elte.hu

#### Definitions of item & domain

• Item:

- An individual question, statement, or task (and its standardized response options) that is evaluated by the patient to address a particular concept.

• Domain:

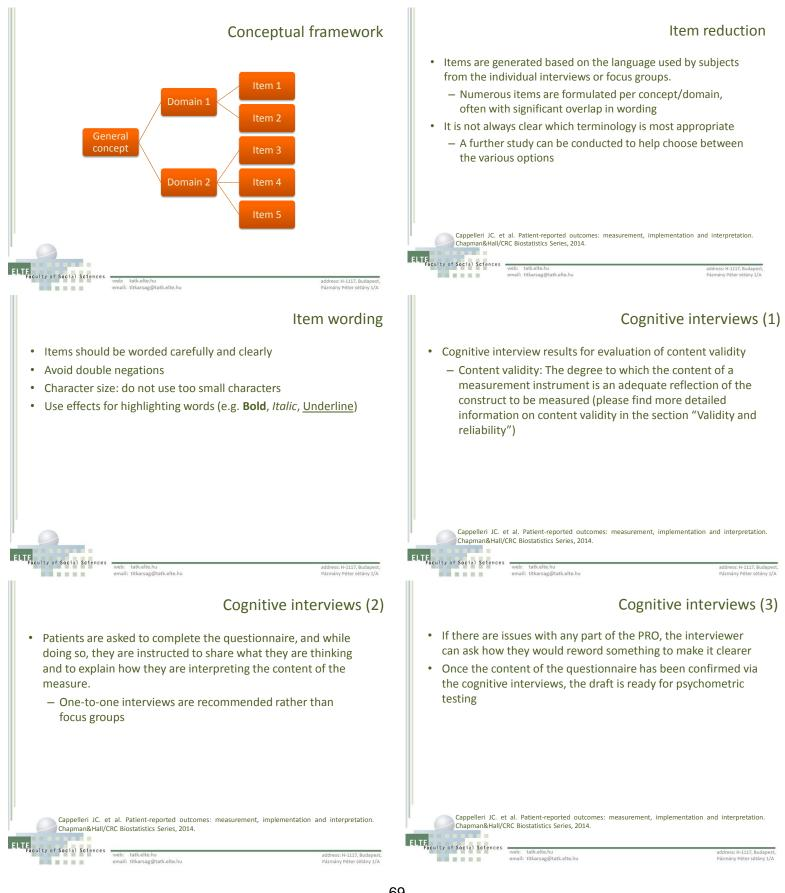
. . . . . .

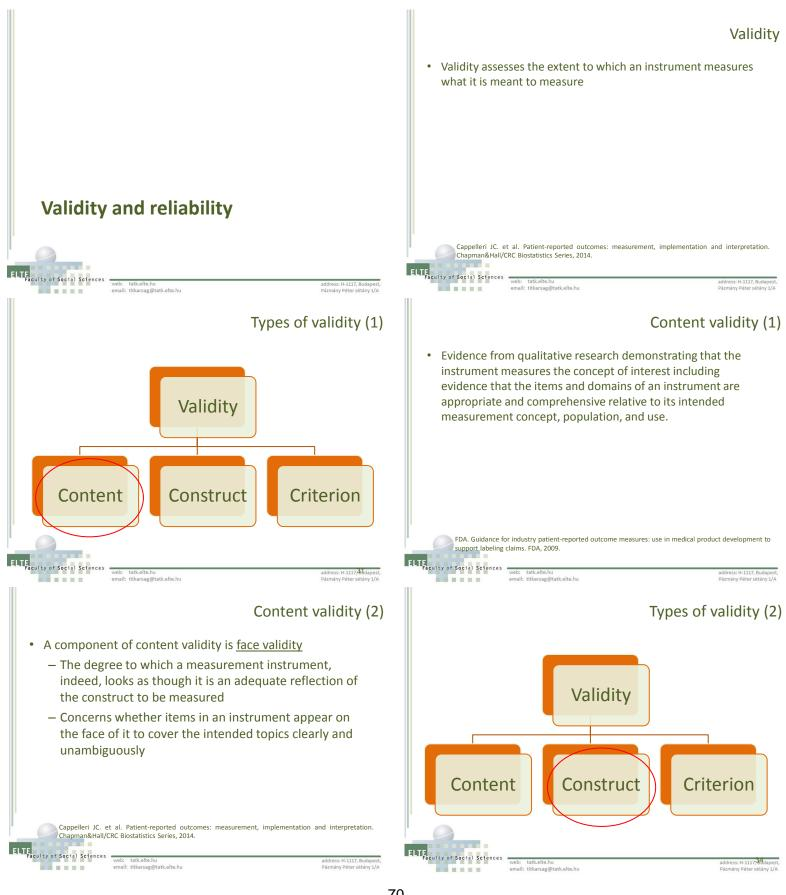
 A sub-concept represented by a score of an instrument that measures a larger concept comprised of multiple domains. Domains are sub-divided into items.

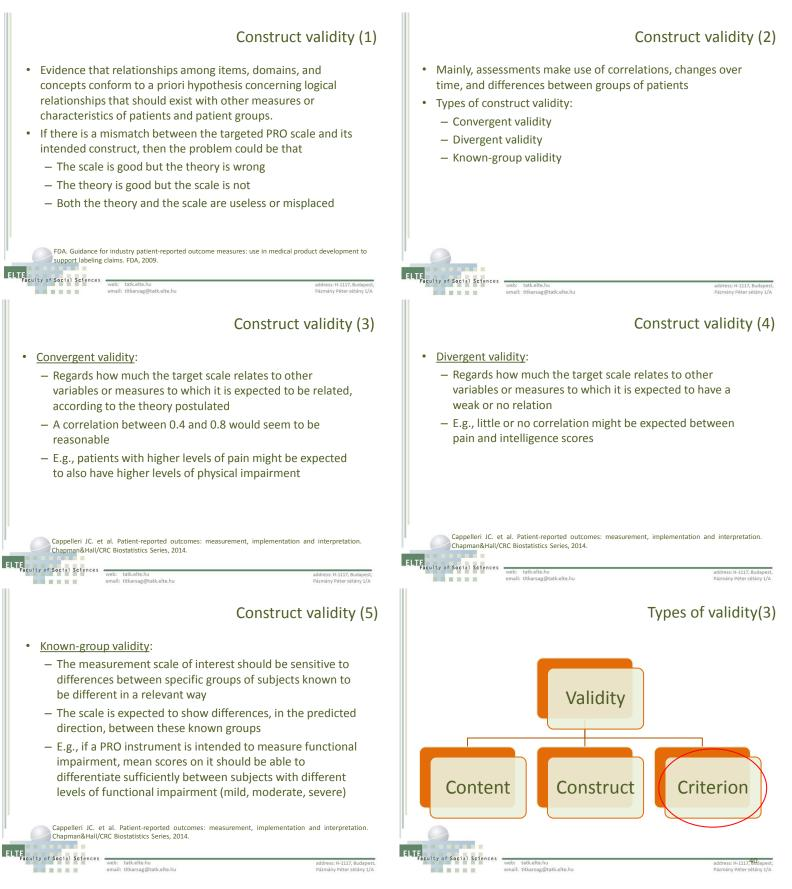
FDA. Guidance for industry patient-reported outcome measures: use in medical product developme to support labeling claims. FDA, 2009. ELTE Faculty of Social Sciences

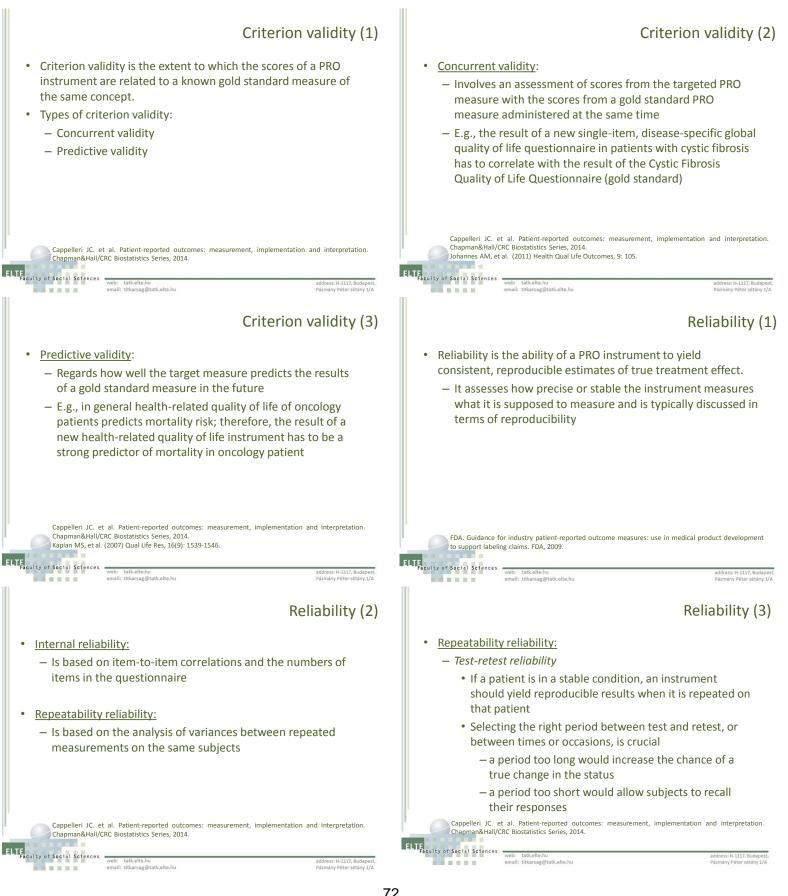
tatk.elte.hi

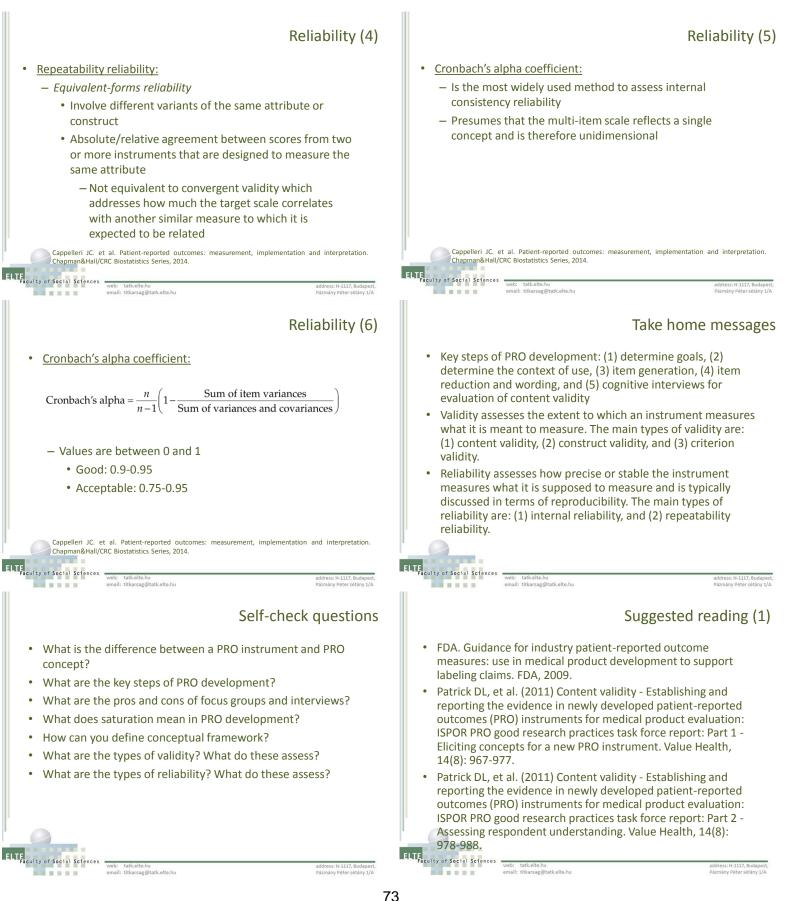
email: titkarsag@tatk.elte.hu











### Suggested reading (2)

- Cappelleri JC. et al. Patient-reported outcomes: measurement, implementation and interpretation. Chapman&Hall/CRC Biostatistics Series, 2014.
- Example on PRO development and validation:
  - Osborne et al. (2015) Improving the assessment of quality of life in the clinical care of myeloma patients: the development and validation of the Myeloma Patient Outcome Scale (MyPOS). BMC Cancer, 15:280



address: H-1117, Budapest Pázmány Péter sétány 1/A

## 7.4. Translation and cultural adaptation of PRO instruments



### Need for translation

#### Aim

- To produce
  - totally equivalent PRO results
  - regardless of different languages/cultural background

#### Methodology

⇒ Conducting a special kind of translation process that results in a translated measurement version that is fully adapted to the target language and cultural environment

ELTE Faculty of Social Sciences web: tatkelte.hu email: titkarsa@tatk.elte.hu

address: H-: Pázmány Pé

### Levels of equivalence

#### Psychometric equivalence

- There are comparable psychometric properties (e.g., construct validity, test-retest reliability, internal consistency)
- There are comparable effect sizes

#### Item equivalence

- Items are not more difficult in target language
- There are comparable item weights among items
- There is similar meaning of (and distance between) response categories

#### Criterion equivalence

1.1.1

- There is the same interpretation of scores
- There is the same relationship with independent criterion/criteria

Stewart AL, Napoles-Springer A. (2000) Med Care, 38(9): 102-124.

#### ELTE Faculty of Social Sciences

web: tatk.elte.hu email: titkarsag@tatk.elte.hu address: H-111 Pázmány Péter

### Levels of adaptation

#### Experimental adaptation

- When the translation is adequate from a conceptual point of view
- But solutions should be found to adapt concepts that are irrelevant in the target cultural environment (eating with a "fork" vs. "chopstick"; being hampered in "driving a car" vs. "getting on a bus")

#### Conceptual adaptation

 When the same phrase has a distinct meaning ("symptoms", "rubeola", "brother", "girl friend")

Inotai A, Lovas K, Kaló Z. Az egészsségnyereség mérése a betegek értékelése alapján [Patient reported outcomes]. Springmed, 2014.

ELTF Faculty of Social Sciences web: tatk.elte.hu email: titkarsag@tatk.elte.hu

address: H-1117, Budapest, Pázmány Péter sétány 1/A

### Levels of equivalence

#### Conceptual equivalence

- · Construct exists and is relevant and acceptable in both cultures
- · Items represent the definition of the construct well

#### Semantic equivalence

- Items mean the same thing to the people in both population
- The same expression exists in the target culture
- Language technical features (complexity, syntax, grammar) are equivalent

#### Operational equivalence

 Standardized methods of survey administration (e.g. questionnaire format, instructions, respondent burden) are appropriate for target culture

Stewart AL, Napoles-Springer A. (2000) Med Care, 38(9): 102-124.

#### ELTE Faculty of Social Sciences web:

web: tatk.elte.hu email: titkarsag@tatk.elte.hu

### Patmany Peter Setany 1/2

### Levels of adaptation

#### Literal translation

- In the simplest way possible
- Its application is limited, and probably causes several types of misinterpretation

#### Linguistic adaptation

- Expressions that are uninterpretable word-for-word ("feeling blue", "heart burn", "loose track")
- Need to find the most appropriate target language idioms (even with more words) to cover the same concept that the original version did

Inotai A, Lovas K, Kaló Z. Az egészsségnyereség mérése a betegek értékelése alapján [Patient reported outcomes]. Springmed, 2014.

ELTE Faculty of Social Sciences web: tatkelte.hu email: titkarsa@tatkelte.hu

address: H-1117, Budapest, Pázmány Péter sétány 1/A

# Comparing the phases of original development and translation/adaptation

Original development	Phases	Translation/adaptation
<ul> <li>Exploration of the field of interest (disease, health state, population)</li> <li>Eliciting the relevant domains</li> <li>Coding</li> <li>Item generation</li> <li>Response option selection</li> <li>First version of the measure</li> </ul>	Preparing the final draft version	<ul> <li>Translation</li> <li>Reviewing the first target language version</li> <li>Comparing it against the original version</li> <li>Completion of the final draft version</li> </ul>
<ul> <li>Psychometric validation in the target population (field test/cognitive interview)</li> <li>Completion of the final version of the original measure</li> </ul>	Validation process	<ul> <li>Psychometric validation in the target population</li> <li>Completion of the final target language version (field test/cognitive interview)</li> </ul>
	SIMILARITIES, DIFFERENC	ES
culty of Social Sciences email: titkarse@		address: H-1117, Buda Pázmány Péter sétány

ELTE

### General adaptation steps in different guidelines

Recruitment criteria forward translation

- Forward translators (e.g.): bilingual / target language native speaker / certified translators / expert in psychology, psychiatry, psychometry / panel members/participants
- No. of forward translators: 2 / minimum 2 / 8-12 from the panel members / 1 from the USA and 1 from the target country / not specified  $\rightarrow$  most typically 2
- ⇒ first draft target language version

#### **Synthesis**

- Done by (e.g.): the translators / the coordinator / third translators / a focus group / bilingual panel / not specified / no synthesis
- $\Rightarrow$  reconciled first draft target language version

Acquadro C, et al. (2008) Value Health, 11(3): 509-521

FLTF Faculty of Social Sciences web: tatkelte.hu email: titkarsa@tatk.elte.hu

address: H-1117, Budapest Pázmány Péter sétány 1/A

### General adaptation steps in different guidelines

#### Pretesting

- Involving: subjects from the target population / interview with individuals / subjects with low level of education / unspecified lay panel / involving both clinicians and respondents / bilingual subjects
- ⇒ Final target language version

Acquadro C, et al. (2008) Value Health, 11(3): 509-521

### Faculty of Social Sciences

web: tatk.elte.hu email: titkarsag@tatk.elte.hu

address: H-1117, Budapes

### **ISPOR Adaptation Good Practice**

#### Part I: Definitions

- For concepts used in the adaptation process
- For key actors in the adaptation process

#### Part II: Translation and cultural adaptation

- 10 steps from preparation to reporting
- listing critical components within the steps

web: tatk.elte.hu email: titkarsag@tatk.elte.hu

specifying the rationale, the responsible persons and the risks if not doing for each critical component

Wild D, et al. (2005) Value Health, 8(2): 94-104

#### -ELTE Faculty of Social Sciences

address: H-1117, Budapes Pázmány Péter sétány 1/J

### General adaptation steps in different guidelines

#### **Back-translation**

- No. of backward translators (e.g.): 1 / 2 / 2 of whom 1 is a native English speaker / 20 raters involved / not specified / not recommended
- Working conditions: ± working independently / having no knowledge of the other translators involved in the back translation
- ⇒ Back-translated version to should then be harmonized to the original one Review
  - By whom (e.g.): health professionals / developer (team) / project coordinator / experts / no review
- $\Rightarrow$  Final draft target language version to be pre-tested

Acquadro C, et al. (2008) Value Health, 11(3): 509-521. FLTF Faculty of Social Sciences web: tatkelte.hu email: titkarsag@tatk.elte.hu **ISPOR Adaptation Good Practice** 

### " Principles of Good Practice for the Translation and Cultural Adaptation Process for Patient-Reported Outcomes (PRO) Measures: Report of the ISPOR Task Force for Translation and

Cultural Adaptation" (International Society For Pharmacoeconomics and Outcomes Research, 2005)

Summary

- Gather the major guidelines through a literature review
- Provide detailed and well-structured description of adaptation methodology, labels and key-actors and explanation of several PROs

Wild D, et al. (2005) Value Health, 8(2): 94-104

-

ELTE Faculty of Social Sciences web: tatk.elte.hu email: titkarsag@tatk.elte.hu address: H-1117, E ....

### **ISPOR Adaptation Good Practice**

#### Part II - Step 1: Preparation

- Obtaining permission (legal aspects)
- Inviting instrument developer to be involved
- Development of explanation of concept
- Recruiting key in-country persons to the project

#### Part II - Step 2: Forward translation

- · At least two independent forward translations
- Provision of translation explanations (underlying the importance of conceptual equivalence)

Part II – Step 3: Reconciliation

- Making a single forward translation out of the various translations
- Resolving discrepancies, seeking agreement
- Wild D, et al. (2005) Value Health, 8(2): 94-104



### ELTE Faculty of Social Sciences web: tatk.elte.hu email: titkarsag@tatk.elte.hu

# ISPOR Adaptation Good Practice Part II – Step 4: Back translation Providing evidences that the original and the back-translation versions have the same meaning

- (some concepts require more literal rather than conceptual translation)
- Part II Step 5: Back-translation review
- Against the source language version to ensure conceptual equivalence

#### Part II - Step 6: Harmonization

 Of all new translations with each other and the source version to detect and deal with any translation discrepancies

Wild D, et al. (2005) Value Health, 8(2): 94-104.

web: tatk.elte.hu email: titkarsag@tatk.elte.hu -----

### Dual panel methodology

#### Basic concepts supporting dual panel methodology

- "It is better to produce quality in the translation, rather than checking it through back-translation"
- "Translation is only the start of the adaptation process"

#### Key actors in the process

- Expert translator panel
- Coordinator (from the developer team)
- Lay panel

Faculty of Social Sciences

......

• Sample of patients from the target population

#### Differential characteristics

- No back-translation
- Lay actors play an essential role in the wording of the final draft version (before field testing)

Lovas K, et al. (2003) Health Policy, 63: 49-61.

ELTE Faculty of Social Sciences -

web: tatk.elte.hu email: titkarsag@tatk.elte.hu

Example for a forward-backward approach Algorithm of linguistic validation of the PedsQL questionnaires Froces Decision Result (United translation A) (United translation B) (United translation **ISPOR Adaptation Good Practice** 

#### Part II – Step 7 – Cognitive debriefing

- Usually with patients drawn from the target population
- To assess the comprehensibility, to highlight any inappropriate items, to test translation alternatives

Part II – Step 8 – Review of cognitive debriefing results and finalization

- Reviewing and completing the translation, incorporating any findings of the cognitive debriefing
- Part II Step 9 Proofreading
- Detecting any minor errors
- Part II Step 10 Final Report
  - Clearly explaining the whole process
  - Helping future translations of the same measure to be harmonized Wild D, et al. (2005) Value Health, 8(2): 94-104.
  - .....

ELTE Faculty of Social Sciences we

email: titk

### Dual panel methodology

#### Main steps of cultural adaptation

- Recruit 5-7 translators with varied profiles to work as a team in a group meeting
- Inform the group of the concepts underlying the questionnaire
- Inform them of the translation's requirements
- Have them work under the supervision of an experienced coordinator
- Have the agreed translation assessed by a lay panel working as a focus group
- Pilot testing by means of face-to-face (cognitive) interviews with several (15–20) representatives of the target population

Lovas K, et al. (2003) Health Policy, 63: 49-61.

FLTF Faculty of Social Sciences web: tatk.elte.hu email: titkarsa@tatk.elte.hu

### Take home messages

- PRO measures need to be translated and culturally adapted because
  - · International researches require data to be compared and pooled
  - · Instrument development is an expensive and time-consuming process
- There are several levels of equivalence such as conceptual, semantic, and criterion equivalence, etc. between the original and translated versions
- There are similarities between the development of the original and the adaptation of the translated versions
- The main steps of instrument adaptation are preparation, forward translation, reconciliation, back-translation, reviewing, harmonization, cognitive debriefing, reviewing cognitive debriefing, proofreading and process reporting
- A dual panel approach excludes the back-translation step and involves lay actors in the earlier phase of the adaptation

ELTF Faculty of Social Sciences web: tatkelte.hu email: titkarsag@tatkelte.hu

### Self-check questions

- · What are the most important levels of equivalence between two versions of PRO instruments?
- What are the main general steps of PRO instrument cultural • adaptations?
- · What are the similarities between original instrument development and translation/adaptation processes?
- What are the steps of the dual panel approach?



### Suggested reading

- Acquadro C, et al. (2008) Literature review of methods to translate health-related quality of life questionnaires for use in multinational clinical trials. Value Health, 11(3): 509-521.
- Wild D, et al. (2005) Principles of Good Practice for the Translation and Cultural Adaptation Process for Patient-Reported Outcomes (PRO) Measures: Report of the ISPOR Task Force for Translation and Cultural Adaptation. Value Health, 8(2): 94-104.
- Lovas K, et al. (2003) Establishing a standard for patient-completed instrument adaptations in Eastern Europe: experience with the Nottingham Health Profile in Hungary Health Policy, 63: 49-61.



# 7.5. International regulations on the use of PRO measures

	Learning objectives
International regulations on the use of PRO measures	<ul> <li>Students should:         <ul> <li>Have a general knowledge of the process of PRO instrument development</li> <li>Know the ethical principles relevant in PRO instrument development and application</li> <li>Know the definitions and concepts covered by EMA Reflection Paper and FDA Guidance</li> <li>Know the main steps of the whole development process according to ISPOR Good Practices</li> </ul> </li> </ul>
"Financed from the financial support ELTE won from the Higher Education Restructuring Fund of the Hungarian Government"	
ELTE Faculty of Social Sciences web: tatkelte.hu address: H-1117, Budapest, email: titkarsa@tatk.elte.hu Pärmány Péter sétány 1/A	ELTE Faculty of Social Sciences web: tatk.elte.hu email: titkarsa@tatk.elte.hu Päzmány Péter sétány 1/A
<ul> <li>Content</li> <li>The professional and ethical framework for the use of PRO measures</li> <li>Authority guidelines and requirements</li> <li>Recommendations and good practices of institutions internationally</li> </ul>	The whole process of PRO instrument development         Commin of ethical regulations         • WMA Declaration of Helsinki         • national ethical regulations         • wind appropriate methodology         • with appropriate methodology         • with appropriate methodology         • with appropriate methodology         • usually in a peer-group         • usually in a peer-group
ELTE Faculty of Social Sciences web: tatk.elte.hu address: H-1117, Budapest, Päzmány Péter sétány 1/A	FLTE     restrict granter     restrict granter     restrict granter     restrict granter       FLTE     restrict granter     restrict granter     restrict granter     restrict granter       Web:     tatkelte.hu     restrict granter     restrict granter

### WMA Helsinki declaration

"WMA Declaration of Helsinki - Ethical principles for medical research involving human subjects"

(64th World Medical Association [WMA], General Assembly, Fortaleza, Brazil, October 2013)

Summary

- Is a set of ethical principles regarding human experiments
- Is the most important cornerstone of research ethics
- Was amended several times since its first version in 1964 (9th currently)
- Originated from the Nuremberg Code and Declaration of Geneva

WMA, Declaration of Helsinki - Ethical principles for medical research involving human subjects, 2013,

ELTE Faculty of Social Sciences b: tatk.elte.hu ail: titkarsag@tatk.elte.hu

### EMA reflection paper

address: H-1117, Budapes

"Reflection paper on the regulatory guidance for the use of healthrelated quality of life (HRQL) measures in the evaluation of medicinal products" (European Medicines Agency [EMA], 2005)

#### Summary

- Defines itself as a "reflection paper" rather than a guideline on what EMA thinks about HRQoL as a specific type of instrument under the "umbrella" term of PRO
- Traces its definition of HRQoL back to the WHO health definition (1948)
- Distinguishes different PROs assessed by the patients themselves (such as disease symptoms)

EMA. Reflection paper on the regulatory guidance for the use of health-related guality of life (HRQL) measures in the evaluation of medicinal products. 2005.

ELTE Faculty of Social Sciences web:

titkarsag@tatk.elte.hu 

### EMA reflection paper

#### Specific study design for HRQoL assessment

- The instrument planned to be used should be validated by the time it is applied in the drug trial
- An HRQoL instrument may be applied in two ways
  - Simultaneously to the efficacy/safety assessment in the placebo or active drug- controlled trial
  - After its efficacy and/or safety has been shown and an additional trial has been conducted to show the HRQoL improvement in an active drugcontrolled trial

#### Statistical analysis

- An adequate analysis plan should be provided
- In general the methodology is similar to the analysis of efficacy and safety results
- Statistical "overpower" for HRQoL results should be avoided
- A multi-dimensional instead of one-score type analysis is recommended to avoid "fading" the change of one domain into the others EMA. Reflection paper on the regulatory guidance for the use of health-related quality of life (HRQL) measures in the evaluation of medicinal products. 2005.

ELTE Faculty of Social Sciences web:

email: titkarsag@tatk.elte.hu ....

### WMA Helsinki declaration

It declares certain ethical principles in the following areas:

- Benefits weighed against risk and burden
- Specific protection of vulnerable groups
- Scientific requirements of research involving human subjects ٠
- Mandatory involvement of an ethical committee
- Privacy protection .
- Involving subjects based on informed consent
- The use of placebo treatment
- Research registration and publication



### EMA reflection paper

HRQoL in the drug evaluation process

- EMA considers HRQoL as an endpoint similar to other efficacy or safety endpoints and requires that "HRQoL improvement" as an endpoint/claim be supported by a validated instrument
- EMA accepts both generic and specific instruments
- EMA accepts improvement in only specific domains but recommends that the changes of all domains are presented (even if they remained unchanged or worsened)
- EMA evaluates the HRQoL results-based drug claim according to
  - HRQoL instrument assessment
  - Instrument validation results

email: titkarsag@tatk.elte.hu

- Objectives and the justification of instrument choices
- Adequacy of data analysis and the relevance of changes
- EMA. Reflection paper on the regulatory guidance for the use of health-related quality of life (HRQL) measures in the evaluation of medicinal products. 2005.

ELTF aculty of Social Sciences web 

### EMA reflection paper

#### Aspects of special interest

- In some diseases (e.g. tumors) HRQoL has specific significance
- In decisions between two drugs with similar efficacy and safety, HRQoL may have importance

EMA. Reflection paper on the regulatory guidance for the use of health-related guality of life (HRQL) measures in the evaluation of medicinal products. 2005 ELTE Faculty of Social Sciences web:

email: titkarsag@tatk.elte.hu 

### EMA reflection paper for oncology studies

"Reflection paper on the use of patient reported outcome (PRO) measures in oncology studies (Draft)" (European Medicines Agency, 2014)

#### Summary

- · PROs have special significance in malignancies and antitumor therapies (often symptomatic rather than definitive treatments)
- PROs frequently have add-on values over efficacy results
- Provides a more comprehensive description of PRO instrument use in drug labeling (than the "Reflection paper" from 2009)
  - EMA. Reflection paper on the use of patient reported outcome (PRO) measures in oncology studies (Draft) 2014.

# FLTF Faculty of Social Sciences web: tatkelte.hu email: titkarsag@tatkelte.hu

### EMA reflection paper for oncology studies

#### Other requirements related to instrument use

- Valid, reliable and culturally adapted measures should be used
- Specific instruments are preferred
- · The role of proxy-reporting is very limited

EMA. Reflection paper on the use of patient reported outcome (PRO) measures in oncology studies (Draft) 2014.

ELTE Faculty of Social Sciences web: tatk.elte.hu email: titkarsag@tatk.elte.hu

address: H-1117, Budapest

### FDA guidance

#### Definition of PRO that is:

"... any report of the status of a patient's health condition that comes directly from the patient, without interpretation of the patient's response by a clinician or anyone else"

#### Use of PRO instruments

their use is advised when "... measuring a concept best known by the patient or best measured from the patient perspective" (e.g. symptoms, signs, functioning related to a disease or status)

FDA. Guidance for industry. Patient-reported outcome measures: Use in medical product development to support labeling claims. 2009.

FLTF Faculty of Social Sciences we

email: titkarsag@tatk.elte.hu

### EMA reflection paper for oncology studies

Reasons why PRO measures should be included in clinical trial programs

- They provide a patient focused assessment by
  - Helping to understand how patient functioning changes
  - Identifying symptoms that need additional supportive care
- They provide complementary data to efficacy and safety results
- They help to differentiate two treatment options which have similar efficacy

#### Clinical trial design aspects

- Appropriate frequency and duration of assessment (optimal: when changes are expected)
- Patients' general health/disease status should be kept in mind (length of questionnaire, mode of data collection)
- Data loss should be minimized with appropriate stat. methods (high mortality rate -> high drop-out rate)
  - EMA. Reflection paper on the use of patient reported outcome (PRO) measures in oncology studies (Draft) 2014.

ELTE Faculty of Social Sciences

web: tatk.elte.hu email: titkarsag@tatk.elte.hu 

### FDA guidance

"Guidance for industry. Patient-reported outcome measures: Use in medical product development to support labeling claims" (Food and Drug Administration [FDA], 2009)

#### Summary

- · A set criteria through which PROs are evaluated
- · A framework of instrument development
- Additional information for specific populations
- A good summary of the most important aspects in clinical trials that are relevant in the use of PRO measures
- A useful glossary of PRO-related conceptions

#### Limitation

It restricts itself to cover only those instruments that are used in labeling applications ("labeling claim")

FDA. Guidance for industry. Patient-reported outcome measures: Use in medical product development to support labeling claims. 2009.

ELTE Faculty of Social Sciences web: tatk.elte.hu email: titkarsag@tatk.elte.hv .....

address: H-1117, Bui

### FDA guidance

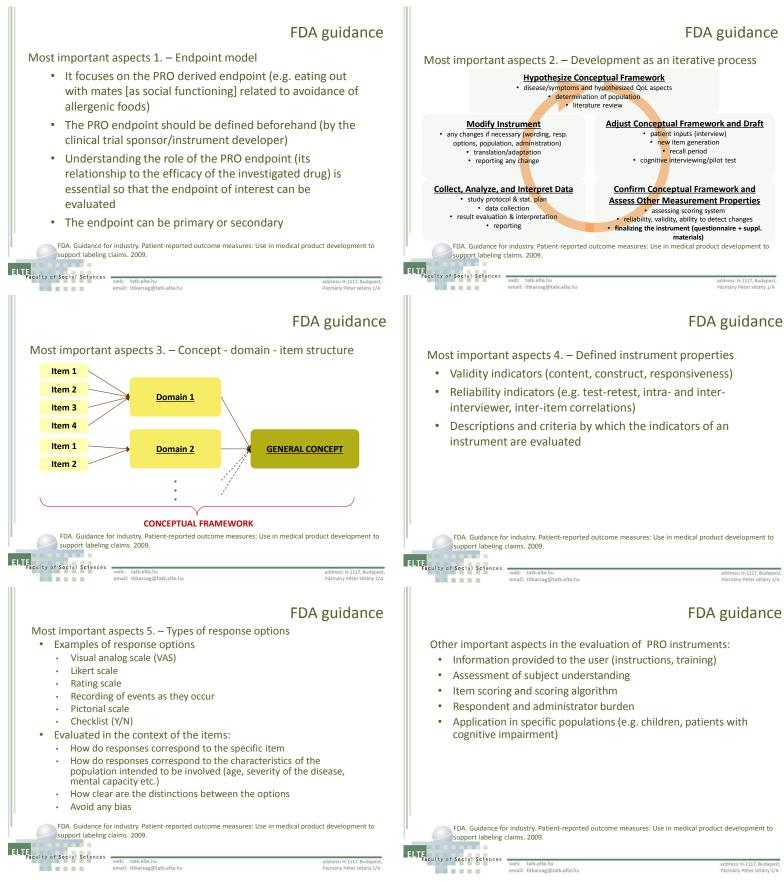
#### Aspects that FDA takes into consideration in a PRO instrument evaluation

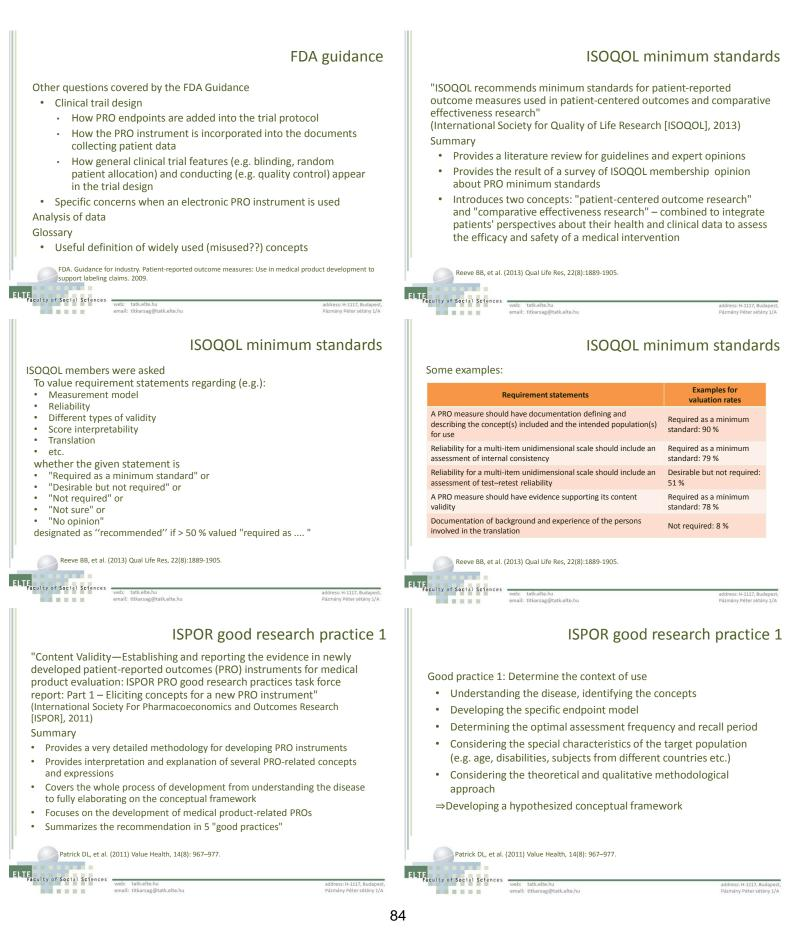
- Concepts being measured
- Conceptual framework of the instrument
- The medical condition for intended use
- The population for intended use
- Number of items
- Data collection method
- Administration mode
- Recall period
- Response options
- Scoring
- Weighting of items or domains
- Format
- Respondent burden
- Translation or cultural adaptation availability

FDA. Guidance for industry. Patient-reported outcome measures: Use in medical product development to support labeling claims. 2009.

ELTE Faculty of Social Sciences web: tatkelte.hu email: titkarsag@tatk.elte.hu







### ISPOR good research practice 1

Good practice 2: Develop the research protocol for qualitative concept elicitation and analysis

- Defining the target sample characteristics so that the sample population mirrors the target population (patient segments according to age, sex, ethnicity, disease severity, duration, course of disease etc.)
- Selecting the data collection method focus groups vs. individual interviews vs. both
- · Determining the setting and location for data collection
- ⇒Developing the interview guide

Patrick DL, et al. (2011) Value Health, 14(8): 967–977.

address: H-1117, Budapest, Pázmány Péter sétány 1/A

### ISPOR good research practice 1

#### Good practice 4: Analyze the qualitative data

Analyzing qualitative data (no quantitative metrics)

email: titkarsag@tatk.elte.hu

- Establishing a preliminary coding framework; update as data are coded
- Establishing coding procedures and train coders
- Assessing saturation

ELTE Faculty of Social Sciences web

 $\Rightarrow$ Results interpretation

Good practice 5: Document concept development and elicitation methodology and results

- Summarizing all development steps described above from hypothesizing to results
- Providing the endpoint model, conceptual framework, protocol, interviews, data collection, analysis and interpretation

#### $\Rightarrow$ Final report

Patrick et al. (2011) Value Health, 14: 967–977.

ELTE Faculty of Social Sciences web: tatk.elte.hu email: titkarsag@tatk.elte.hu

address: H-1117, Budap Pázmány Péter sétány :

### ISPOR good research practice 2

Good practice 1: Item development based on concepts elicited

- Select items and their wording for cognitive interviews
- Select recall period (in chronic/episodic disease, frequent or rare symptom)
- Select modes of administration (patient diary/visit questionnaire, paper/electronic; types of data to be collected)
- Match each new item to response scale
- Format the instrument (item order)

 $\Rightarrow$ Format the actual instrument for cognitive interviewing

Patrick DL, et al. (2011) Value Health, 14(8): 978-988.

Patrick DL, et al. (2011) Value Health, 14(8): 978-



web: tatk.elte.hu email: titkarsag@tatk.elte.hu

```
address: H-1117, Budape
Pázmány Péter sétány 1/
```

### ISPOR good research practice 1

Good practice 3: Conduct the concept elicitation interviews and focus groups

- Recruiting and training sites, selecting and training interviewers
- Recruiting participants
- Conducting and recording the interviews (both audio and video signs)
- Transcribing (immediately after the interview was performed)
- $\Rightarrow$ Collected data

Patrick DL, et al. (2011) Value Health, 14(8): 967–977.
ELTE Faculty of Social Sciences
web: tatkelte.hu
email: titkarsag@tatk.elte.hu
Pazmány Péter sétány 1/A

### ISPOR good research practice 2

"Content Validity—Establishing and reporting the evidence in newly developed patient-reported outcomes (PRO) instruments for medical product evaluation: ISPOR PRO good research practices task force report: Part 2 – Assessing respondent understanding" (ISPOR, 2011) Summary

- A very detailed methodology for developing PRO instruments
- A very detailed description of cognitive interviewing ("debriefing"): preparation, conducting, documenting
- The aim is to answer the questions:
  - "What do respondents believe the question is asking?"
  - "What do specific words and phrases mean to respondents?"
- Summarize the recommendation in 5 "good practices"
- Patrick DL, et al. (2011) Value Health, 14(8): 978-988.

FLTF Faculty of Social Sciences web: tatkelte.hu address: H-1117, Budapu email: titkarsag@tatk.elte.hu Pázmány Péter sétány 1

### ISPOR good research practice 2

#### Good practice 2: Design cognitive interview process


- Select study sample (similar characteristic to those of the target population)
- Determine sample size (more complexity, more patients)
- $\Rightarrow$ Final protocol for the cognitive interview

#### Good practice 3: Conducting cognitive interview

- Train interviewers (knowledgeable, focused, sensitive, friendly)
- Train subject to think aloud ("Tell me what you think this item is asking you about?")
- Conduct new interview rounds for each instrument revision
- Record and transcribing
- Prepare result summaries

#### ⇒Results of cognitive interviews

Patrick DL, et al. (2011) Value Health, 14(8): 978-988



### Example for conducting cognitive interview

#### A cognitive debriefing interview in the adapting process of an instrument that assesses HRQoL of patients with adulthood growth hormone deficiency

- Disease: Growth hormone deficiency in adulthood does result in dwarfism but also fat deposition, somatic hypertension, depression, anxiety, low level of energy, decreased libido, deteriorating memory etc. as psychological signs and symptoms -> all can impact quality of life
- Task: To conduct a cognitive interview with patients with adulthood growth hormone deficiency to assess the translated and adapted version of an HRQoL questionnaire
- Previous steps: The translation/cultural adaptation of the original instrument by means of a dual panel method



email: titkarsag@tatk.elte.hu

not disturbed by other people

Example for conducting a cognitive interview

To assess the relevance, acceptability, comprehensiveness

Defining the patients who are eligible for the interview

investigators' office that is quiet and where the patients is

Besides the patient and the interviewer, no other person can

Defining the interview setting: patient's home or

and understandability of questionnaire items;

ELTE Faculty of Social Sciences tatk.elte.hu titkarsag@tatk.elte.hu

be present

Defining the purpose

Preparations

### Example for conducting a cognitive interview

#### During the interview

- As an initial step, the interviewer should
- Explain the purpose of the interview i.e. To test the instrument itself, not the patient
- Assure the patient of the confidential nature of the interview
- Collect demographic information
- Ask the patient to fill in the questionnaire and urge him/her to make comments on the questionnaire at any time
- While completing the questionnaire, the interviewer should
- Note whether the respondent reads the instructions before starting
- Note whether the respondent makes any general comments
- Note whether any questions take a long time to answer
- Record the finish time

ELTE Faculty of Social Sciences amail: titkarsag@tatk.elte.hu

address: H-1117, Budapes Pázmány Péter sétány 1/J

### Example for conducting a cognitive interview

#### After the interview

- · All information recorded during the interviews should be summarized in a report
- The report should state any changes in the wording of items that were made and indicating the reasons for these changes and their relation to the original English version

ELTE Faculty of Social Sciences

tatk.elte.hu

address: H-1117, Buda

### Self-check questions

- What are the similarities and differences between EMA Reflection papers and FDA Guidance?
- What do the following concepts mean: endpoint model, conceptual framework, iterative development process, content, construct validity, recall period, cognitive interview, coding answers?
- Give the definition of PRO by FDA Guidance?
- Give examples for questionnaire response options?
- What are the main steps of instrument development from understanding the disease to finalizing the instrument according to ISPOR Good Practice?

ELTE Faculty of Social Sciences web:

tatk.elte.hu titkarsag@tatk.elte.hu

### Example for conducting a cognitive interview

#### During the interview

After completing the questionnaire, the interviewer should

- · Ask whether the questions were relevant and understandable
- · Ask whether any important aspect has been omitted
- Ask the patient to choose the most appropriate phrase if the lay panel could not decide
- Thank the patient for his/her participation



: tatk.elte.hu il: titkarsag@tatk.elte.hu

### Take home messages

- WMA Helsinki declaration is a set of ethical principles stating that (e.g.) benefits must be weighed against risk and burden; scientific rationale is required in researches involving human subjects; an ethical committee must be involved in the approval process, informed consent must be obtained from all subjects participating in scientific research
- FDA guidance gives a well-referenced definition for PRO and outlines several aspects of instrument development and application such as: endpoint model, iterative development framework, conceptual framework, psychometric properties and response options
- ISPOR good research practices outlines how ISPOR thinks about instrument development through the steps of concept elicitation, conducting interviews with subjects/focus groups, item generation and conducting cognitive interview

ELTE Faculty of Social Sciences

### Suggested reading

- WMA. Declaration of Helsinki Ethical principles for medical research involving human subjects. 64th World Medical Association, General Assembly, Fortaleza, Brazil, October 2013.
- EMA. Reflection paper on the regulatory guidance for the use of health-related quality of life (HRQL) measures in the evaluation of medicinal products. EMA, 2005
- FDA. Guidance for industry patient-reported outcome measures: use in medical product development to support labeling claims. FDA, 2009.
- Patrick DL, et al. (2011) Content validity Establishing and reporting the evidence in newly developed patient-reported outcomes (PRO) instruments for medical product evaluation: ISPOR PRO good research practices task force report: Part 1 -Eliciting concepts for a new PRO instrument, Value Health, 14(8): 967-977.

ELTE Faculty of Social Sciences web: tatk.ene.nu email: titkarsag@tatk.elte.hu

### Suggested reading

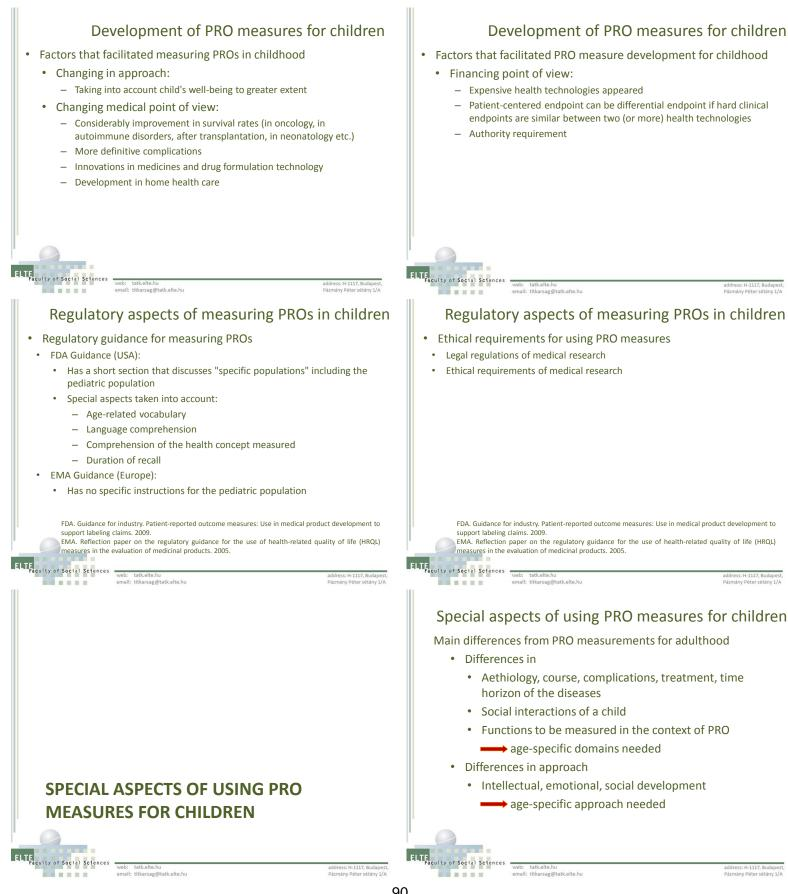
Patrick DL, et al. (2011) Content validity - Establishing and reporting the evidence in newly developed patient-reported outcomes (PRO) instruments for medical . product evaluation: ISPOR PRO good research practices task force report: Part 2 -Assessing respondent understanding. Value Health, 14(8): 978-988.



address: H-1117, Budapest Pázmány Péter sétány 1/A

# 7.6. PRO measuring in childhood

Patient reported outcome measuring in childhood	<ul> <li>Students should:         <ul> <li>Have a knowledge of factors that facilitated the measurement of PROs in children and adolescents</li> <li>Have a knowledge of age-specific domains that should be assessed in childhood and adolescence</li> <li>Have a knowledge of specificities, advantages and disadvantages of parent/proxy-reporting</li> </ul> </li> </ul>
"Financed from the financial support ELTE won from the Higher Education Restructuring Fund of the Hungarian Government"	FIFFFeculty of Social Sofences web: tatk-elte.hu eddress: H-1117, Budapest, Patmany Péter settany 1/A Development of PRO measures for children
<ul> <li>Development and regulatory aspects of PRO measures used with children/adolescents</li> <li>Special aspects 1: Domain adapted to this age-range and specific domains</li> <li>Special aspects 2: Instrument formats and features adapted to this age-range</li> <li>Utility measures</li> <li>Proxy (parent) reporting instead of or parallel with child reporting</li> </ul>	<ul> <li>Dramatic increasing in number of</li> <li>clinical trials including children (www.clinicaltrial.gov)</li> <li>publications with QoL results in children (PubMed)</li> <li> <sup>1000</sup> <sup>1000</sup></li></ul>
ELTE Faculty of Social Sciences web: tatk-elte.hu address: H-1117, Budapest, email: titkarsag@tatk.elte.hu Påzmány Péter sétány 1/A	ELTE Faculty of Social Sciences web: tatk.elte.hu address: H-1117, Budapest, email: titkarsag@tatk.elte.hu Pázmány Péter sétány 1/A



### Special aspects of using PRO measures for children

Adaptation of domains used in adulthood

- Physical function
  - Sport, play (instead of employment, housework, ability to self-care)
- Psychological/emotional function
  - Referring to concrete situations, persons (instead of abstract concepts of mood, attitudes etc.)
- Social
  - Relationship with friends, peers, parents, boyfriend/girlfriend (instead of spouse, fellow-workers)

Eiser C. et al. (2001) Health Technology Assessment, 5(4): 1-157.

### Special aspects of using PRO measures for children

#### Additional domains

FLTF Faculty of Social Sciences web: tatk.elte.hu email: titkarsag@tatk.elte.hu

- Autonomy
  - · Attempts to establish autonomy and independence in adolescents
  - · Socialization to autonomy is compromised
  - Dependence:
    - From the disease itself and its consequences;
  - From parents' care
  - (e.g. continuous care because of dialysis)
  - Peer socialization
  - Interdependent with autonomy domain
  - Integration into a peer group
  - Acceptance or rejection or even bullying by peers
  - (e.g. outcasting because of cerebral palsy or motor dysfunction)

Eiser C. et al. (2006) Acta Paediatr. 96: 963-968

FLTF Faculty of Social Sciences web: tatkelte.hu email: titkarsa@tatk.elte.hu

### Special aspects of using PRO measures for children

#### Questionnaire format

- · General aspects that should be taken into consideration
  - Language skills and literacy development
  - Development in abstract thoughts, understanding causality
  - Recall period (less defined)
  - Decision strategy (rather "yes/no", more concrete)

Matza LS, et al. (2004) Value Health, 7(1): 79-92. 

ELTF Faculty of Social Sciences web: tatkelte.hu email: titkarsag@tatk.elte.hu

### Special aspects of using PRO measures for children

#### Additional domains

- Cognitive function
  - · Children are more vulnerable to cognitive impairment
  - The younger the child, the more severe the impairment
  - Lower ability to learn, to understand, to remember, lower motivation, and consequently lower school performance
  - (e.g. cognitive impairment from birth hypoxia)
- Body image
  - Transition or permanent physical disabilities as a consequence of diseases, complications, treatments (body height, baldness, skin appearance)
  - · Become extremely important in adolescence
  - (e.g. embarrassment about a topic skin/eczema)

Eiser C, et al. (2006) Acta Paediatr. 96: 963-968.

ELTE Faculty of Social Sciences web: tatk.elte.hu email: titkarsag@tatk.elte.hu address: H-1117, Buda Pázmány Péter sétány

### Special aspects of using PRO measures for children

#### Additional domains

- Intimacy
  - Being important in adolescence
  - Sexual socialization (that does not necessarily mean sexual liaison)
  - Visible body image changes, feelings and desires

(e.g. body disability or permanent "presence" parents may interfere with intimal relationship)

- Family relationship
  - The most important relationship
  - A model for the child: In life-style, coping strategies, treatment adherence

(e.g. treatment and diet adherence of a diabetic teenager which depends on the intensity of family bonds)

Eiser C, et al. (2006) Acta Paediatr. 96: 963-968.



ELTE Faculty of Social Sciences web: tatkelte.hu email: titkarsag@tatk.elte.hu address: H-1117, Budapes

### Special aspects of using PRO measures for children

Questionnaire format

- Length
  - The younger the child, the shorter the questionnaire needs to be
- Appearance
  - Simple and clear-cut
  - · Can be read easily
  - Pictorial support and use of computers to make the instrument more attractive
- Help in response
  - The aim is self-report without any help
  - But, interviewer is needed below a certain age limit

ELTE Faculty of Social Sciences web:

web: tatk.elte.hu email: titkarsag@tatk.elte.hu

Matza L S, et al. (2004) Value Health, 7(1): 79-92.

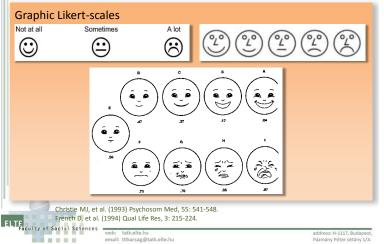
### Special aspects of using PRO measures for children

Questionnaire format

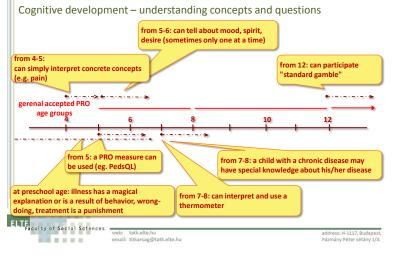
E.g. for age-specific wording in PedsQL Generic Measure v4.0

Items for ages 5-7 (an interviewer asks)	Items for ages 8-12
"Is it hard for you to walk?"	"It is hard for me to walk more than one block "
"Do you ever feel too tired to play?"	"I have low energy "
"Do you feel mad?"	"I feel angry "
"Can other kids do things that you cannot do "	"I cannot do things that other kids my age can do"
Faculty of Social Sciences web. talkelite.hu	address: H-1117, Bur

### Special aspects of using PRO measures for children



Special aspects of using PRO measures for children



### Special aspects of using PRO measures for children

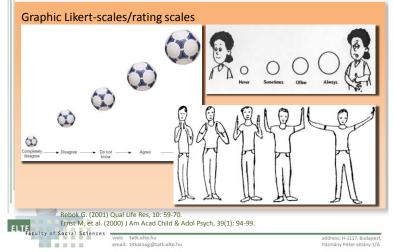
#### Questionnaire format

- Response options Likert-scale / Rating scales
  - 5-7-point Likert scale can be used from age 8
  - Young children tend to reduce to "yes/no" responses (choosing always two extreme options)
  - "Graphic Likert-scales" for ages 5-8



address: H-1117, Budapes Pázmány Péter sétány 1/A

### Special aspects of using PRO measures for children



### Special aspects of using PRO measures for children

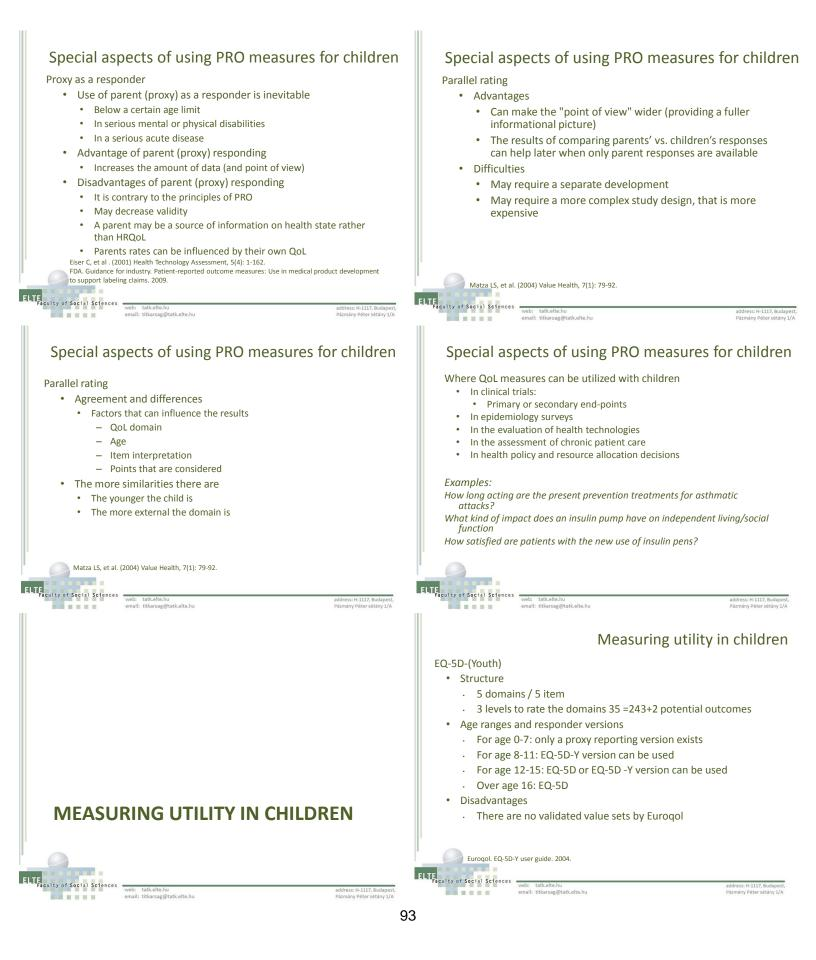
Proxy as a responder

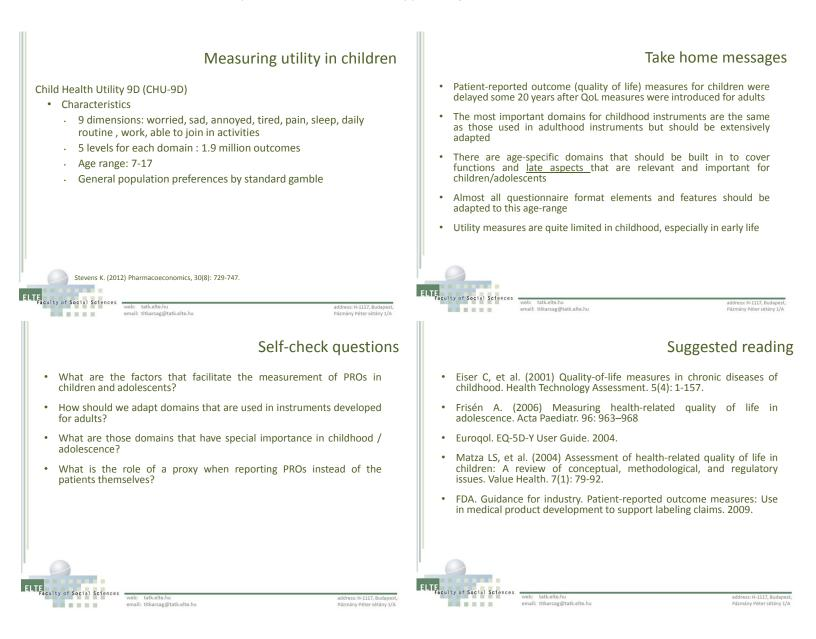
- Who can be a responder :
  - Primarily a mother or father
    - Mother much more often
    - Always the same person if the test is repeated
  - · Sometimes: Medical staff or teacher or other caregiver
- Main issue: To what extent is the parent rate valid?
  - The proxy cannot be a responder in some domains
  - E.g. pain, school performance, intimacy

Eiser C, et al . (2001) Health Technology Assessment, 5(4): 1-162. FDA. Guidance for industry. Patient-reported outcome measures: Use in medical product development to support labeling claims. 2009.

ELTE Faculty of Social Sciences web: tatk.elte.hu email: titkarsag@tatk.elte.hu

address: H-1117, Budapes Pázmány Péter sétány 1/A

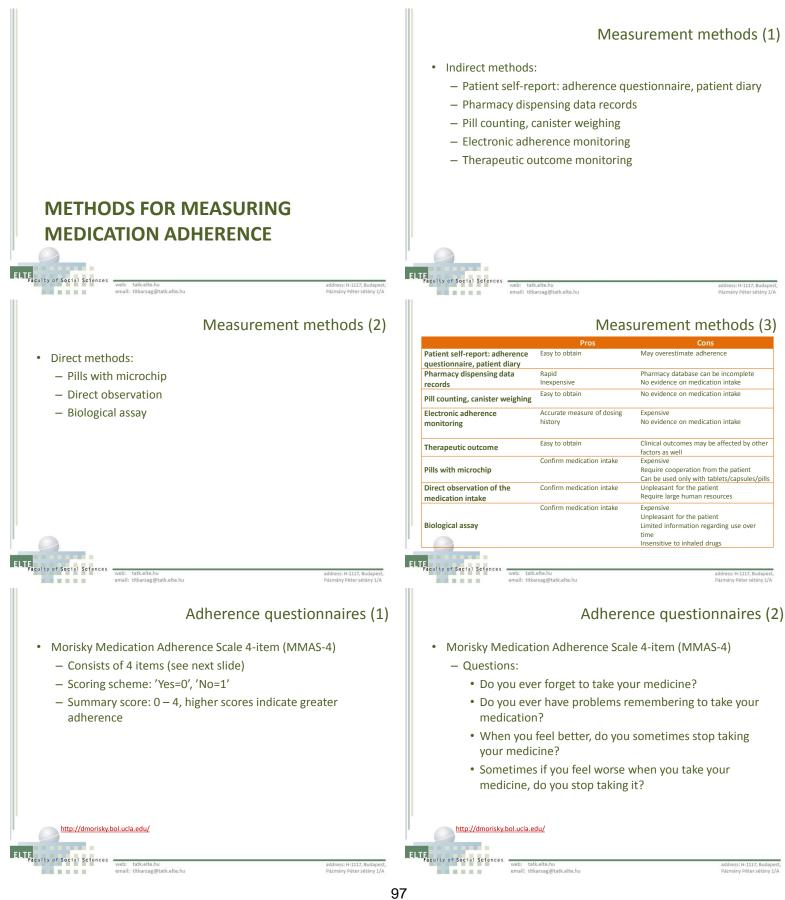


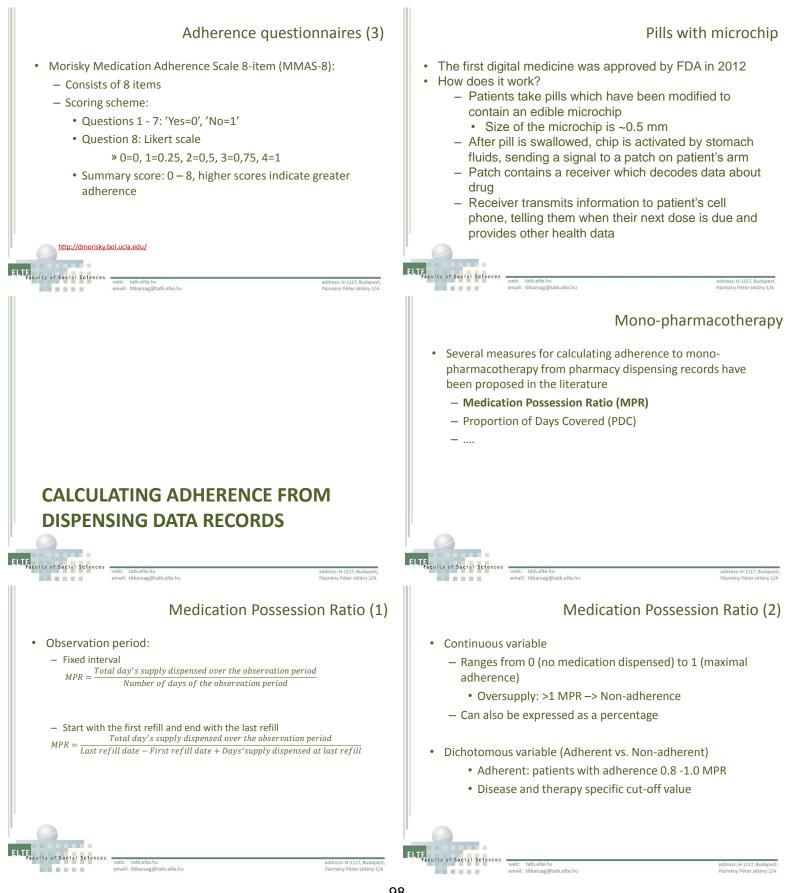


# 7.7. Patient adherence

	Learning objectives
Patient adherence	<ul> <li>Students should:</li> <li>Be familiar with the key definitions and measurement and calculation methods of adherence</li> <li>Be familiar with the determinants and consequences of non-adherence</li> <li>Be familiar with the key methods of integrating adherence in pharmacoeconomic evaluations</li> <li>Be familiar with adherence-enhancing interventions</li> </ul>
"Financed from the financial support ELTE won from the Higher Education Restructuring Fund of the Hungarian Government"	
ELTE Faculty of Social Sciences web: tatkelte.hu address: H-1117, Budapest, email: titkarsag@tatk.elte.hu Pazmány Péter sétány 1/A	Fiffaculty of Social Sciences web: tatkelte.hu address:H-1117, Budapest, email: titkarsag@tatk.elte.hu Pärmány Péter sétány I/A
Content	
<ul> <li>Terminology</li> <li>Methods for measuring and calculating adherence</li> <li>Prevalence of non-adherence</li> <li>Consequences of non-adherence</li> <li>Determinants of adherence</li> <li>Methods for integrating adherence in pharmacoeconomic evaluations</li> <li>Adherence-enhancing interventions</li> </ul>	TERMINOLOGY
ELTE Faculty of Social Sciences web: tatk.elte.hu email: titkarsag@tatk.elte.hu pizzmány Péter sétány 1/A	FLFF Faculty of Social Sciences web: tatk.elte.hu address: H-1117, Budapest, email: titkarsag@tatk.elte.hu Pázmány Péter sétány 1/A







### Medication Possession Ratio (3)

#### Example:

Refill date	Number of days in the interval	Drug A Quantity dispensed
01.09.2014		30
12.10.2014	42	30
20.11.2014	39	30

- Fixed interval: 01.09-20.11.2014 (91 days) MPR=(30+30+30)/91=0.99 (99%)
- Start with the first refill and end with the last refill MPR=(30+30+30)/((42+39)+30)=0.81 (81%)



Days' supply dispensed at last refill address: H-1117, Budapest Pázmány Péter sétány 1/A

### Calculating persistence (2)

- Permissible gap
  - Is reported as the maximum allowable period of the refill interval without discontinuation of the therapy
  - Should be defined in a disease and therapy specific way
    - Most evaluations use a 60 day permissible gap

ELTE Faculty of Social Sciences tatk.elte.hu titkarsag@tatk.elte.hu

Calculating persistence (4)

Refill date	Gaps in the interval	Drug A Quantity dispensed	Refill date	Gaps in the interval	Drug A Quantity dispensed
06.09.2014		30	15.09.2014		30
15.11.2014	-40=70-30	30	20.10.2014	-5=35-30	30
20.12.2014	-5=35-30	30	21.01.2015	-63=93-30	30
25.01.2015	-6=36-30	30			

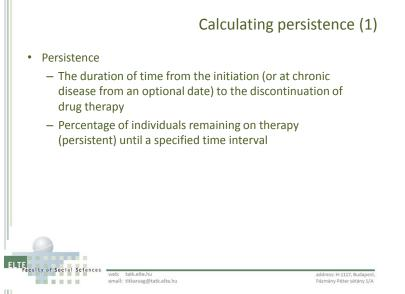
- Observation period: 01.09.2014 31.01.2015
  - Patients were persistent with the therapy:
  - Patient A: 06.09-31.01.2015 = 148 days

tatk.elte.hu titkarsag@tatk.elte.hu

Patient B: 15.09-19.10.2014 + 30 days = 65 days

ELTE Faculty of Social Sciences web: email:

address:	H-1117	7, Buda	pest,
Pázmány	Péter	sétány	1/A



### Calculating persistence (3)

#### Example:

Patient A			Patient B		
Refill date	Gaps in the interval	Drug A Quantity dispensed	Refill date	Gaps in the interval	Drug A Quantity dispensed
06.09.2014		30	15.09.2014		30
15.11.2014	-40=70-30	30	20.10.2014	-5=35-30	30
20.12.2014	-5=35-30	30	21.01.2015	-63=93-30	30
25.01.2015	-6=36-30	30			

- Permissible gap: 60 days
- Observation period: 01.09.2014 31.01.2015
- Persistent at the end of the observation period:
  - Patient A: YES: Patient B: NO

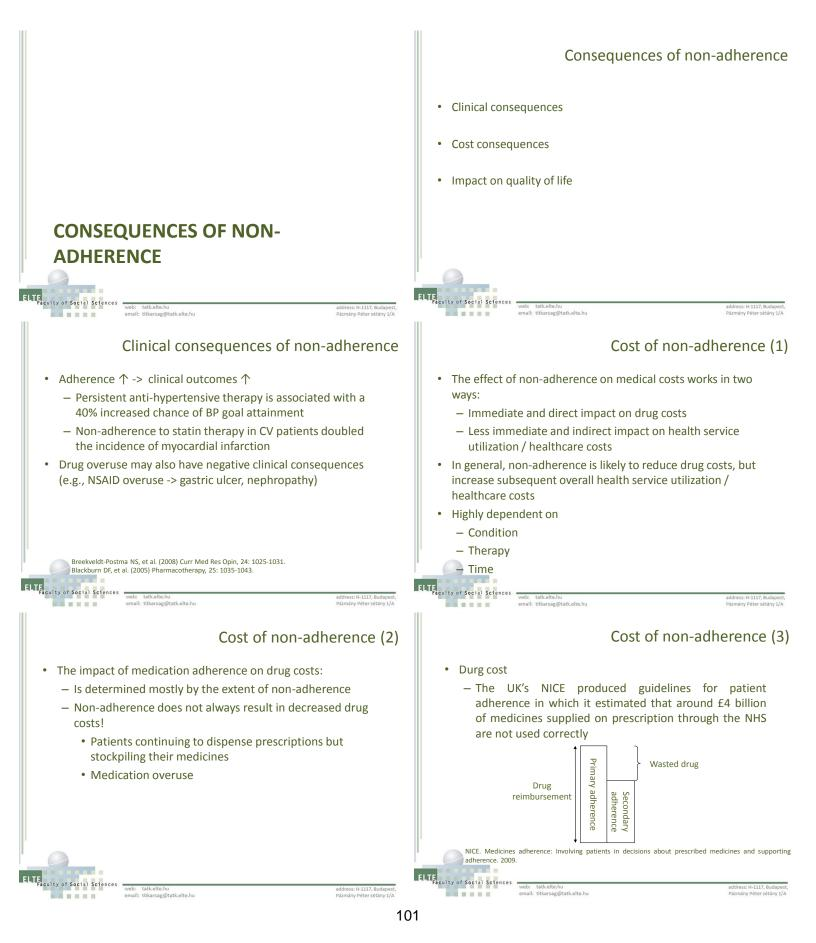
ELTE Faculty of Social Sciences web: tatk.elte.hu email: titkarsag@tatk.elte.hu .....


### Poly-pharmacotherapy

- · Methods developed for mono-pharmacotherapy tend to over/under-estimate adherence in patients with treatment regimens consisting of multiple medications
- Some new approaches have been developed in recent years to calculate adherence to poly-pharmacotherapy:
  - The multiple-Medications Prescribing Ratio (mMPrR), the multiple-Medications Possession Ratio (mMPR) and the Prescription and Medication Possession Graph (PMPG)
  - The daily polypharmacy possession ratio (DPPR)

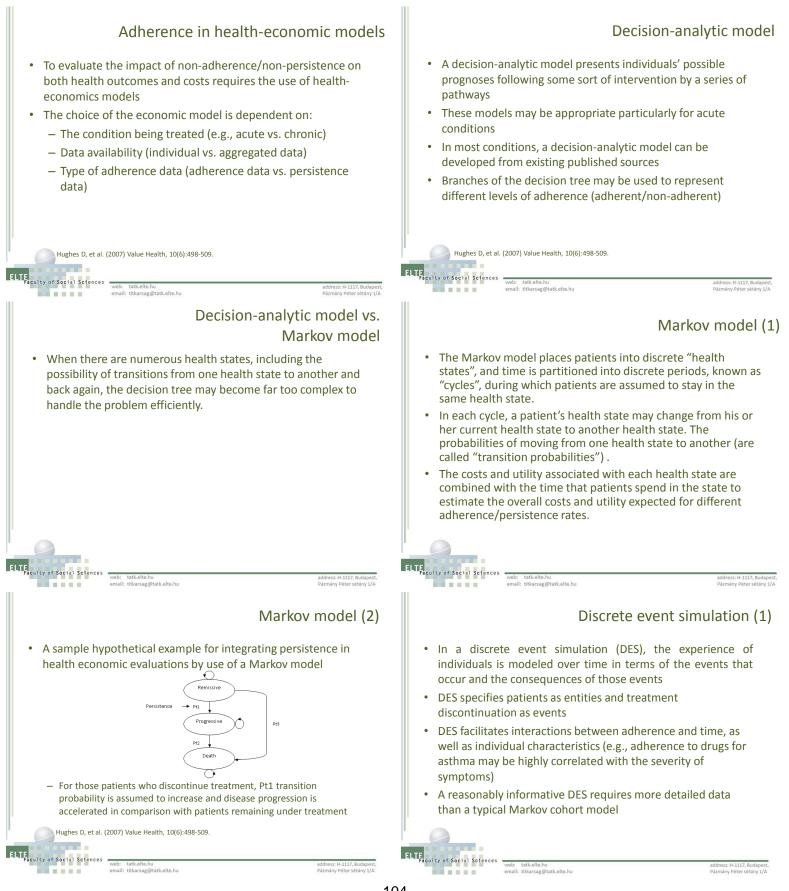
Ágh T, et al. A novel method for calculating medication adherence to poly-pharmacotherapy by linking general practice prescribing data and pharmacy dispensing records. ISPOR 18th Annual European Congress (Milan, Italy) Arnet I, et al. (2014) Int J Clin Pharm, 36(1):192-201. ELTE Faculty of Social Sciences email: titkarsag@tatk.elte.hu Pázmány Péter sétár

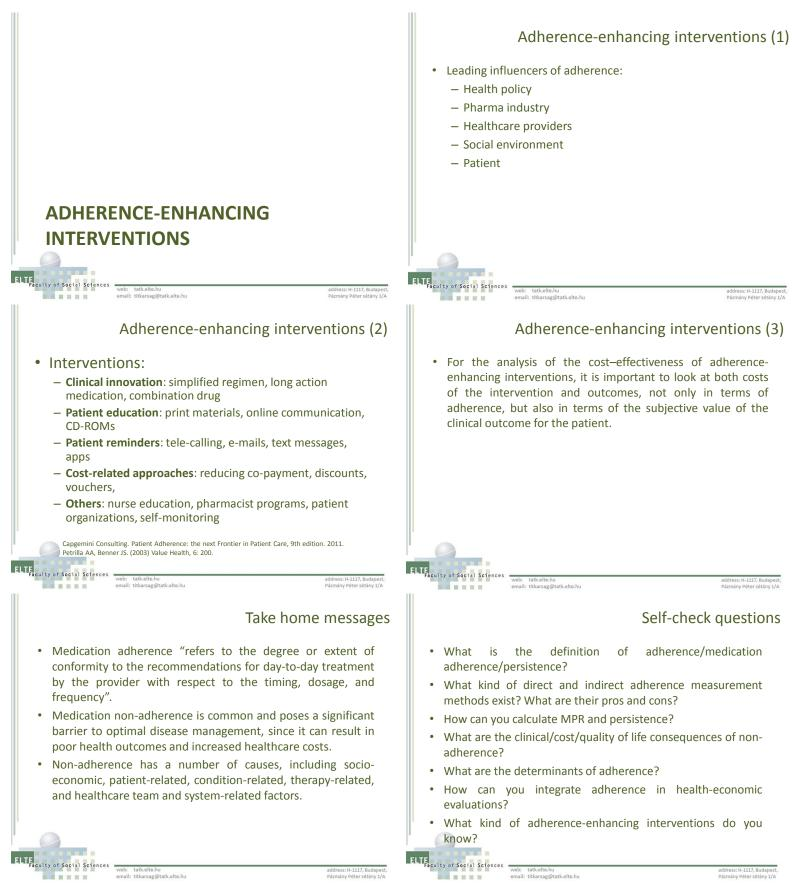
	RCTs vs. real-world studies
	<ul> <li>Efficacy  Effectiveness</li> <li>Non-adherence</li> </ul>
PREVALENCE OF NON-ADHERENCE	<ul> <li>In RCTs, conditions are highly controlled and the stringent follow-up protocol limits the occurrence of medication non-adherence; therefore non-adherence rates derived from RCTs do not reflect an objective picture on medication adherence</li> <li>Adherence to COPD medication         <ul> <li>RCTs: 70-90% / Real-world studies: 20-60%</li> </ul> </li> </ul>
ELTE Faculty of Social Sofences email: titk.elte.hu email: titkarsa@tatk.elte.hu Pizmiany Péter sétiany 1/A	Ágh T, Mészáros Á. In: Ong K-C, editor. Chronic Obstructive Pulmonary Disease - Current Concepts and Practice. InTech, 2012: 275-290.         ELTE: Faculty of Social Sciences web: tatkcelte.hu email: titkarsag@tatkcelte.hu       address: H-1117, Budapest, Patminy Péter sétiny JA
Unfilled prescriptions	Long-term therapies
<ul> <li>Kennedy et al.</li> <li>4.4% of patients failed to fill or refill 1 or more prescriptions (N=14,500)</li> <li>Failure-to-fill rates <ul> <li>Psychiatric conditions: 8.0%</li> <li>Arthritis: 5.2%</li> <li>Cardiovascular disease: 5.2%</li> <li>Emphysema, asthma, or chronic obstructive pulmonary disease: 6.6%</li> </ul> </li> </ul>	<ul> <li>WHO: adherence to long-term therapies averages only 50%</li> <li>Hypertension, dyslipidemia and diabetes</li> <li>Adherence: 67-76% / Persistence: 63%</li> <li>Asthma, COPD</li> <li>Adherence: 20-60% / Persistence: 7-16%</li> </ul>
Kennedy J, et al. (2008) J Manag Care Pharm, 14: 553–560.	Cramer JA, et al. (2008) Int J Clin Pract, 62: 76-87. World Health Organization. Adherence to long-term therapies: evidence for action. WHO, 2003. Agh T, Mészáros Á. In: Kian-Chung Ong. Chronic Obstructive Pulmonary Disease - Current Concepts and Practice. InTech, 2012: 275-290.
Fáculty of Social Sciences         address: H-1117, Budapest, email: titkarsag@tatk.elte.hu         address: H-1117, Budapest, Pázmány Péter sétány 1/A	Faculty of Social Sciences web: tatk-elte.hu address: H-1117, Budapest, email: titkarsag@tatk.elte.hu Pázmány Péter sétány 1/A
Short-term treatment	Cross-country differences
<ul> <li>Non-adherence to short-term treatment is also a significant problem</li> </ul>	There are cross-country differences in prevalence of non- adherence
<ul> <li>Kardas et al.</li> <li>Non-adherence to antibiotic regimens in 5 EU countries: 20.8%*</li> </ul>	CountryNon-adherence in patients with hypertension*Hungary70,3%
* MMAS-4; adherent = 4 scores	United Kingdom41,5%Poland57,6%Austria33,7%
ABC Project Team. Ascertaining barriers for compliance: policies for safe, effective and cost-effective use of medicines in Europe. 2012. ELITE culty of Social Sciences web: tatk.elte.hu	* MMAS-4; adherent = 4 scores ABC Project Team. Ascertaining barriers for compliance: policies for safe, effective and cost-effective use medicines in Europe. 2012. ELTE Faculty of Social Sciences web: tatkelte.hu email: titkarsa@tatk.elte.hu Parmány Péter sétány 1/A











### Suggested reading

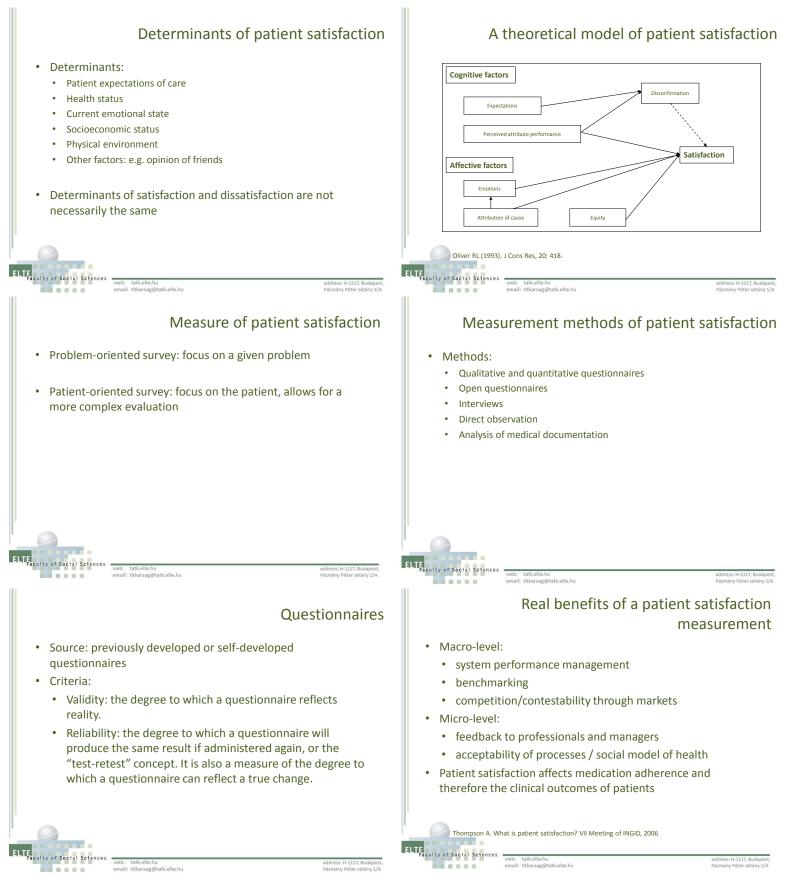
- World Health Organization. Adherence to long-term therapies: • evidence for action. WHO, 2003. (http://www.who.int/chp/knowledge/publications/adherence\_repo <u>rt/en/</u>)
- Cramer JA, et al. (2008) Medication compliance and persistence: • terminology and definitions. Value Health, 11(1): 44-47.
- Hughes D, et al. (2007) Methods for integrating medication • compliance and pesisitence in pharmacoeconomic evaluations. Value Health, 10(6): 498-509.
- Ascertaining barriers for compliance: policies for safe, effective and • cost-effective use of medicines in Europe. Final report. 2012. (http://abcproject.eu/img/ABC%20Final.pdf)



address: H-1117, Budapest Pázmány Péter sétány 1/A

# 7.8. Patient satisfaction

	<ul> <li>Learning objectives</li> <li>Student should:         <ul> <li>Be familiar with the definition of patient satisfaction</li> </ul> </li> </ul>
Patient satisfaction	<ul> <li>Be familiar with the measurement methods of patient satisfaction</li> </ul>
"Financed from the financial support ELTE won from the Higher Education Restructuring Fund of the Hungarian Government"	9
FLTE Faculty of Social Sciences web: tatk.elte.hu address: H-1117, Budapest, email: titkarsag@tatk.elte.hu Pazmány Péter sétány 1/A	ELTE Faculty of Social Sciences web: tatk-elte.hu address: H-1117, Budapest, email: titkarsag@tatk.elte.hu Pázmány Péter sétány 1/A
Content	What is patient satisfaction?
<ul> <li>Definition</li> <li>Methods for measuring patient satisfaction</li> <li>Benefits of patient satisfaction measurement</li> </ul>	<ul> <li>Patient satisfaction is a measure of the extent to which a patient is content with the healthcare which they received from their healthcare provider</li> </ul>
	Patient satisfaction is one of the most important quality     assessment tools
	<ul> <li>Patient satisfaction is multifaceted and a very challenging outcome to define</li> </ul>
ELTF Faculty of Social Sciences web: tatkelte.hu email: titkarsag@tatkelte.hu email: titkarsag@tatkelte.hu	ELTF Faculty of Social Sciences web: tatkelte.hu address:H-1117, Budapert, email: titkarsag@tatkelte.hu Päzmäny Péter sélany 1/A



### Take home messages · Patient satisfaction is a measure of the extent to which a patient is content with the healthcare which they received from their healthcare provider · Patient satisfaction can be measured with qualitative and quantitative questionnaires, open questionnaires, interviews, direct observation, and an analysis of medical documentation ELTE Faculty of Social Sciences ELTE Faculty of Social Sciences address: H-1117, Budapes Pázmány Péter sétány 1/A Suggested reading • Oliver RL (1993) Cognitive, affective, and attribute bases of the satisfaction response. J Cons Res, 20: 418. Farley H, et al. (2014) Patient satisfaction surveys and quality • of care: an information paper. Ann Emerg Med, 64: 351-7.

### Self-check questions

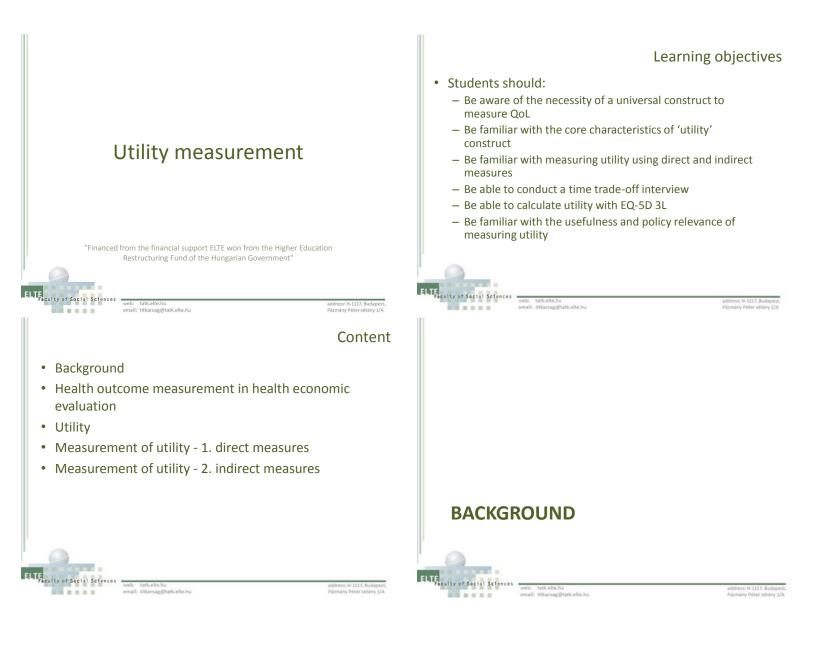
- What is patient satisfaction?
- What are the determinants of patient satisfaction?
- · How can you measure patient satisfaction?
- What are the benefits of measuring patient satisfaction?

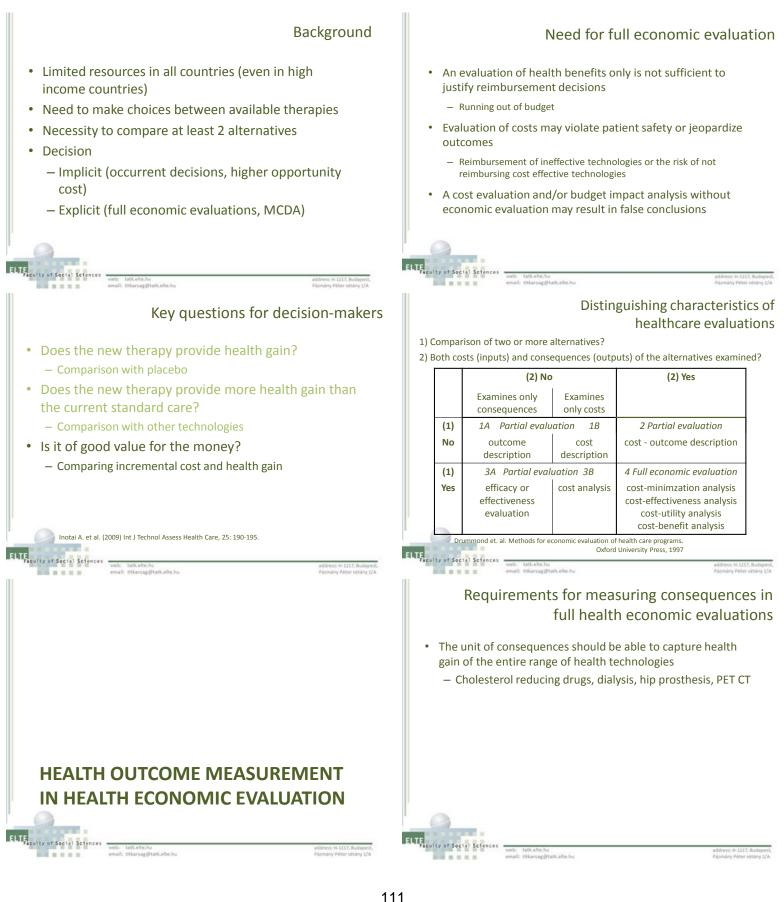
tatk.elte.hu titkarsag@tatk.elte.hu

titkarsag@tatk.elte.hu

### 8. Applicability of PROs in economic evaluation

### 8.1. Utility measurement





### Natural units as health outcomes

#### Natural units

- Hgmm blood pressure reduction
- mmol/L cholesterol reduction
- disease (ulcer) free days
- symptom free days
- avoided amputation
- life years gained

ulty of Social Scien

How to interpret and compare the clinical benefits of health technologies?

- 50% reduction of epilepsy attacks
- 50% reduction of tumor size •
- 15% improvement in lung functions
- 4 points improvement in ADAS-Cog score •
- 20% less patients need symptomatic therapy
- 2 points improvement in the 10-point pain VAS scale

#### Which outcome is more important?



CL YC	100		
FILTE Faculty of	Sectal	Sciences	-

#### Full economic evaluation

Type of analysis	Abbr.	Unit of inputs (costs)	Unit of outputs (consequences)
cost minimization	CMA	money	identical
cost effectiveness	CEA	money	natural unit (e.g. Hgmm, life years)
cost-utility	CUA	money	quality adjusted life years (e.g. QALY)
cost-benefit	CBA	money money	

Drummond et, al. Methods for economic evaluation of health care programs Oxford University Press, 1997 . ulty of Social Sciences

Type of analysis	Abbr.	Unit of inputs (costs)	Unit of outputs (consequences)
cost- minimization	СМА	money	identical
Cost effectiveness	CEA	money	natural unit (e.g. Hgmm, life years)



el che hi

### Requirements for measuring consequences in full health economic evaluations

- The unit of consequences should be able to capture health gain of the entire range of health technologies
  - Cholesterol reducing drugs, dialysis, hip prosthesis, PET CT
- The unit of consequences should be able to compare different health technologies (comparability)
  - (reduction of blood pressure in Hgmm, higher resolution of imaging diagnostics)

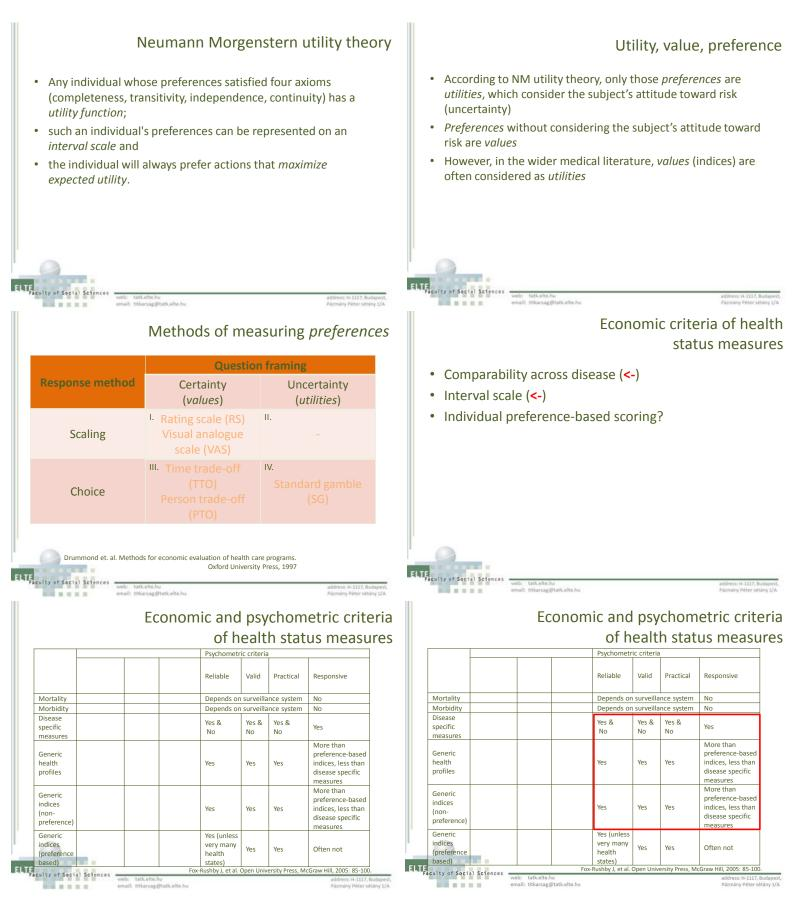
ulty of Socia

### Economic background of utility

- Utility, or usefulness, is the ability of something to satisfy needs or wants
- It represents satisfaction experienced by the consumer of a good. Not coincidentally, a good is something that satisfies human wants and provides utility, so satisfying needs improves utility
- Evolution of utility theories
  - Cardinal utility under certainty
  - Ordinal utility under certainty
  - Preference
  - Ordinal utility under uncertainty
  - Neumann-Morgenstern:
    - Cardinal utility (interval scale), under uncertainty
  - Utility theories can be differentiated according to
  - Handling uncertainty
  - Scale of measurement (ordinal/cardinal)

ulty of Social Sciences

### Full economic evaluation



113

# Economic and psychometric criteria of health status measures

	Economic crit	eria		Psychometric criteria			
	Compara- bility across disease	Interval scale	Individual preference -based scoring?	Reliable	Valid	Practical	Responsive
Mortality	Yes	Yes	No	Depends on	surveilla	nce system	No
Morbidity	No	No	No	Depends on	surveilla	nce system	No
Disease specific measures	No	Yes & No	No	Yes & No	Yes & No	Yes & No	Yes
Generic health profiles	Yes	No	No	Yes	Yes	Yes	More than preference-based indices, less than disease specific measures
Generic indices (non- preference)	Yes	No	No	Yes	Yes	Yes	More than preference-based indices, less than disease specific measures
Generic indices (preference based)	Yes	Yes	Yes	Yes (unless very many health states)	Yes	Yes	Often not

Faculty uf Social Sciences web: tatkehe.hu email: titkarsag@tatkehe.hu

## Economic and psychometric criteria of health status measures

	Compara- bility across disease	Interval scale	Individual preference -based scoring?	Reliable	Valid	Practical	Responsive
Mortality	Yes	Yes	No	Depends on	surveilla	ince system	No
Morbidity	No	No	No	Depends on	surveilla	ince system	No
Disease specific measures	No	Yes & No	No	Yes & No	Yes & No	Yes & No	Yes
Generic health profiles	Yes	No	No	Yes	Yes	Yes	More than preference-based indices, less than disease specific measures
Generic indices (non- preference)	Yes	No	No	Yes	Yes	Yes	More than preference-based indices, less than disease specific measures
Generic indices (preference based)	Yes	Yes	Yes	Yes (unless very many health states)	Yes	Yes	Often not

email: titkarsag@tatk.e

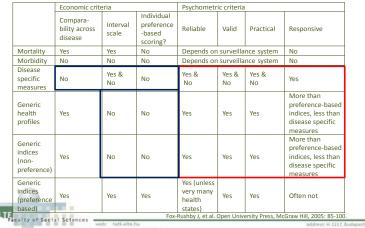
Methods for valuing health states

- Expert opinion/expert panel
  - PROs: cheap and feasible
  - CONs: experts have different perspectives as (potential) patients
- Existing literature
  - PROs: expanding number of published data
  - Is the population of the identified paper comparable to the population to be valued (e.g. age, disease severity etc.)?
  - Was the measure and methodology applied in the paper accurate (e.g. validated)?
- Measuring
  - PROs: most accurate
  - CONs: resource intensive

ELTE Faculty of Social Sciences web: tatkelte.hu

Pázmány Péter sétány 1/A

### Economic and psychometric criteria of health status measures



All NY BAR B B B web. tatkehts.hu address H.117, fodspert. mail: B m email: Dikarsag@tatkehts.hu Pásmány Péter sétány 1/A

# Trade off: economic vs. psychometric criteria

- Specific measures: favorable psychometric attributes with limited comparability (<-)</li>
- Survival: favorable economic attributes without considering quality of life vs. a holistic approach in healthcare (<-)
  - Considering only life expectancy would mean: living 1 year in perfect health = living 1 year in a coma
- Preference-based generic index type measures: favorable economic attributes (<-) with psychometric limitations

ELTER Social Sciences web.

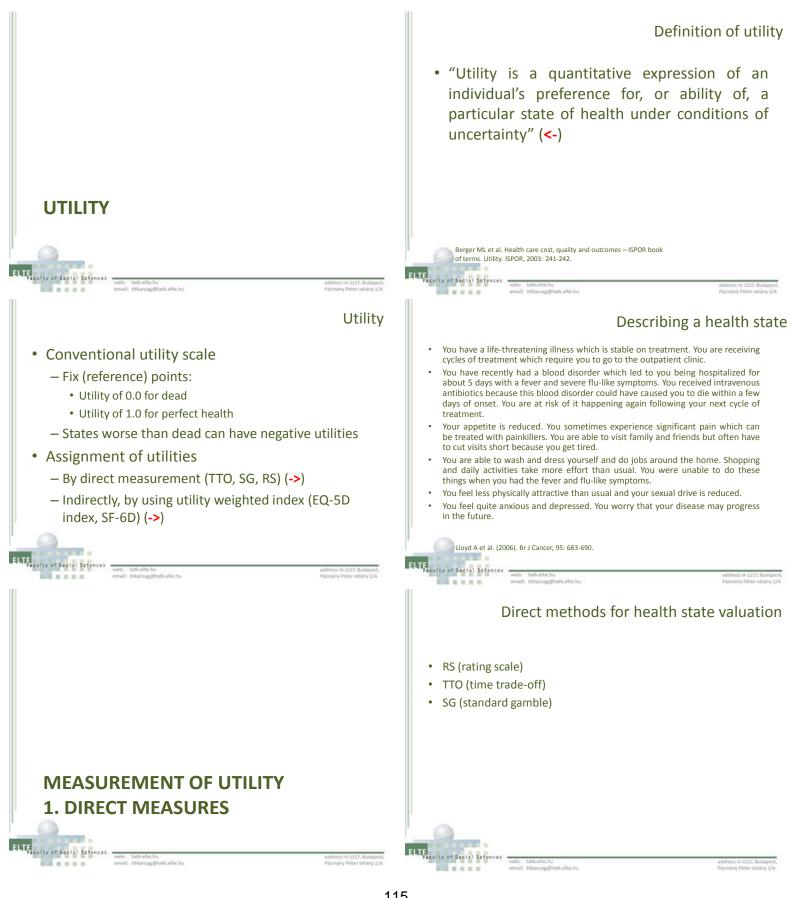
address: H-1117, Budapes Pázmány Péter sétány 1/J


### Collective priority-setting

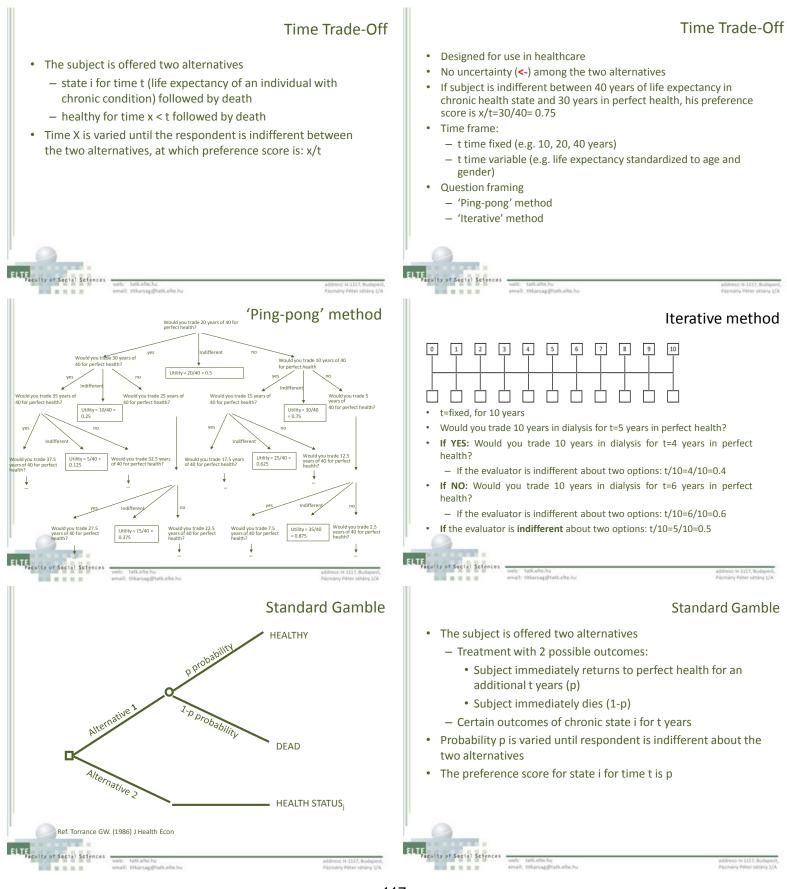
- To systematically compare the benefits of different kinds of healthcare techniques
- An extremely versatile benefit measure with interval scale measurement properties to compare the size of differences in levels of benefit between treatments
- Any measure which fails to fulfill these criteria is inadequate in principle as an aid to priority-setting

ELTE Faculty of Sector Sefences web: tatkehe.hu email: Utkarsag@tatkehe.hu

address: H-1117, Budapest, Pázmány Péter sétány 1/A







### Standard Gamble

- One of the alternatives includes uncertainty (<-) (p probability)
- 25% risk of mortality (1-p)
- p=75%
- Preference score for health state i is 0.75
- To illustrate p for respondent: a probability wheel with gyroscope
- Possible outcomes indicated with different colors
- Perfect health: light gray
- Immediate death: dark gray
- Sector of the circle corresponds with p value and it's size can be changed according to the preference of the respondent

FLTF

### Utility, value, preference

- Many people use 'utility', 'value', 'preference' interchangeably
- Preference: umbrella term for the overall concept
- Value: derived from a question framed under certainty (<-) by comparing 2 outcomes where you need to choose between them or scale them (RS/VAS,TTO)
- Utility: derived from a question framed under uncertainty (<-) by comparing 2 outcomes where at least one contained uncertainty i.e. probability to capture subject's risk attitude (SG)

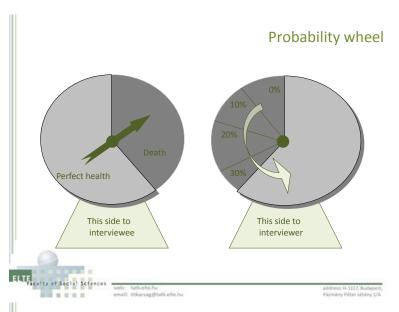
ELTE

Comparing direct health state valuation measures

- RS does not involve decision situation with potential health loss (e.g. trading-off life expectancy or risking immediate death)
- Many consider SG as the gold standard because of how it handles uncertainty (<-)</li>
- SG provides higher preference scores compared to TTO for the same health state in the same subjects:
  - For subjects who are risk avoidant (risk of immediate death – SG will overestimate the preference score
  - For subjects who have positive time preferences (less value attributed for lifetime just before death – TTO will underestimate the preference score)

ELTF sculty of Social Sciences web: tatkelm.hu email: Otkarsag@tatk.ehe.hu

```
Pázmány Péter sétány 1/A
```



### Categoring methods of measuring preferences

	Question framing				
Response method	Certainty (values)	Uncertainty (utilities)			
Scaling	<sup>I.</sup> Rating scale (RS) Visual analogue scale (VAS)	II. -			
Choice	III. Time trade-off (TTO) Person trade-off (PTO)	<sup>IV.</sup> Standard gamble (SG)			

Drummond et. al. Methods for economic evaluation of health care programs. Oxford University Press, 1997

FLTF


f III web: tatkelte.hu email: titkarsag@tatkel

Pázmány Péter sétány 1/

### MEASUREMENT OF UTILITY 2. INDIRECT MEASURES

ELTE sculty of Social Sciences web: tatk.ehe.hu email: thtarsag@tatk.ehe

address: H-1117, Budapest Pázmány Péter sétány 1/A



MOBILITY		
I have no problems in walking about		EQ-5D 5L
I have slight problems in walking about		
I have moderate problems in walking about		
I have severe problems in walking about		
I am unable to walk about	•	
SELF-CARE		
I have no problems washing or dressing myself	•	
I have slight problems washing or dressing myself		
I have moderate problems washing or dressing myself		
I have severe problems washing or dressing myself		
I am unable to wash or dress myself		
USUAL ACTIVITIES (e.g. work, study, housework, family or leisure activities)		
I have no problems doing my usual activities		
I have slight problems doing my usual activities		
I have moderate problems doing my usual activities		
I have severe problems doing my usual activities		
I am unable to do my usual activities		
PAIN / DISCOMEODT		
	-	
	-	
	_	
I have extreme pain or discomfort		
ANXIETY / DEPRESSION		EuroQoL © EuroQol Group.
I am not anxious or depressed		EQ-5D <sup>™</sup> is a trade mark of the
I am slightly anxious or depressed		EuroQol Group
I am moderately anxious or depressed		
I am severely anxious or depressed		
I am extremely anxious or depressed		address: H-1117, Bodapest,
	Insee no problems in walking about     Insee sight problems in walking about     Insee sight problems in walking about     Insee some problems in walking about     Insee no problems walking or dressing myself     Insee sight problems walking or dressing myself     Insee sight problems walking or dressing myself     Insee some problems doing my usual activities     Inave solate or disconfrot     Inave solate prior disconfrot     Inave solates pain or disconf	

#### Considering only one dimension

HUI2 - scoring

Level	Sensation	Mobility	Emotion	Cognition	Self-Care	Pain	Fertility
1	1	1	1	1	1	1	1
2	0.87	0.92	0.86	0.86	0.85	0.95	0.75
3	0.65	0.61	0.6	0.66	0.55	0.75	0
4	0	0.34	0.37	0	0	0.42	
5		0	0			0	

#### Considering multiple dimensions at the same time

Sensation	Mobility	Emotion	Cognition	Self-Care	Pain	Fertility
x1 b1	x2 b2	x3 b3	x4 b4	x5 b5	x6 b6	x7 b7
1 1.00	1 1.00	1 1.00	1 1.00	1 1.00	1 1.00	1 1.00
2 0.95	2 0.97	2 0.93	2 0.95	2 0.97	2 0.97	2 0.97
3 0.86	3 0.84	3 0.81	3 0.88	3 0.91	3 0.85	3 0.88
4 0.61	4 0.73	4 0.70	4 0.65	4 0.80	4 0.64	
	5 0.58	5 0.53			5 0.38	

u\* = 1.06 (b1 \* b2 \* b3 \* b4 \* b5 \* b6 \* b7) - 0.06

Torrance et al. (1996) Med Care, 34: 702-722

culty of Social Sciences Otaticelte ha

### Whom should we ask about the relative utility of each health status?

- Patients?
  - X Overrate health state
  - X Overrate value of therapy
  - Familiar with the health state
- Medical professionals (e.g. physicians)?
  - − ✓ Familiar with the health state
  - X Familiar with potential outcomes underrate health state
  - X Overrate the value of their own profession
- General population?
  - X Unfamiliar with the health state
  - ✓ Sustainers of the healthcare system (taxpayers)

Potential future users of health technology

itkarcazilitatk elte bi

### FLTF



- HUI3
  - 972 000 health states
  - 8 dimensions
  - 5 or 6 levels

FLTE Faculty of Sectal Scient

FITE

HUI3 - scoring

l	Considering only one dimension									
	Level	Vision	Hearing	Speech	Ambulation	Dexterity	Emotion	Cognition	Pain	
	1	1	1	1	1	1	1	1	1	
	2	0.95	0.86	0.82	0.83	0.88	0.91	0.86	0.92	
	3	0.73	0.71	0.67	0.67	0.73	0.73	0.92	0.77	
	4	0.59	0.48	0.41	0.36	0.45	0.33	0.7	0.48	
	5	0.38	0.32	0	0.16	0.2	0	0.32	0	
	6	0	0		0	0		0		

Considering multiple dimensions at the same time

	0 1						
Vision	Hearing	Speech	Ambulation	Dexterity	Emotion	Cognition	Pain
x1 b1	x2 b2	x3 b3	x4 b4	x5 b5	x6 b6	x7 b7	x8 b8
1 1.00	1 1.00	1 1.00	1 1.00	1 1.00	1 1.00	1 1.00	1 1.00
2 0.98	2 0.95	2 0.94	2 0.93	2 0.95	2 0.95	2 0.92	2 0.96
3 0.89	3 0.89	3 0.89	3 0.86	3 0.88	3 0.85	3 0.95	3 0.90
4 0.84	4 0.80	4 0.81	4 0.73	4 0.76	4 0.64	4 0.83	4 0.77
5 0.75	5 0.74	5 0.68	5 0.65	5 0.65	5 0.46	5 0.60	5 0.55
6 0.61	6 0.61		6 0.58	6 0.56		6 0.42	

u\* = 1.371 (b1 \* b2 \* b3 \* b4 \* b5 \* b6 \* b7 \* b8) - 0.371

Utility(21121213) = 1.371 (0.98 \* 1.00 \* 1.00 \* 0.93 \* 1.00 \* 0.95 \* 1.00 \* 0.90) - 0.371 = 0.70

Furlong W. et al. CHEPA WP#98-11. App B

Faculty of Social Sciences		
	web: tatkielte.hu	address: H-1117, Buda
	email: titkarsag@tatk.elte.hu	Pázmány Péter sétány

#### Mapping

- Generic QoL measures are not sensitive enough to detect small differences (<-)
- Specific measures are very often not validated for utility measurement, consequently their capacity to be used in healthcare decision-making is limited
- Many studies apply specific measures
  - PRO: more favorable psychometric characteristics (<-) (suggested by EMA)</li> guidance
  - CON: unable to capture utility
- Let's map the specific measure to utility scale
- One cross-sectional study
  - Specific measure (not suitable for measuring utility)
  - A further generic measure (suitable for measuring utility)
  - Regression model

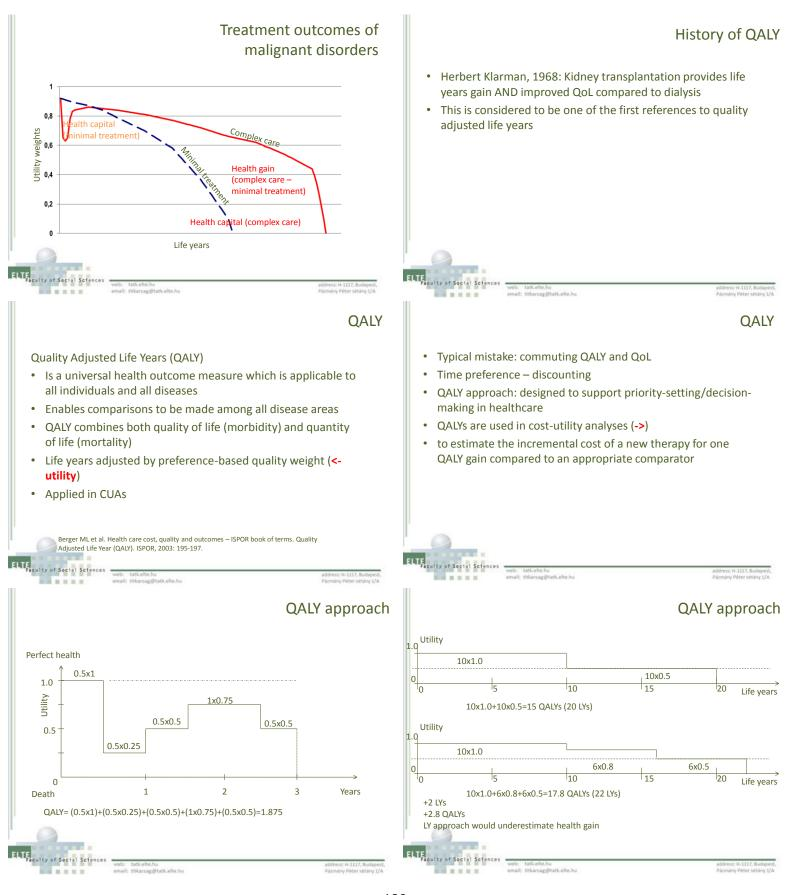


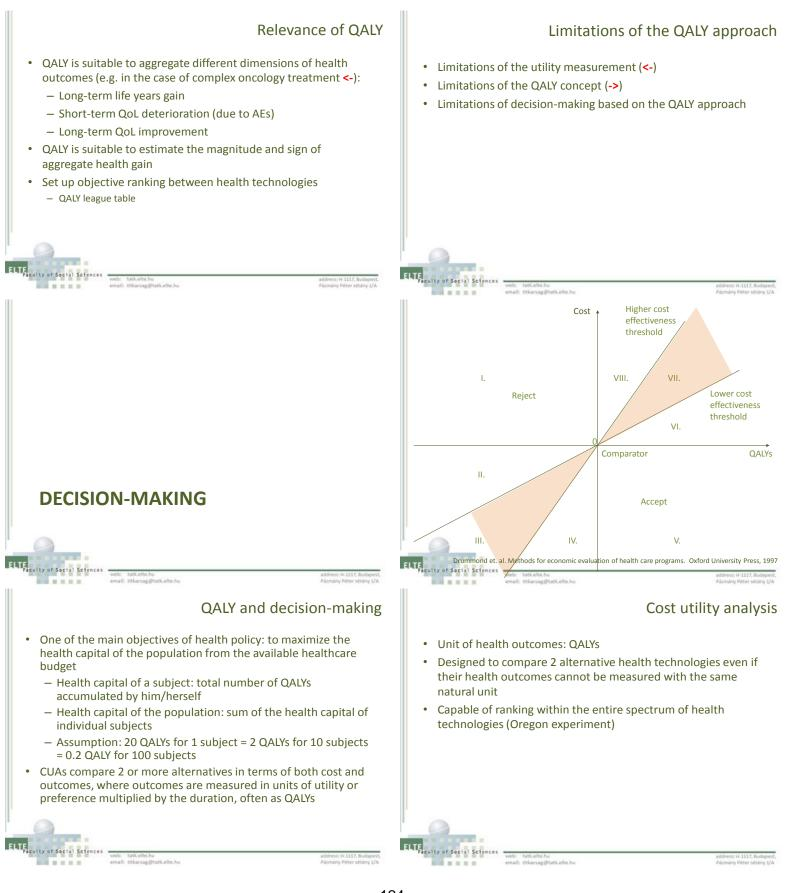
### HUI 2, HUI 3



## 8.2. QALY approach

	Learning objectives
QALY approach	<ul> <li>Students should:</li> <li>Be able to describe the necessity of a universal measure to estimate health gain</li> <li>Be able to introduce the key features of the QALY concept</li> <li>Be familar with a cost-utility analysis</li> <li>Be aware of the criticisms concerning QALY</li> </ul>
"Financed from the financial support ELTE won from the Higher Education Restructuring Fund of the Hungarian Government"	ELLE address H. LLT, Budgest,
enail. Usariagetatetteilu	email: 10Karsag@tatk.ehe.hu Pāzmāny Pētersētāny 1/A
<ul> <li>Concept of the QALY</li> <li>Decision-making</li> </ul>	
	CONCEPT OF THE QALY
ELTFraculty of Social Sciences web: Latkahle.hu email: Dikarsag@fatk.elte.hu email: Dikarsag@fatk.elte.hu	ELTFracelty of Sector Sciences web: tatkehe.hu email: titlarsag@tatkebe.hu Pacmany Péter setany 3/A





## Will decision-making in healthcare by applying the QALY concept be more transparent?

• YES, but

culty of Social Science

- Not necessarily more rational methodological concerns
   (->)
- Not necessarily more fair the concept privileges some groups over others
- Not necessarily cheaper measuring QoL costs money

### Self-check questions

- Why the development and the use of QALY was necessary?
- What is the policy relevance of QALY in informing healthcare decision-making?
- What are the criticisms concerning the application of QALY?

#### Take home messages

- QALY is a universal construct to measure health gain in the whole spectrum of health technologies
- Policy relevance: QALYs are applied as a health outcome measure to capture both quality and quantity of life in costutility analysis to inform paying decision-makers in healthcare
- QALY is suitable for aggregating different dimensions of health outcomes
- QALYs may be used to set up objective rankings between health technologies
- A wide range of critiques exist in the literature about the application of QALY

SLTF, calty of Section Setences web. tatk.ehe.hu address H-1127 email: titkarsag@tatk.ehe.hu PäsmänyPéter

### Suggested reading

- Berger ML, Bingefors K, Hedblom EC, Pashos CL, Torrance GW. Health care cost, quality and outcomes – ISPOR book of terms. ISPOR, USA, 2003
- Drummond MF, O'Brien BJ, Stoddart LG, Torrance GW. Cost utility analysis. Methods for economic evaluation of health care programs. 2nd edn. Oxford University Press, New York, 1997

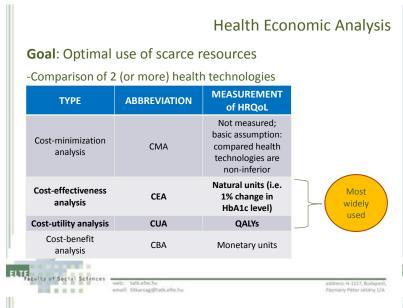


I II II web: tatk.elte.hu email: titkarsag@tatk.e address: H-1117, Bodapes Dármána Dátar sátána 1/ ELTERCUITY of Social Sciences web: tatk.ehe.hu email: titkarsag/bb

address: H-1117, Budapest, Pasminy Péter sétány 1/A

## 8.3. The transferability of the QALY

	Learning objectives
The transferability of the QALY	<ul> <li>Students should:</li> <li>Be aware of the principles of transferability of health gain within different countries</li> <li>Be aware of the heterogeneity of health state valuation methods</li> <li>Be aware of the development of EQ-5D 3L value sets</li> <li>Be aware of the valuation of EQ-5D Health States based on the MVH protocol</li> <li>Be aware of the classification of EQ-5D 3L health states</li> </ul>
"Financed from the financial support ELTE won from the Higher Education Restructuring Fund of the Hungarian Government"	ELTF Faculty of Social Sciences address Halls, Bodapert, and Disarage (Plant, etc. bu) Plandary Peter skizer y/A
email: titkarsag@tatk.elte.hu PAzmány Péter sétány 1/A Contents	
<ul> <li>Introduction</li> <li>Transferability of EQ-5D</li> <li>Implementation</li> </ul>	
	INTRODUCTION
ELTFacelty of Sector Sector address H-1117, Budapert, email: Stikarsag@tatkelhe.hu email: Stikarsag@tatkelhe.hu Parmány J/A	ELLEF sculty of Sector Sector Sector web: Latkalin.hu address H-117, Bodspert, email: Dikarsag@fatk.elhs.hu Pāsmāny Pēter sētāny JA



### Measuring Health Gains

- **HE analysis** → An indicator is necessary which measures HRQoL by a single index number
- Cost-utility analysis (CUA) → Measures health gains in QALYs

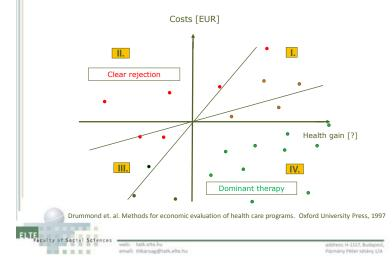
»

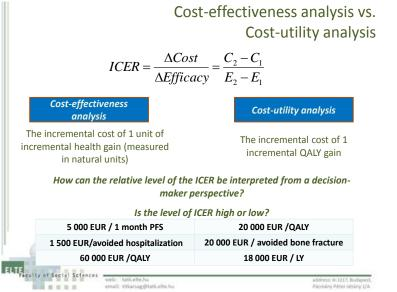
ELTE

• QALY  $\rightarrow$  Calculated from utility values (but is QALY really a "common denominator"?)

Measurement of HRQoL: – Several questions:	Bombardier et al. 1982	Needs walking stick when walking	Needs supervision when walking	Needs two assistants for moving
<ul> <li>Who's preferences are measured?</li> <li>Which measurement method/instrument is used?</li> </ul>	Standard Gamble	0.85	0.64	0.38
	Time Trade- Off	0.78	0.41	0.11
When are the preferences measured?	Rating Scale Nord E et al. Va	0.65 alue in Health 2	0.29 009;12:S10-5	0.08
Where are the preferences     measured?	Different u	· · · · · · · · · · · · · · · · · · ·	can belong t state!!	o the same
web: tatk.elte.hu email: titkarsagi/tatk.elte.hu				freut: H-1117, Budapest, mány Péter sétány 1/A

The assessment of cost effectiveness





### Lack of standardization - consequences

Measure	A: Walking with stick, mild pain, unable to work values	B: Difficulties in leaving home, discomfort, able to do some work values	Difference
EQ-5D (UK TTO)	0.45	0.8	0.35
HUI 2	0.7	0.92	0.22
15-D	0.86	0.92	0.06



web: tatkette.hu email: titkarsag@tatkehe.hu Pázmány Péter sétány 1,

## The standardization of HRQoL measurement in HE analyses

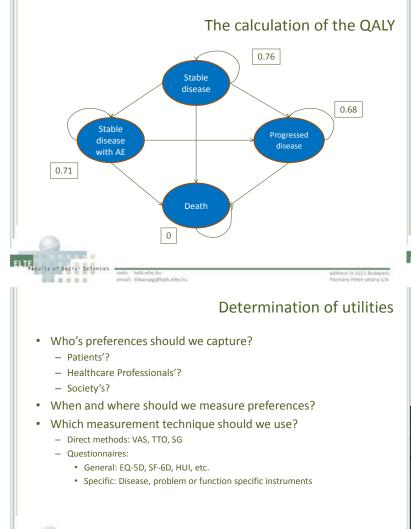
- There are various HRQoL measures
- There is no "best" HRQoL measurement method (all methods have pros and cons)
- HrQoL measurement in HE analyses should be standardized

Unit of Health gain/outcome	QALY
HRQoL measuring instrument	EQ-5D
Valuation method	ТТО
Source of utility preference	Society (UK EQ-5D value set, sample size: 3 395)
NICE – Guide to the methods of technology	appraisal

email: tikarsagijta

Pázmány Péter sétány 1/A

ELTE



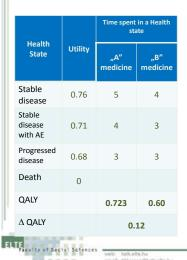
culty of Social Sciences			
a a a a a	web: tatkelte.hu email: titkarsag@tatkelte.hu		

ELTE

### Utility determination and Health Economic Guidelines

	Recommended determination of utility values used in HE analyses		
England, Wales	EQ-5D		
Austria	Not specified		
<b>Baltic countries</b>	EQ-5D, HUI		
Belgium	EQ-5D, SF-36,TTO, SG		
Denmark	TTO, SG		
Finland	Not specified		
France	QWB, HUI, EuroQol		
Netherland	SG, TTO, VAS		
Ireland	Base case: EQ-5D or SF-6D, is some cases direct methods are permitted as well: TTO SG		
Poland	Indirect methods, EQ-5D		
Hungary	EQ-5D, HUI, QWB, RS, TTO, SG		
Germany	Not specified		
Norway	General HrQoL instruments (pl.: EQ-5D, SF-6D)		
Italy	TTO, SG		
Portugal	Not specified		
Scotland	EQ-5D		
Spain	Direct and indirect methods		
Sweden	Direct (SG, TTO) and indirect methods (EQ-5D)		
Slovakia	TTO, SG		
luszti Z et al. (2012) Va	alue in Health, 15: A318-A319.		

1 2 et al. (2012) email: titkarsag@tatkelte.hu



#### The calculation of the QALY

**QALY** = Utility value of a certain health state multiplied by years spent in a certain health state

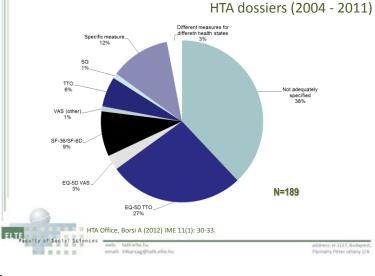
	Therapy				
	"A"medicine		"B"medicine		
Month	Health State	Utility	Health State	Utility	
1	Stable disease	0.76/12	Stable disease	0.76/12	
2	Stable disease	0.76/12	Stable disease	0.76/12	
3	Stable disease	0.76/12	Stable disease	0.76/12	
4	Stable disease	0.76/12	Stable disease	0.76/12	
5	Stable disease	0.76/12	Stable disease with AE	0.71/12	
6	Stable disease with AE	0.71/12	Stable disease with AE	0.71/12	
7	Stable disease with AE	0.71/12	Stable disease with AE	0.71/12	
8	Stable disease with AE	0.71/12	Progressed disease	0.68/12	
9	Stable disease with AE	0.71/12	Progressed disease	0.68/12	
10	Progressed disease	0.68/12	Progressed disease	0.68/12	
11	Progressed disease	0.68/12	Death	0	
12	Progressed disease	0.68/12	Death	0	
13	Death	0	Death	0	
TAL QALYS		0.723		0.6	

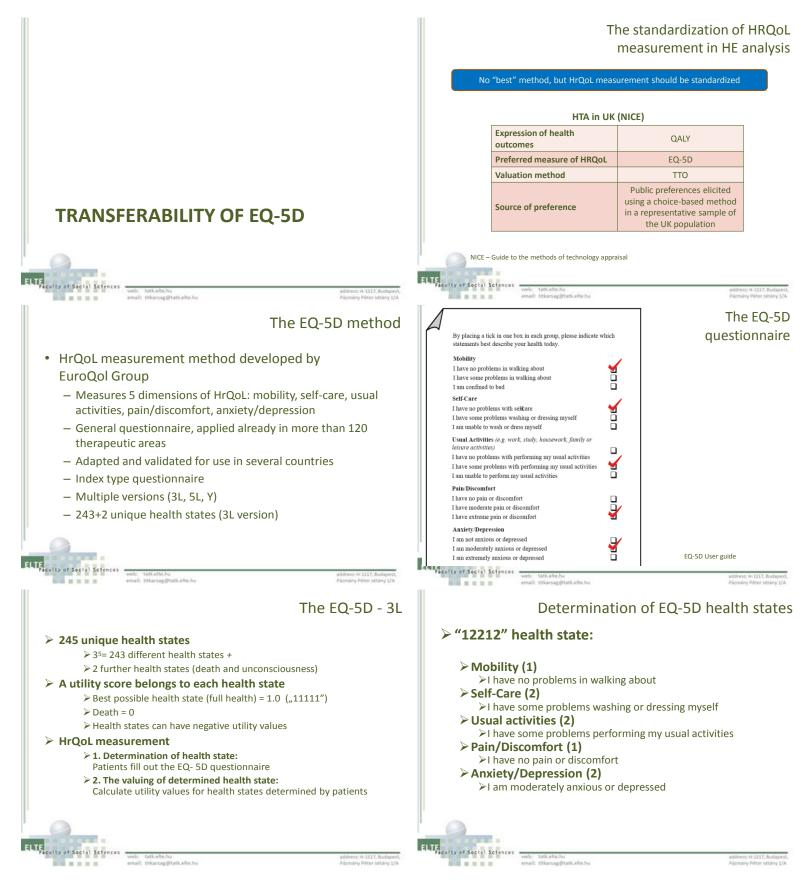
### The consequence of using different HRQoL measurement methods

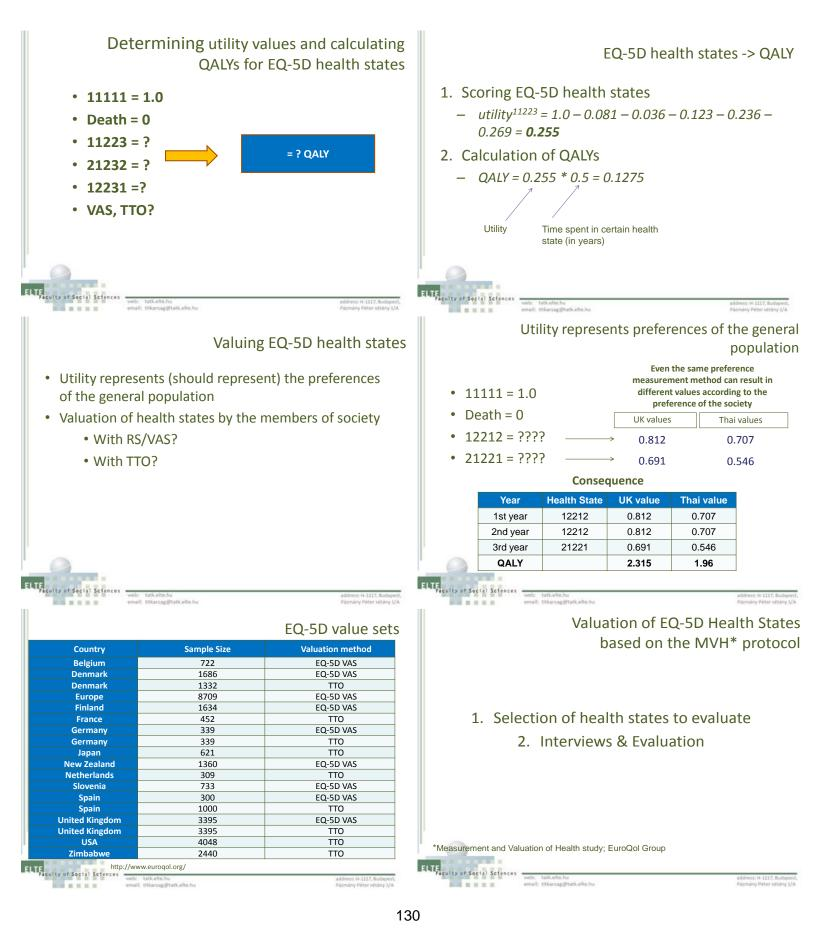
- Different HRQoL measurement techniques  $\rightarrow$  different utilities for the same health states ightarrow different QALY gains for the same health technology ightarrowdifferent ICERs  $\rightarrow$  may affect decision
- Utilities measured with different methods can affect the cost effectiveness of a health technology

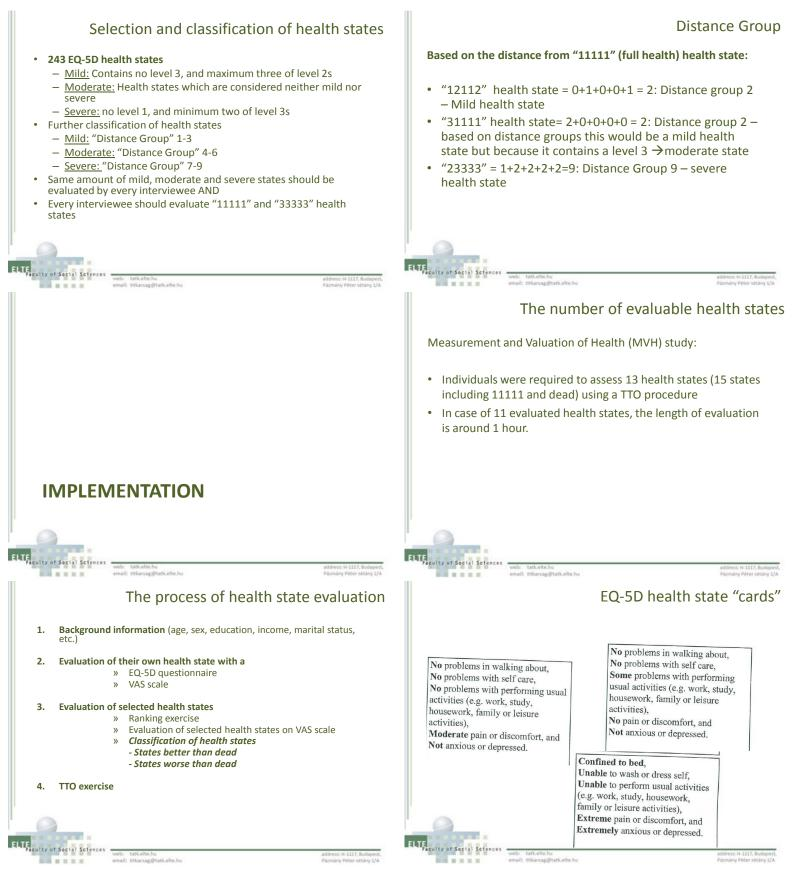
Health State	Utility of health state ("X" method)	Time spent in health state (month)		$\Lambda$ Cost = 2.945 EUR
rieaitii State	ounty of health state ( x method)	"A" medicine	"B" medicine	
Stable disease	0,76	5	4	
Stable disease with AE	0,71	4		ICER1 = 23 943 EUR/QALY
Progressed disease	0,68	3	3	10EN1 - 25 545 EON QAE
Death	0			]
QALY		0,723	0,60	ICER <sub>2</sub> = 32 722 EUR/QALY
QALY		0,123		2 , -
Health State	Utility of health state ("Y" method)	Time spent in health state (month)		In case
Health State	ounty of health state ( + method)	"A" medicine	"B" medicine	
Stable disease	0,61	5	4	threshold = 30000
Stable disease with AE	0,47	4	3	EUR/QALY ICER <sub>1</sub> is
Progressed disease	0,4	3	3	cost effective
Death	0			
QALY		0,51	0,42	ICER <sub>2</sub> not cost
QALY		0,09		effective
Faculty of Secta	Sciences			
COMPANY'S LOOP CREAT	「夏日 web: tatk.elte.hu   夏 email: titkarsag@tatk.elt	in the		address: H-1117, Budapest, Pázmány Péter sétány 1/A

Health outcome measures in Hungarian









TTO exercise – State better than dead	TTO exercise – State worse than dead
<ul> <li>Reference state: "11111"</li> <li>Life A means you live for t years in full health (11111) and then die.</li> <li>Life B means you live for 10 years in the health state to be evaluated and then die.</li> <li>Base case: t = 5</li> <li>TO question: Would you prefer Life A or Life B or are they the same?</li> <li>I a d d d d d d d d d d d d d d d d d d</li></ul>	<ul> <li>4. Life A means you would live for <i>t years</i> in the health state to be evaluated followed by 10-<i>t years</i> in full health (1111).</li> <li>4. Life B is <i>immediate</i> death.</li> <li>4. To question: Would you prefer Life A or Life B or are they the same?</li> <li>5. Base case: t=5 <ul> <li> <ul> <li< td=""></li<></ul></li></ul></li></ul></li></ul></li></ul></li></ul></li></ul></li></ul></li></ul></li></ul></li></ul></li></ul></li></ul></li></ul></li></ul></li></ul></li></ul></li></ul></li></ul></li></ul></li></ul></li></ul></li></ul></li></ul></li></ul></li></ul></li></ul></li></ul></li></ul></li></ul></li></ul></li></ul></li></ul></li></ul></li></ul></li></ul></li></ul></li></ul></li></ul></li></ul></li></ul></li></ul></li></ul></li></ul></li></ul></li></ul></li></ul></li></ul></li></ul></li></ul></li></ul></li></ul></li></ul></li></ul></li></ul></li></ul></li></ul></li></ul></li></ul></li></ul></li></ul></li></ul></li></ul></li></ul></li></ul></li></ul></li></ul></li></ul></li></ul></li></ul></li></ul></li></ul></li></ul></li></ul></li></ul></li></ul></li></ul></li></ul></li></ul></li></ul></li></ul></li></ul></li></ul></li></ul></li></ul></li></ul></li></ul></li></ul></li></ul></li></ul></li></ul></li></ul></li></ul></li></ul></li></ul></li></ul></li></ul></li></ul></li></ul></li></ul></li></ul></li></ul></li></ul></li></ul></li></ul></li></ul></li></ul></li></ul></li></ul></li></ul></li></ul></li></ul></li></ul></li></ul></li></ul></li></ul></li></ul></li></ul></li></ul></li></ul></li></ul></li></ul></li></ul></li></ul></li></ul></li></ul></li></ul></li></ul></li></ul></li></ul></li></ul></li></ul></li></ul></li></ul></li></ul></li></ul></li></ul></li></ul></li></ul></li></ul></li></ul></li></ul></li></ul></li></ul></li></ul></li></ul></li></ul></li></ul></li></ul></li></ul></li></ul></li></ul></li></ul></li></ul></li></ul></li></ul></li></ul></li></ul></li></ul></li></ul></li></ul></li></ul></li></ul></li></ul></li></ul></li></ul></li></ul></li></ul></li></ul></li></ul></li></ul></li></ul></li></ul></li></ul></li></ul></li></ul></li></ul>
Next steps	Opened questions regarding valuation of EQ-5D health states
<ul> <li>Identifying inconsistent evaluations <ul> <li>i.e. interviewee evaluates "21332" health state (dist. group 6) better than "23212" health state (dist. group 5)</li> </ul> </li> <li>Selection of regression method to determine utility values for non-evaluated health states <ul> <li>Dolan (1997),</li> <li>Dolan &amp; Roberts (2002),</li> <li>Shaw (2005)</li> </ul> </li> </ul>	<ul> <li>Should it be a 3L or 5L version?</li> <li>How about the sample size or representativeness? <ul> <li>A TTO exercise is complex and time consuming</li> </ul> </li> <li>How many health states should be evaluated?</li> <li>What is the number of health states an interviewee should evaluate?</li> <li>Should every interviewee evaluate the same health states or different ones?</li> <li>Etc.</li> </ul>
ELTERISTY of Sector Sec	ELTER vity of Social Sciences web: tatk.ehe.hu address H-1117, Budapest, email: thisrsag@tatk.ehe.hu Planniny Pérer situny 1/A
Take home messages	Self-check questions
<ul> <li>Different utility measures may result in different utilities – even when applied on the same patients with the same health status</li> <li>This might have considerable policy implications and affect cost effectiveness and therefore reimbursement decisions</li> <li>Only QALYs derived from the same utility measure and measured in the same countries are comparable</li> <li>NICE considers the EQ-5D 3L instrument with TTO valuation methodology as the gold standard to be applied in cost utility analyses</li> <li>The development of local EQ-5D value sets can contribute to more relevant reimbursement decisions locally</li> </ul>	<ul> <li>Why can transferability of health gain be an issue?</li> <li>What is the policy relevance of different HRQoL measurement methods?</li> <li>What are the principles of transferability of health gain within different countries?</li> <li>How were EQ-5D 3L value sets developed?</li> <li>How were EQ-5D 3L Health States valued based on the MVH protocol?</li> <li>How can EQ-5D 3L health states be classified?</li> <li>How was a TTO interview conducted in the MVH protocol?</li> </ul>
ELEFESculty of Social Sciences web: taskebe.hu email: tikarsa@itaskebe.hu Piemany Piers sitainy 1/A	ELTFAculty if Social Sciences address H-1127, Bodopert, Patmany Péter sittany 1/A

### Suggested reading

• Paul Kind. A revised protocol for the valuation of health states defined by the EQ-5D-3L classification system. Learning the lessons from the MVH study

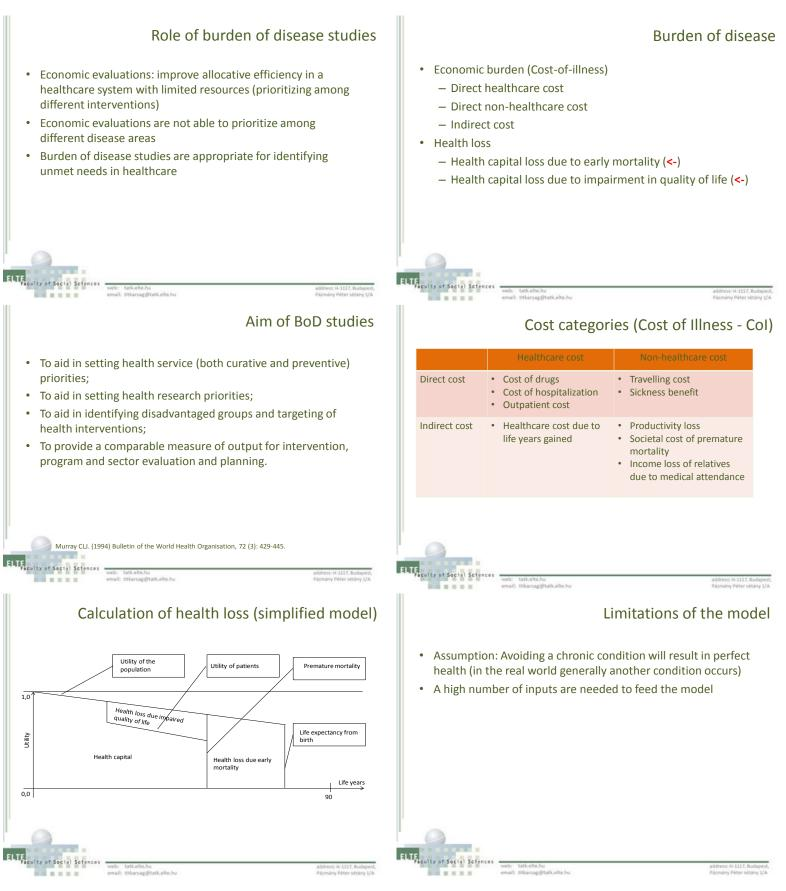


web: tatk.elte.hu email: titkarsag@tatk.elte.hu

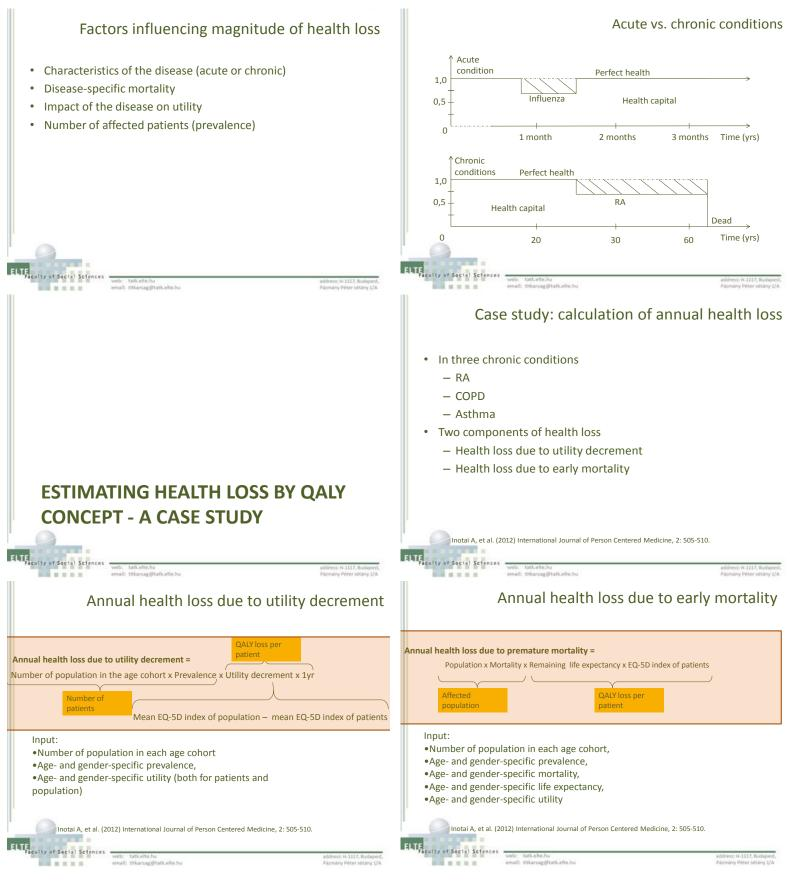
address: H-1117, Budapest, Pázmány Péter sétány 1/A

### 8.4. Burden of disease studies





Patient-Reported Outcomes Principles of Measurement and Applicability in Economic Evaluation





### 8.5. DALY



YLL

address: H-1117, Bodag

0.096

0.220

0.400

0.600

0.810

0.920

vears

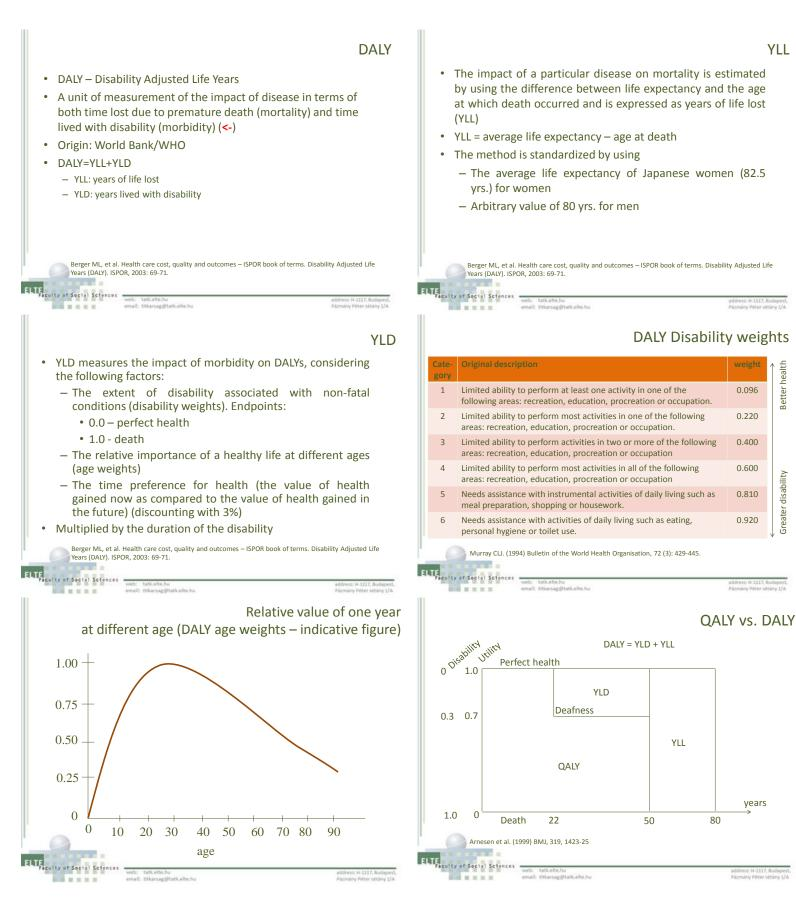
80

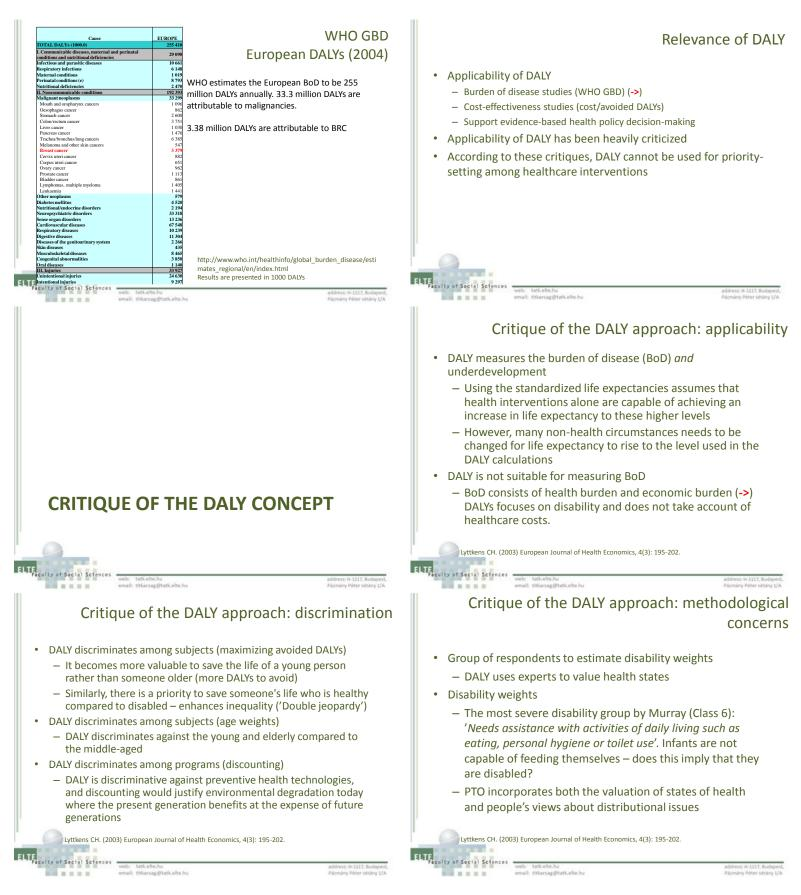
health

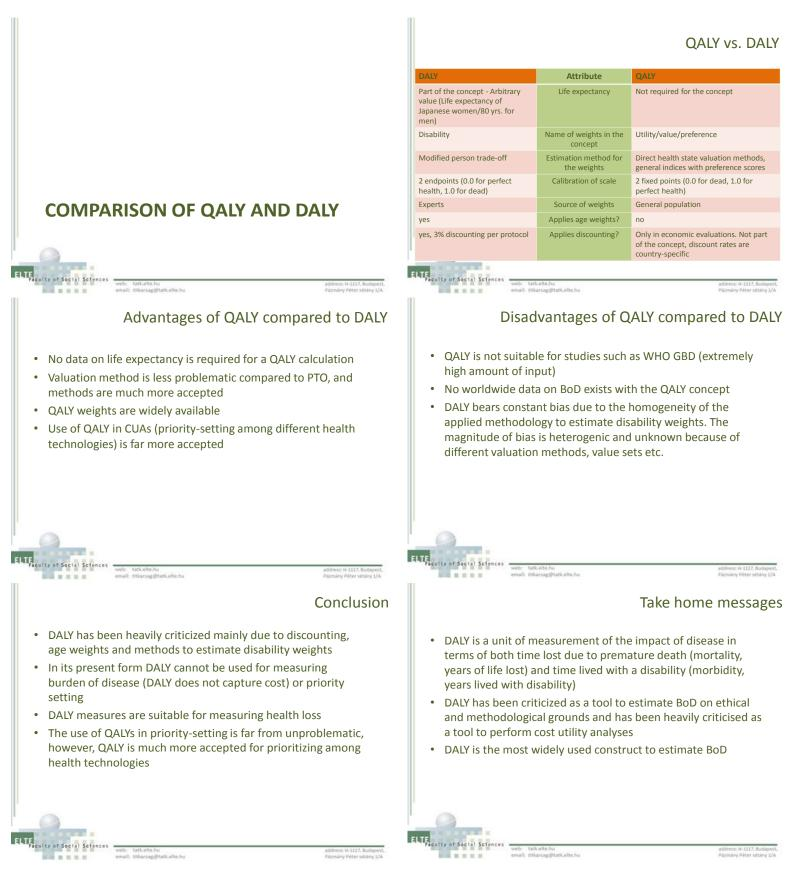
**Better** 

disability

Greater







### Self-check questions

- What are the key characteristics of a DALY construct?
- What are the similarities and differences of QALY and DALY?
- What are the main conceptual, methodological and ethical critiques of DALY?
- What are the advantages and disadvantages of DALY compared to QALY?

FATE Faculty of Social Sciences

### Suggested reading

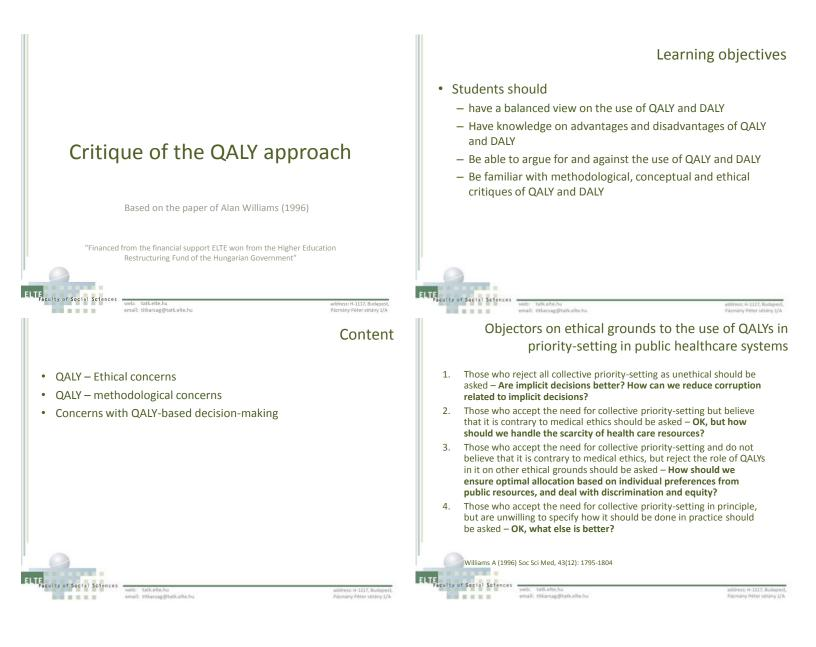
- Murray CLJ. (1994) Quantifying the burden of disease: the technical basis for disability-adjusted life years. Bulletin of the World Health Organisation, 72 (3): 429-445.
- Lyttkens CH. (2003) Time to disable DALYs? On the use of disability-adjusted life-years in health policy. European Journal of Health Economics, 4(3): 195-202.



web: tatkelte.hu tatkelte.hu tatkelte.hu mail: titkarsag@tatkelte

address: H-1117, Budape Pásmány Péter sétány 1/

### 8.6. Critique of the QALY approach





#### They would ask:

- Whose values should be counted? (<-)
- How should we move from individual values to collective values?
- · Shouldn't we be concerned with the distribution of the benefits of healthcare across different people groups, as well as with the total amount of such benefits? (<-)
- Are there any other benefits from healthcare that QALYs do not pick up?

Williams A (1996) Soc Sci Med, 43(12): 1795-1804

The sector of Sector Sefences

#### Those who reject all collective priority-setting as unethical

- There are scarce resources in healthcare even in very high income countries
- Resources devoted to one person will be denied some other person who might have better benefitted from them.
- · Cost represents sacrifices made by other potential patients who did not get treated
- Benefits gained by those to whom treatments are offered should be greater than benefits sacrificed by those who are denied treatment - allocative efficiency
- We should do as much good as possible with our limited resources
- Extending the healthcare budget: Recreates the dilemma of scarce resources at a higher level of spending

Williams A (1996) Soc Sci Med, 43(12): 1795-1804

Those who accept the need for collective prioritysetting but believe that it is contrary to medical ethics

- · They accept the need of priority setting but believe it is contrary to medical ethics
- Extreme opinion: The doctor's duty to do everything possible for the patient no matter what the costs are
- Rare diseases orphan drugs with very high costs and marginal health gains
- If cost represents a sacrifice, ignoring costs mean ignoring sacrifices of those who are denied treatment
- Medical ethics does not require everything possible to be done for one patient no matter what the consequences are effecting any others

Williams A (1996) Soc Sci Med, 43(12): 1795-1804

ELTE sculty of Sectal Sefences .....

culty of Social Sciences

#### Is the QALY approach unacceptable because it uses the wrong people's values?

- ED case study
  - Males assigned a 0.26 utility decrement to ED (in other words: respondents would trade 26% of their life expectancy to avoid ED)
  - Women reported 0.02 utility decrement
- In a democratic society the views of all affected parties should count
- The general public is considered as the most appropriate reference group
- The QALY approach requires us to be explicit about
  - what the values are that are being used,
  - and where they came from

ELTE Sectal Sciences

## Is the QALY approach unacceptable because of the way it moves from individual to group values?

- Collective priority-setting requires a collective view, so some method of aggregation has to be adopted
- Median: It gives less weight to extreme views than would the taking of a simple average
- Many clinicians believe that it is unethical for them to replace the values of each individual patient with some collective set of values
- Only in a purely private market (with no charity and no insurance) have doctors been in a position where they could do whatever the patient demanded. In all other circumstances doctors have been constrained by somebody else's willingness to pay

Williams A (1996) Soc Sci Med, 43(12): 1795-1804

ELTE			ELTE
FLTF aculty of Sectal Sciences	web: tatk.elte.hu email: titkarsagi@tatk.elte.hu	address: H-1117, flodapest, Pásmány Péter sistány 1/A	Faculty

## Is the QALY approach unacceptable because it ignores the interpersonal distribution of health gains?

Preferred	Parameter	Non preferred
Young	Age	Elderly
Child	Age	Neonate
People with young children	Household	Childless
Non-smoker	Lifestyle	Smoker
Non-drinker	Lifestyle	Alcohol dependent
University professor	Profession	Physical worker
Employed	Employment status	Unemployed

ALTE

address: H-1117,

### QALY – METHODOLOGICAL CONCERNS



address: H-1117, flodapest, Pázmány Péter sétány 1/A

## Is the QALY approach unacceptable because it ignores the interpersonal distribution of health gains?

- The simplest and most common use of QALY calculations at present is based on the assumption that a year of healthy life expectancy is to be regarded by everybody as having equal value
- A strong egalitarian case could be made for that assumption, since it implies that it does not matter at all who the beneficiary is

## ELTE Faculty of Social Sciences

# Is the QALY approach unacceptable because it ignores the interpersonal distribution of health gains?

- A 0.2 improvement in utility: from 0.1 to 0.3 or from 0.7 to 0.9
- Some argue that our distributional concerns should not focus primarily on *health gains*, but on the *level of health* itself.
  - The aim would be: to minimize the difference between the health capital of subjects
- They suggest not devoting resources to improving the health of those who have already had a long and healthy life when those resources could be used to improve the health of someone who, otherwise, will have a shorter and/or more unhealthy life
- Discrimination of old and healthy people vs. young and with a poor state of health

FILTE Culty of Sectal Sefences

address: H-1117, Budapest Parenders Distance unitary 1/A

#### Methodological concerns

- Different valuation methods provide different utilities/values even for the same health state
- QALY represents comparable unit of heath outcomes only if the same valuation methods were applied (-> transferability of QALY)
- NICE gold standard: EQ-5D with TTO-based value set

	Needs walking stick when moving about	Needs supervision when walking	Needs two assistants for moving about
SG	0.85	0.64	0.38
TTO	0.78	0.41	0.11
RS	0.65	0.29	0.08

Nord E, et al.: (2009) Value health, 12(Suppl1): S10-5.

TATE Culty of Sectal Sciences

I II II II II web: tatk.ehe.hu I II II II II email: titkarsag@tatk.ehe.hu

Difficulties of health state valuation				
<ul> <li>Test-retest reliability (re-valuation of the same health state)</li> <li>(&lt;-)</li> </ul>				
Feasibility concerns				
– Under a certain age (e.g. 6 years)				
<ul> <li>In some conditions (blindness (RS), deafness (TTO, SG),</li> </ul>				
mental/psychiatric disorders)				
			-	ED
sculty of Social Sciences web: tatk.ehte.hu address H-1117. Bodupest, email: titkarsag@tatk.ehte.hu Påzmäny Péter sitäny 1/A	ELTE	tatk.elte.hu I: titkarsag@tatk.elte.hu		address; H-1117, Bor Pármány Péter sétár
Life saving vs. improving QoL		F	reference	of the indivi
	Chemotherapies			
<ul> <li>Counting QALYs does not differentiate between life-saving and improving quality of life</li> </ul>	Alternative	Life	Utility	QALYs
<ul> <li>However, some argue that saving lives should be the priority</li> </ul>	Alternative	expectancy	Othity	accumulated
! Reimbursement	Palliative care	3 years	0.8	2.4 QALYs
QoL improving Life-saving techniques	Aggressive treatment	10 years	0.6	6.0 QALYs
ED (ICER: 3639 Hip prosthesis Dialysis GBP/QALY)		liative care	pointless if the cost-effective r	ir QoL is less than eimbursed
	ALTE Aculty of Sectal Sciences			
isal ty af Social Sciences web: tatkehe.hu address H 117, flodapent, email: thkarsag@tatk.ehe.hu Päamäny Péter sistary VA	Wether States and the second s	: tatkelte.hu il: titkarsag@tatkelte.hu		address: H-1117, Pázmány Péter s
,Double jeopardy'			Ν	/laximising C
<ul> <li>Patients with paraplegia have a lower number of QALYs to be saved compared to a patient of similar age and gender but in perfect health</li> </ul>	Maximization c     aim of healthca		uld not be the	only ultimate
<ul> <li>Double jeopardy: QALY maximization would give us no choice but to bring an even graver misfortune upon an individual who is a victim of disaster and becomes a paraphlegic</li> </ul>		should be consid	lered (MCDA)	f health gain for
• The first disaster leaves her with poor quality of life while the second rules her out as a candidate for life-saving treatment	– Equity: sildena	afil in ED vs. orphar	i drugs	
<ul> <li>Similarly, saving the lives of younger people with all other factors being equal, are always likely to produce more QALYs than saving older people.</li> </ul>				
Harris (1987), J Med Ethics, 13: 117-123.	0			
aculty of Social Sciences web: tatk.ehe.hu address H-1117.Budapest,	Faculty of Sectal Sciences	:: tatk.elte.hu		address: H-1117.

		N	Harris J vs. Wil	
#	Item	Max. score	Harris Williams	
1	Healthcare priority	20	1. Healthcare priorities should not be 1. Healthcare priorities shou influenced by any other consideration influenced by our capacity b	
2	Severity of disease	15	than keeping people alive; increase life expectation and to people's quality of life;	improv
3	Equity	15	2. Everyone has an equal right to be kept 2. A particular improvement in	n healt
1	Cost-effectiveness and Quality of life	30	alive if that is what they wish, irrespective should be regarded with equal va	/alue, n
5	Budget Impact Level and type of International and Hungarian Professional Evidence	10 10	of how poor their prognosis is, and no matter what sacrifices others have to bear as a consequence;	greate
	Total score	100	<ul> <li>3. When allocating healthcare resources,</li> <li>3. It is the responsibility of ever we must not discriminate between geople, not even according to their differential capacity to benefit from treatment.</li> </ul>	sary t urces g
			Williams A (1987) J Med Ethics, 13: 117-123.	
ulty	of Sectal Sciences web: tatkethe.hu	address: #4111		111111111111111111111111111111111111111
	amail: fikarsag@tatkehs.hu	Pázmány Péte	📰 🖩 🗉 📰 email: Diarsag@tatk.ebs.hu Pāsna	nårsy Péter sé
	Cost generated by the	e QALY co	Con	nclus
1	<ul> <li>Cost of measuring health outcome <ul> <li>Developing, adapting, validating health state v mapping (&lt;-)</li> <li>Valuing health states (&lt;-)</li> <li>Transferability (generating EQ-5D value sets) (</li> </ul> </li> <li>Cost of HTA <ul> <li>Cost of cost vector collection</li> <li>Cost of conducting CUAs</li> <li>Cost of evaluating CUAs</li> </ul> </li> <li>Opportunity cost – Value of information <ul> <li>Value of more accurate information vs. cost ge accurate information</li> </ul> </li> </ul>	<-)	<ul> <li>'A typical stance is to point out all the difficulties involved some particular approach, and then to sit on the fence waiting for the next candidate to come by, and then do t same</li> <li>This would be fine if the implied ideal method were avait to us, or if we could suspend all healthcare decision-mak until it were. But there is no perfect system being offered we cannot wait</li> <li>If the same criteria as are used to criticise the QALY appr were used in an even-handed way to criticise current praor any feasible alternative to it, how would these alternative and the state out? It is irresponsible to do less.'</li> </ul>	the ilable king d, and roach actice
E			Williams A (1996) Soc Sci Med, 43(12): 1795-1804	
ulty	st Sectal Sciences web- tatkehe.hu	address: P	ELTE culty of Social Sciences	
	W W W W W W V Saturner, nu W W W W W W W W W W W W W W W W W W W	Pátmány I		nest: H-1117, B nárry Péter sé
	Take h	ome mes	Self-check qu	esti
	The use of QALY has been far from unproblem QALY has been criticized on ethical, methodolo conceptual grounds The use of QALY also generates costs, which sh compared with the opportunity cost of inappro- decisions made without using the QALY appro- Until the advent of the perfect methodology is QALY, day- to-day decisions still have to be ma healthcare	ogical and nould be opriate ach 5 here to repl	<ul> <li>What are the key conceptual, methodological and ethica critiques of using QALY and DALY to inform decision-mak healthcare?</li> <li>What are the advantages and disadvantages of QALY and DALY?</li> </ul>	kers in

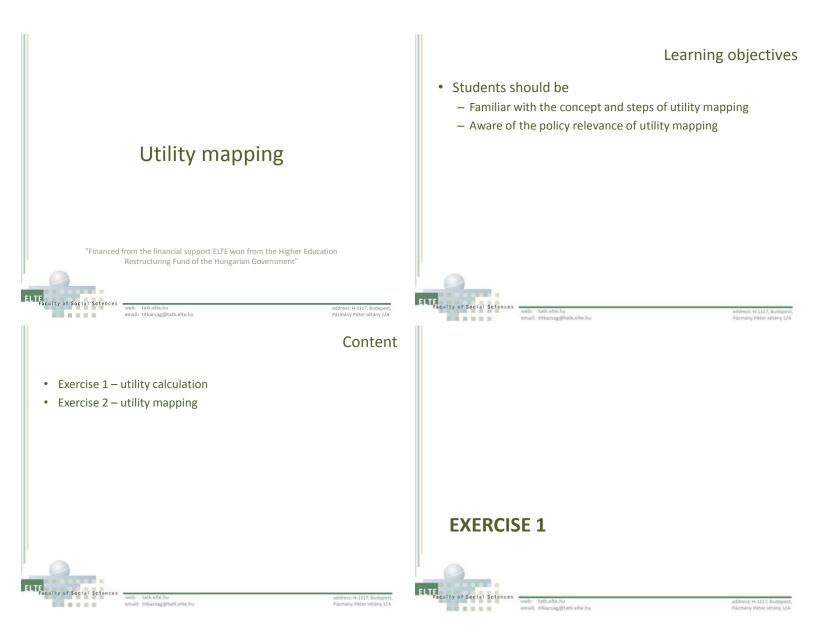
#### Suggested reading

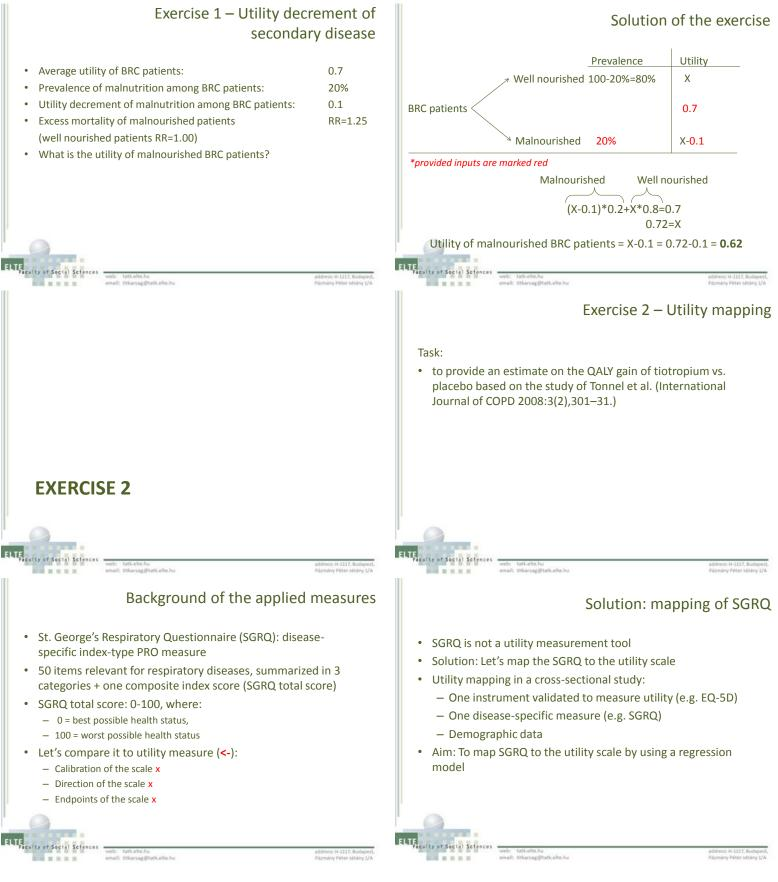
- Lyttkens CH. (2003) Time to disable DALYs? On the use of disabilityadjusted life-years in health policy. European Journal of Health Economics, 4(3): 195-202.
- Wiliams, A. (1996) QALYS and ethics: a health economist's perspective. Soc sci med, 43(12): 1795-1804.
- Harris J. (1987) QALYfying the value of life. J Med Ethics, 13: 117-123

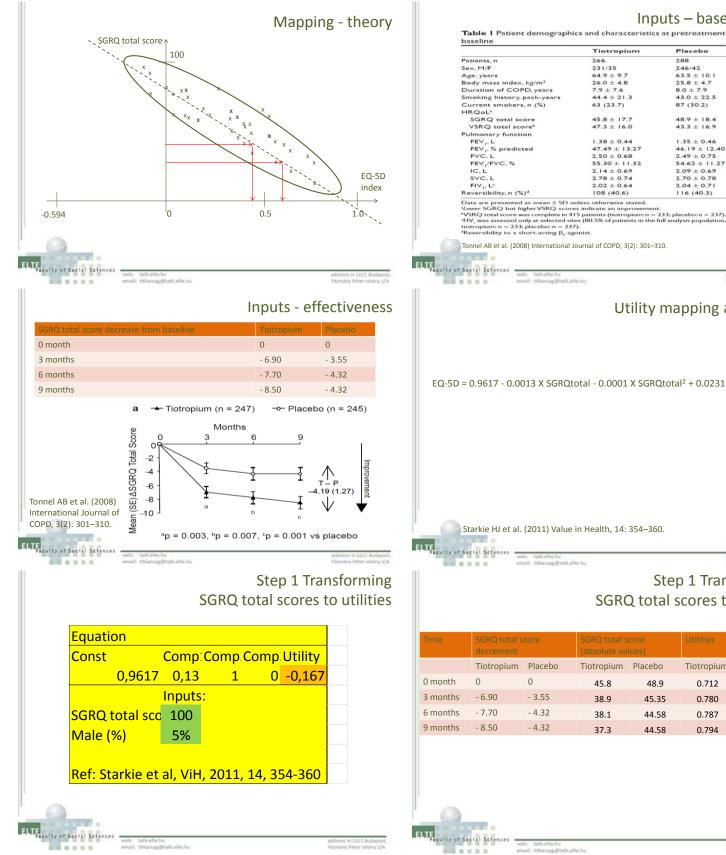
ELTF sculty of Social Sciences


address: H-1117, Bo Pázmány Péter sétá

### 8.7. Mapping









Tiotropium

266 231/35


Inputs – baseline data

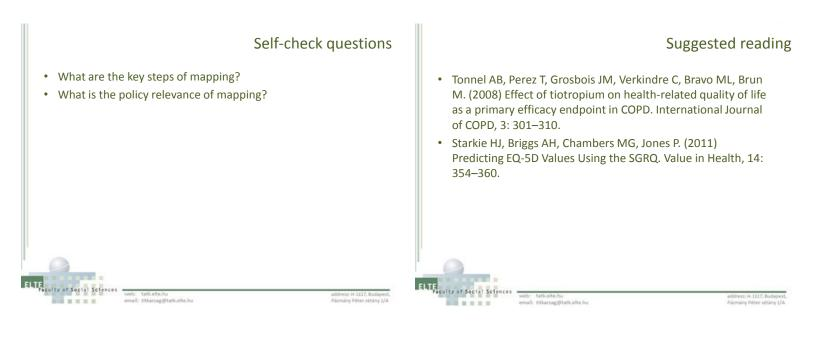
Placebo

288 246/42


	decrement		(absolute va		Utilities	
	Tiotropium	Placebo	Tiotropium	Placebo	Tiotropium	Placebo
0 month	0	0	45.8	48.9	0.712	0.679
3 months	- 6.90	- 3.55	38.9	45.35	0.780	0.717
6 months	- 7.70	- 4.32	38.1	44.58	0.787	0.725
9 months	- 8.50	- 4.32	37.3	44.58	0.794	0.725

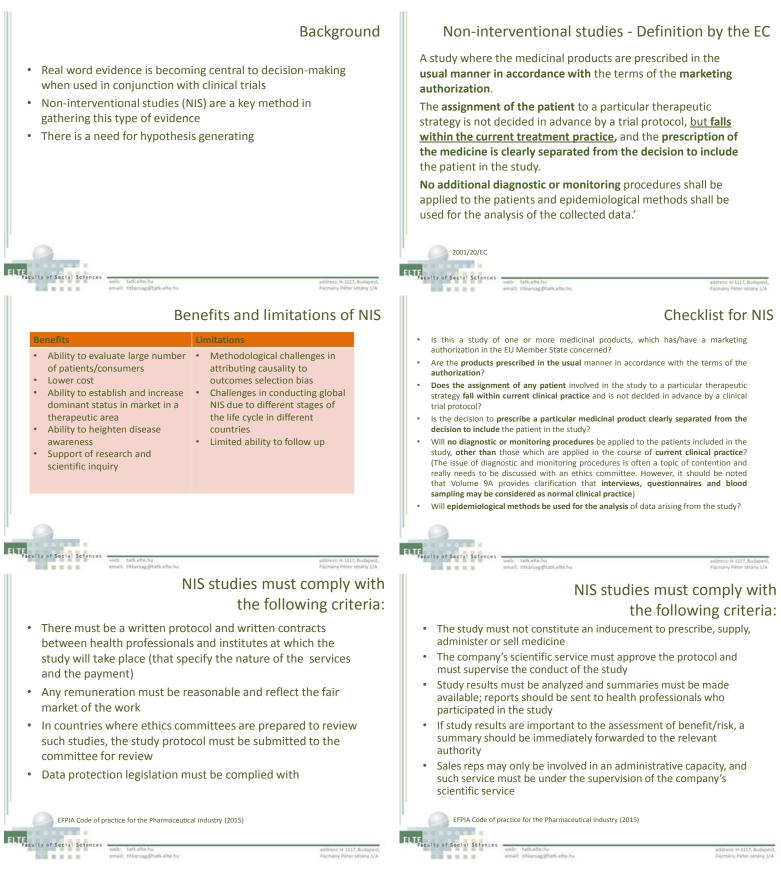
and all a line



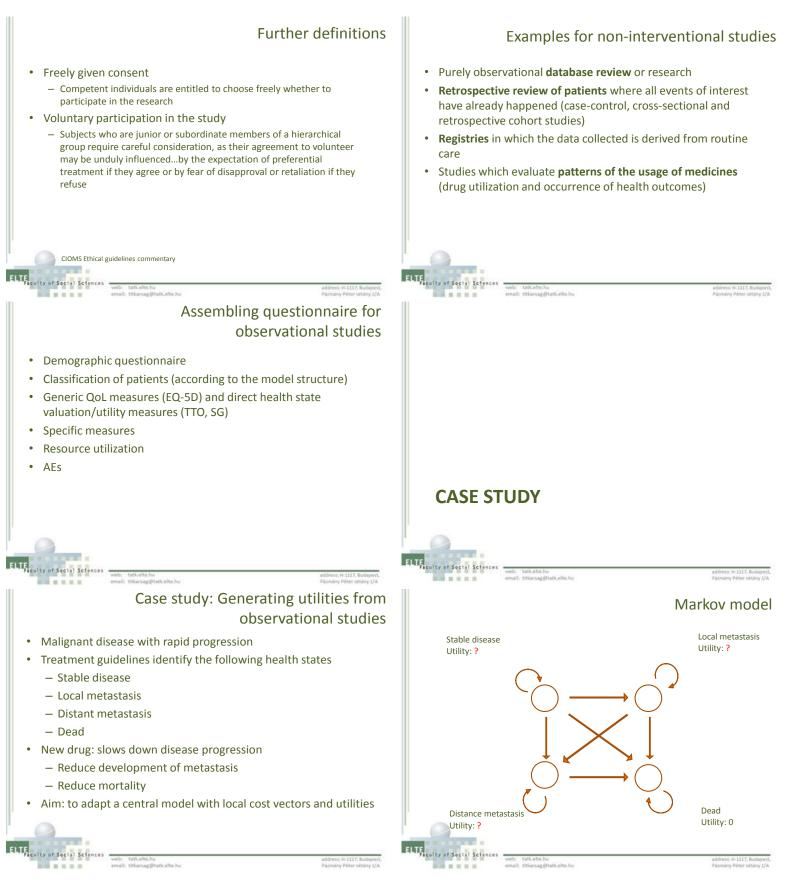


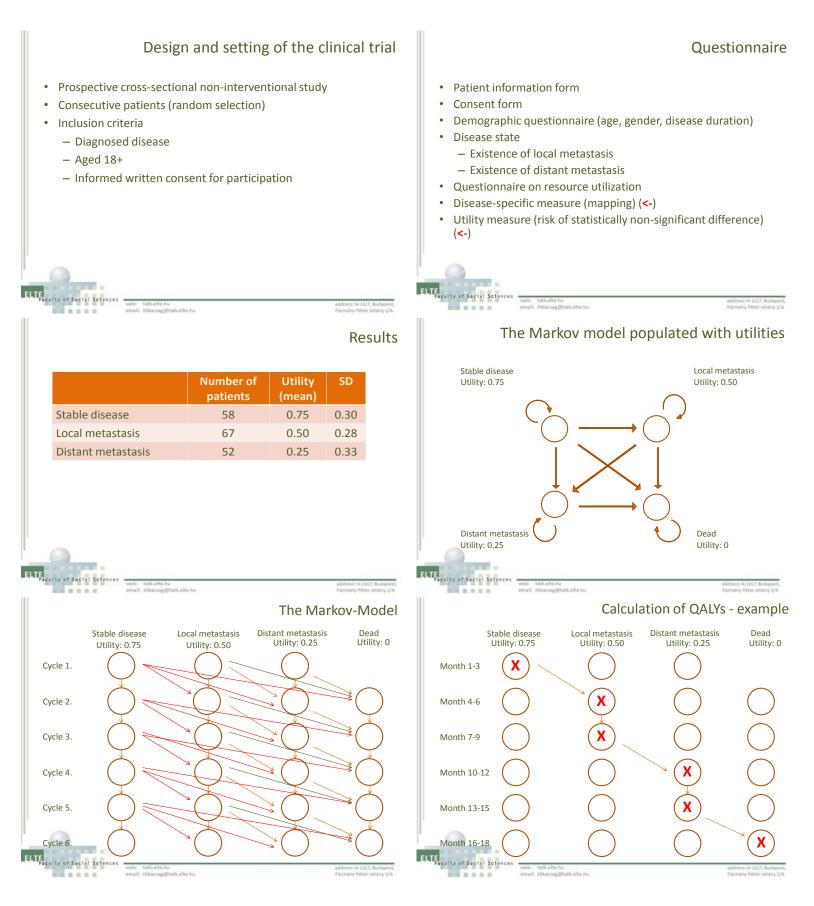
### 8.8. PROs in non-interventional clinical trials

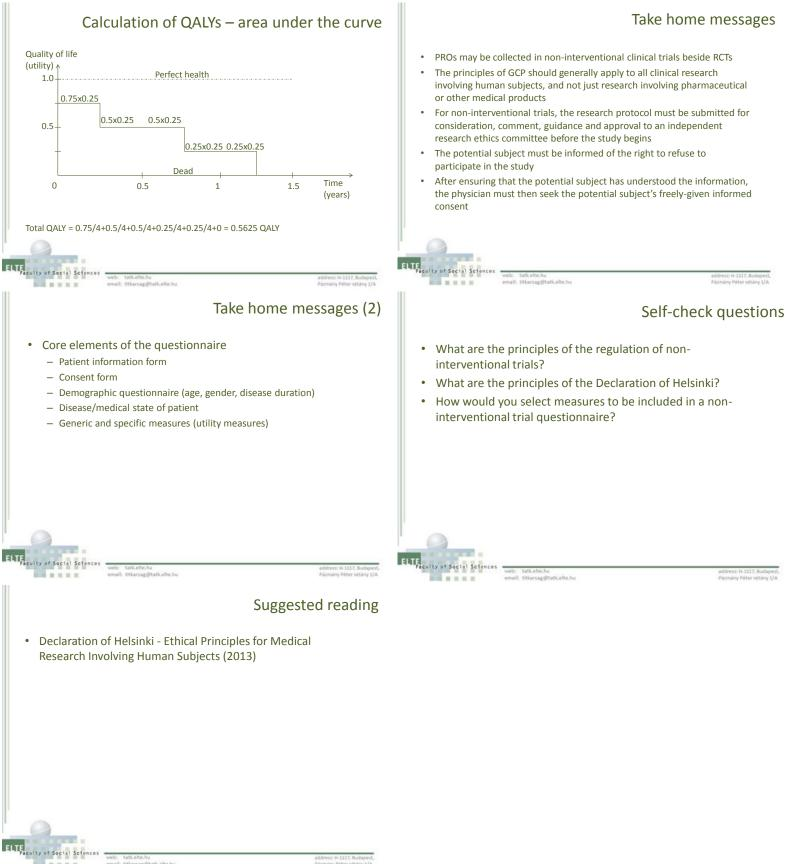






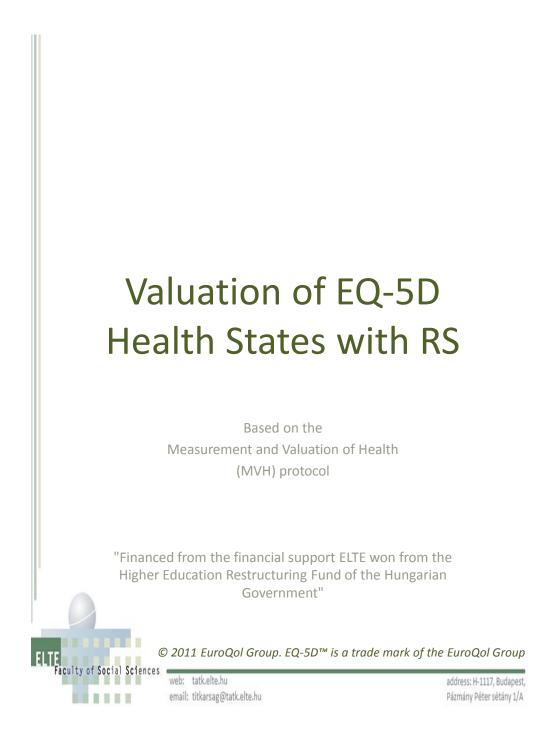






### 9. Appendix

### 9.1. Valuation of EQ-5D 3L health states





#### **COMPARING STATES OF HEALTH**

Different people have different states of health. Some people's health is better than others.

We are interested in comparing different states of health and measuring how good or bad they are.

We would like to start by asking you about your own health.

Then we will ask you to think about some different states of health and tell us how good or bad you think they are.

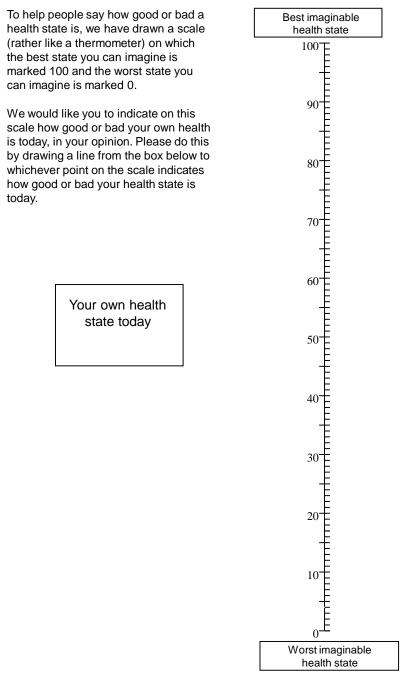
There are no right or wrong answers. We just want to know what you think.

© 2011 EuroQol Group. EQ-5D<sup>™</sup> is a trade mark of the EuroQol Group

First, we would like you to tell us about the state of your own health today. Which of the following statements best describe the state of your health today?

Please tick ONE box for each group of statements	X
<ul> <li>Mobility</li> <li>I have no problems in walking about</li> <li>I have some problems in walking about</li> <li>I am confined to bed</li> </ul>	
<ul> <li>Self-care</li> <li>I have no problems with self-care</li> <li>I have some problems washing or dressing myself</li> <li>I am unable to wash or dress myself</li> </ul>	
<ul> <li>Usual activities (e.g. work, study, housework, family or leisure activities)</li> <li>I have no problems performing my usual activities</li> <li>I have some problems performing my usual activities</li> <li>I am unable to perform my usual activities</li> </ul>	
<ul> <li>Pain/Discomfort</li> <li>I have no pain or discomfort</li> <li>I have moderate pain or discomfort</li> <li>I have extreme pain or discomfort</li> </ul>	
<ul> <li>Anxiety/Depression</li> <li>I am not anxious or depressed</li> <li>I am moderately anxious or depressed</li> <li>I am extremely anxious or depressed</li> </ul>	


© 2011 EuroQol Group. EQ-5D<sup>TM</sup> is a trade mark of the EuroQol Group



© 2011 EuroQol Group. EQ-5D<sup>TM</sup> is a trade mark of the EuroQol Group

- We would now like you to think about some states of health you might not have experienced yourself.
- The following pages contain descriptions of different states of health. Each one is grouped in a box, labelled with a code letter.
- For each box, imagine that you have to live in that state of health for **one year**.
- How good or bad do you think each state of health is compared to the others?
- Please give each state of health a score between 0 and 100, where 0 = the worst health state you can imagine and 100 = the best state of health you can imagine.
- Write the **score** in the bottom right hand corner of each box.

© 2011 EuroQol Group. EQ-5D<sup>TM</sup> is a trade mark of the EuroQol Group




© 2011 EuroQol Group. EQ-5D<sup>TM</sup> is a trade mark of the EuroQol Group

 In your opinion, would living in any of the eight health states on the facing page for one year be worse than being dead?

Yes	No	


• Please write the code letter of those health states in the space below. The code letter is in the bottom left-hand corner of each box



• On a scale from 0 to 100, what **score** would you give to the state of being **dead**? (where 0 = the worst health state you can imagine and 100 = the best health state you can imagine).

Score =	
---------	--

© 2011 EuroQol Group. EQ-5D<sup>TM</sup> is a trade mark of the EuroQol Group




© 2011 EuroQol Group. EQ-5D<sup>™</sup> is a trade mark of the EuroQol Group

• In your opinion, would living in any of the eight health states on the facing page for one year be **worse** than being **dead**?

Yes	] No 🗌	
-----	--------	--

• Please write the code letter of those health states in the space below. The code letter is in the bottom left-hand corner of each box



 On a scale from 0 to 100, what score would you give to the state of being dead? (where 0 = the worst health state you can imagine and 100 = the best health state you can imagine).

Score =	

© 2011 EuroQol Group. EQ-5D<sup>™</sup> is a trade mark of the EuroQol Group

### List of abbreviations

AE	adverse event
BoD	burden of disease
BP	blood pressure
BRC	breast cancer
ClinRO	clinician reported outcome
CBA	cost-benefit analysis
CEA	cost-effectiveness analysis
CMA	cost-minimization analysis
COA	clinical outcome assessment
COPD	chronic obstructive pulmonary disease
CUA	cost utility analysis
CV	cardiovascular
DALY	disability adjusted life years
DES	discrete event simulation
EMA	European Medicines Agency
EQ-5D 3L/5L/Y	EuroQoL 5 dimensions 3 levels/5 levels/youth
EU	European Union
FDA	Food and Drug Administration
GCP	good clinical practice
GP	general practitioner
HRQoL	health-related quality of life
HTA	health technology assessment
HUI	Health Utility Index
ICER	incremental cost-effectiveness ratio
ISPOR	International Society for Pharmacoeconomics and Outcomes
	Research
ISOQOL	International Society for Quality of Life Research
LY	life year
MCDA	multiple-criteria decision analysis
MMAS-4/8	Morisky Medication Adherence Scale 4-item/8-item
MPR	medication possession ratio
NICE	National Institute for Health and Care Excellence
NM	Neumann Morgenstern
No	number
PDC	proportion of days covered
PRO	patient reported outcome
QALY	quality adjusted life year
QoL	quality of life

RA	rheumatoid arthritis
RCT	randomized controlled trial
RR	relative risk
SD	standard deviation
SGRQ	St. George's Respiratory Questionnaire
SF-6D/36	Short Form 6D/36
SG	standard gamble
PROMIS	Patient Reported Outcomes Measurement Information System
PTO	person trade-off
RS	rating scale
TTO	time trade-off
UK	United Kingdom
US	United States
VAS	visual analogue scale
WHO	World Health Organization
WMA	World Medical Association
YLD	years lived with disability
YLL	years of life loss



Tamás Ágh PhD graduated from the Semmelweis Medical University (MD, 2006), the Corvinus University of Budapest (MSc in Economics, 2010) and the Semmelweis University School of PhD Studies (PhD in Pharmacoeconomics, 2013). Dr. Ágh is a principal researcher at Syreon Research Institute. With more than 8 years of experience in health economics research, he developed expertise in the fields of patient reported outcomes, health technology assessment, pharmaceutical policy and systematic literature reviews. Dr. Agh practices as a general practitioner since 2009. He is a part time university lecturer (2011-) and module leader (2015-) at Eötvös Loránd University (MSc in Health Policy, Finance and Analysis) in the field of Patient Reported Outcomes. Dr. Ágh is member of the leadership group of the ISPOR Multiple Medication Adherence Measurement Working Group (2015-). He is author and co-author of 1 e-book, 2 book chapters and 16 peer-reviewed scientific publications in the area of health economics.



András Inotai PhD is a graduate of Semmelweis Medical University in Budapest (PharmD, 2007), the Eötvös Loránd Science University in Budapest (Diploma in pharmaceutical policy and pharmacoeconomics, 2008) and the Semmelweis University School of PhD Studies in Budapest (PhD in Pharmacoeconomics, 2011). Dr. Inotai is the Head of Pharmaceutical Policy Department at Syreon Research Institute. He has 8 years of research experience in pharmaceutical policy, pharmacoeconomics, health technology assessment, patient reported outcomes, drug utilization and burden of disease studies. He is a part time university lecturer and module leader at Eötvös Loránd University (MSc in Health Policy, Finance and Analysis) in the field of Patient Reported Outcomes since 2011. Dr. Inotai was the president of ISPOR Hungary Chapter between 2014-15. He is a co-editor of the ISPOR CEE Network Newsletter. He is editor of 3 books, author and co-author of 1 e-book, 3 book chapters and 29 peer-reviewed scientific publications in the area of health economics.